# State of the Practice of Computer Security Incident Response Teams (CSIRTs)

Georgia Killcrece Klaus-Peter Kossakowski Robin Ruefle Mark Zajicek

October 2003

TECHNICAL REPORT CMU/SEI-2003-TR-001 ESC-TR-2003-001



Pittsburgh, PA 15213-3890

## State of the Practice of Computer Security Incident Response Teams (CSIRTs)

CMU/SEI-2003-TR-001 ESC-TR-2003-001

Georgia Killcrece Klaus-Peter Kossakowski Robin Ruefle Mark Zajicek

October 2003

**Networked Systems Survivability Program** 

Unlimited distribution subject to the copyright.

This report was prepared for the

SEI Joint Program Office HQ ESC/DIB 5 Eglin Street Hanscom AFB, MA 01731-2116

The ideas and findings in this report should not be construed as an official DoD position. It is published in the interest of scientific and technical information exchange.

FOR THE COMMANDER

Christos Scondras Chief of Programs, XPK

This work is sponsored by the U.S. Department of Defense. The Software Engineering Institute is a federally funded research and development center sponsored by the U.S. Department of Defense.

Copyright 2003 Carnegie Mellon University.

NO WARRANTY

THIS CARNEGIE MELLON UNIVERSITY AND SOFTWARE ENGINEERING INSTITUTE MATERIAL IS FURNISHED ON AN "AS-IS" BASIS. CARNEGIE MELLON UNIVERSITY MAKES NO WARRANTIES OF ANY KIND, EITHER EXPRESSED OR IMPLIED, AS TO ANY MATTER INCLUDING, BUT NOT LIMITED TO, WARRANTY OF FITNESS FOR PURPOSE OR MERCHANTABILITY, EXCLUSIVITY, OR RESULTS OBTAINED FROM USE OF THE MATERIAL. CARNEGIE MELLON UNIVERSITY DOES NOT MAKE ANY WARRANTY OF ANY KIND WITH RESPECT TO FREEDOM FROM PATENT, TRADEMARK, OR COPYRIGHT INFRINGEMENT.

Use of any trademarks in this report is not intended in any way to infringe on the rights of the trademark holder.

Internal use. Permission to reproduce this document and to prepare derivative works from this document for internal use is granted, provided the copyright and "No Warranty" statements are included with all reproductions and derivative works.

External use. Requests for permission to reproduce this document or prepare derivative works of this document for external and commercial use should be addressed to the SEI Licensing Agent.

This work was created in the performance of Federal Government Contract Number F19628-00-C-0003 with Carnegie Mellon University for the operation of the Software Engineering Institute, a federally funded research and development center. The Government of the United States has a royalty-free government-purpose license to use, duplicate, or disclose the work, in whole or in part and in any manner, and to have or permit others to do so, for government purposes pursuant to the copyright license under the clause at 252.227-7013.

For information about purchasing paper copies of SEI reports, please visit the publications portion of our Web site (http://www.sei.cmu.edu/publications/pubweb.html).

#### **Table of Contents**

Who	o is t	he CER	RT CSIRT Development Team and What Do They Do?	ix
Pref	ace.			xi
Ack	nowl	ledgem	ents	xiii
Abs	tract			xv
1	Intr		on	
	1.1	Purpo	se of the Document	3
	1.2	Scope	e of the Document	3
	1.3	Intend	led Audience	4
	1.4	Use of	f this Document	5
	1.5	Docun	nent Structure	6
	1.6	About	the Survey	6
	1.7	About	the Literature Search	8
2	Con	nputer	Security Incident Response Teams	11
	2.1	-	is a CSIRT?	
	2.2	Types	of CSIRTs	14
	2.3	Histor	y and Development of CSIRT Capabilities	17
		2.3.1	The Early Beginnings	17
		2.3.2	The Creation of FIRST	
		2.3.3	Europe Becomes Involved	21
		2.3.4	Initiatives in the Asia Pacific Region	27
		2.3.5	Initiatives in Latin America	
		2.3.6	Developments in Canada	
		2.3.7	Developments in the United States	
		2.3.8	Other Initiatives in CSIRT Development and Evolution  Today's Activities	
			•	
3			ate of the Practice of CSIRTs	
	3.1		er and Type of CSIRTs Today	
		3.1.1	The Growth of FIRST Teams	
		3.1.2	Growth in European CSIRTs	39

	3.1.3	Total Registered CSIRTs	40
	3.1.4	CSIRT Growth by General Category	42
	3.1.5	Other Trends	46
	3.1.6	The Spread of CSIRTs	47
3.2	CSIRT	Organizational Structure	49
	3.2.1	Constituency	49
	3.2.2	Mission	51
	3.2.3	Organizational Placement of the CSIRT	51
	3.2.4	CSIRT Authority	53
3.3	Fundin	g and Costs	54
	3.3.1	Funding Strategies	55
	3.3.2	Budgets	56
	3.3.3	Staff Costs	57
	3.3.4	The Cost of an Incident	58
	3.3.5	Making a Case to Management	62
3.4	Service	es	65
3.5	Staffing	g	71
	3.5.1	Staff Size	71
	3.5.2	Staff Positions	72
	3.5.3	Staff Skills	76
	3.5.4	Staff Burnout	78
3.6	Trainin	g and Certification	79
3.7	Proces	ses	81
	3.7.1	Defining Computer Security Incidents and Other Incident	
		Response Terminology	
	3.7.2	Having a Plan	
	3.7.3	Incident Handling Process or Methodology	
	3.7.4	Receiving Incident Data	
	3.7.5	Recording and Tracking CSIRT Data	
	3.7.6	Categorizing and Prioritizing Incident Reports	
	3.7.7	Incident Response Processes	
	3.7.8	Computer Forensics Activities	
	3.7.9	Answering the CSIRT Hotline	
	3.7.10	Hours of Operation	102
		Types of Incidents	
		Number of Incidents	
		Secure Communications Mechanisms Used	
		Coordination and Information Sharing	
		Documenting Policies and Procedures	
3.8	Chang	es in Intruder Attacks and Tools	
	3.8.1	Impact on Incident Response	112
3.9	Legal I	ssues and Cyber Crime Laws	114
	3.9.1	International Cyber Crime Laws	115

	3.9	9.2 United States Cyber Crime Laws	118
	3.10 Cu	rrent Projects	118
		0.1 Coordination and Collaboration	
	3.1	0.2 Standards for Sharing or Collecting Information	122
	3.1	0.3 Incident Data Collection	124
		0.4 Tools	
		0.5 Research	
	3.11 Cu	rrent Problems	128
	3.12 Re	sources	130
		2.1 Case Study Examples	
	3.1	2.2 Sample Templates, Checklists, Process Guides, Flowcharts	130
4	Summa	ry	133
5	Future \	Work	137
6	Closing	Remarks	139
Арр	endix A	CSIRT Organizational Survey	141
Арр	endix B:	Comparison of Incident Response Steps and Processes	151
Арр	endix C:	Training Sources for CSIRTs	157
Арр	endix D:	Cyber Crime Law Resources	165
Арр	endix E:	Sample Incident Reporting Forms and Flowcharts	179
Bibl	iography	y	247
Inde	×		259

iii

#### **List of Figures**

Figure 1:	Multi-Layered Infrastructure Defense	1
Figure 2:	Demographics of CSIRT Survey Participants	7
Figure 3:	Timeline of Internet Worm Attack and Creation of CERT/CC	19
Figure 4:	Growth of FIRST Teams since 1990	39
Figure 5:	Growth in Registered Teams by Geographic Distribution	41
Figure 6:	Growth by Year of Total Number of Registered CSIRTs	42
Figure 7:	Sector Distribution of Registered CSIRTs by Geographic Area	43
Figure 8:	Differentiation of Trends in North America and Europe	45
Figure 9:	Organizational Sector Representation for 2000–2002 CERT/CC CSIRT Classes	46
Figure 10:	Example of Team Sponsorship and Propagation of CSIRTs	48
Figure 11:	Constituencies of Survey Participants	50
Figure 12:	Budget Ranges for CSIRT Organizational Survey Participants	57
Figure 13:	The Incident Life Cycle	87
Figure 14:	Attack Sophistication Versus Required Intruder Knowledge	110

#### **List of Tables**

Table 1:	CSIRT Acronyms and Names	.13
Table 2:	CSIRT Organizational Models	15
Table 3:	List of Founding FIRST Members	21
Table 4:	Total Registered European CSIRTs	.40
Table 5:	Geographical Distribution of Registered CSIRTs	.41
Table 6:	North American and European CSIRTs by Subcategory	44
Table 7:	CSIRT Funding Strategies	.55
Table 8:	Example of Calculating Incident Costs	60
Table 9:	CSIRT Services by Category	66
Table 10:	Features of a CSIRT Tracking System	91
Table 11:	Incident Reporting Forms	92
Table 12:	Methods of Categorizing and Prioritizing Incident Reports and Activity	95
Table 13:	Severity Levels of the National Hurricane Preparedness Center	97
Table 14:	Challenges Faced by CSIRTs1	29

viii CMU/SEI-2003-TR-001

### Who is the CERT CSIRT Development Team and What Do They Do?

The CERT CSIRT Development Team helps organizations build their own computer security incident response teams (CSIRTs) and also helps existing teams enhance their effectiveness. The team is an outgrowth of the work and products developed in the CERT Coordination Center (CERT/CC). Our focus is to assist new and existing teams in understanding best practices and recommendations for performing incident handling and related CSIRT services. The guidance provided is based on the history and experiences of the CERT/CC, along with knowledge gained from our extensive collaborations with other teams.

#### To help organizations, we

- develop and teach courses related to CSIRTs
- work with teams to
  - develop strategies to plan and implement CSIRTs
  - develop best practices for operating CSIRTs
  - adopt CSIRT policies and standard operating procedures
- collaborate with teams to develop documents, templates, and checklists to assist in the incident handling process
- license courses to organizations and train their trainers to deliver the materials

For more information, please contact csirt-info@cert.org.

#### **Preface**

Since the Internet Worm incident in 1988 triggered the creation of the CERT Coordination Center (CERT/CC), we have seen continued growth in the establishment of CSIRTs. Although these types of organizations may have different names, they all have an equivalent goal: to be a focal point for preventing, receiving, and responding to computer security incidents.

As we have worked with organizations to help them create or expand their incident response capability, we have found that there are certain questions that we are repeatedly asked, including

- How many staff members do I need?
- How much will it cost?
- What services should I provide?
- Where should the CSIRT be located in our organizational structure?
- What are other organizations similar to mine doing?

Our answer to these questions is an honest but usually unsatisfactory "it depends…" It depends on the sector in which the CSIRT is located, it depends on the constituency that is being served and supported, it depends on the CSIRT's mission and scope, it depends on the expertise of the CSIRT staff, it depends on the available funding, and it depends on the measures and approaches already taken for risk and security management in the organization.

Much of the information available today relating to CSIRT structures and costs is anecdotal in nature. Few people that we know of have taken a systematic look at the structure and services of CSIRTs. We wanted to begin to gather empirical data to help us determine if there truly were any standard answers to the above questions. We knew that the answers were still going to include an "it depends…" but we also felt that by collecting this information for existing CSIRTs, we might begin to see some trends we did not expect. We were also interested in seeing if there were common answers to these questions based on the type of CSIRT an organization implemented. As a final goal, we wanted to validate what we thought were the answers to the questions being asked by comparing our findings with existing theories and assumptions. In all, the work we've done on this project will help us better understand the state of existing CSIRT practices and allow us to provide better guidance for new teams and for existing teams seeking to improve their operations.

This document provides a view of the current state of the CSIRT practice as we see it. We recognize that as teams form, mature, and expand their services and capabilities, and as the Internet and intruder threats evolve that CSIRTs practices will also evolve. However, we believe this document is a useful representation of information available at this time. We hope that this will provide guidance to those of you who are establishing CSIRTs or looking to benchmark your existing CSIRT. Certainly it will be available as a basis for any further discussion or research on these topics.

This document will also provide a general reference for teams, with links and information on CSIRT processes, articles and white papers, training materials, and legal issues. *Please note that all information mentioned here is for information purposes only. Inclusion in this report does not constitute an endorsement by the CERT/CC*.

The material in this report is based on the information we have collected through our own experiences, discussions with and observations of other CSIRTs, research and review of existing publications and literature related to CSIRTs and incident response, and the results of a pilot survey of some existing teams. We want to continue to learn, so if you have comments on this document, or if you want to share your opinions or suggest additions to this document, please contact us. We regularly attend FIRST conferences and teach CSIRT courses, and can be contacted in person or reached as a group by sending email to csirt-info@cert.org.

xii CMU/SEI-2003-TR-001

#### **Acknowledgements**

We would like to express our deep appreciation to our colleagues in the incident handling community who either reviewed this document or provided information for inclusion in this document.

- Andreas Bunten, DFN-CERT
- Andrew Cormack, UKERNA
- John Green, JANET-CERT
- Cristine Hoepers, NBSO/Brazilian CERT
- Yurie Ito, JPCERT Coordination Center
- Juan Carlos Guel Lopéz, UNAM-CERT
- Rob McMillan, Commonwealth Bank of Australia
- Liliana Velásquez Solha, CAIS/RNP, Brazilian Research Network
- Moira West-Brown, former team lead for the CERT/CC incident handling team and the CERT CSIRT Development Team

They gave us insight, recommendations and suggestions; provided information and resources we would not otherwise have had access to; and generally helped to make this a better document. Thank you all very, very much.

We want to thank every organization that completed our pilot survey. Without the representatives from these CSIRTs taking time to complete the survey, we would not have had the initial data presented here. For reasons of confidentiality, we cannot list their names here, but they know who they are and again, we thank you most deeply.

We would like to acknowledge and thank the following people for their contributions, support, and assistance in the production of this document.

- Barbara Laswell who never wavered in providing her support, encouragement, and guidance as we set about our research and analysis, and who provided us the time and resources to undertake this work.
- Moira West-Brown, Don Stikvoort, and Klaus-Peter Kossakowski for initially writing the
  first edition of the *Handbook for CSIRTs* [West-Brown 03], stimulating our thoughts and inspiring us to take the next steps in our CSIRT development work.

CMU/SEI-2003-TR-001 xiii

- Katherine Fithen for her continued support of our CSIRT development activities and for being an excellent resource, advisor, and friend.
- Pamela Curtis for her dedication and perseverance in guiding us through the technical report process, editing our multitude of changes, and helping give the document one voice.
- Stephanie Rogers for researching legal issues as they apply to incident response and providing us with links to relevant legal resources.
- Sheila Rosenthal and Terry Ireland our library staff, for their incredible researching skills, assistance, and support.
- David Biber our graphics artist, who helped us with the graphics in this publication and helped with the production of the example documents included in Appendix E.
- Diane Bradley and Pam Williams who help us daily to synthesize, review, and organize information and whose support helps us to continue to be effective in the work we do.

xiv CMU/SEI-2003-TR-001

#### **Abstract**

Keeping organizational information assets secure in today's interconnected computing environment is a challenge that becomes more difficult with each new "e" product and each new intruder tool. There is no one solution for securing information assets; instead a multi-layered security strategy is required. One of the layers that many organizations are including in their strategy today is a computer security incident response team, or CSIRT. This report provides an objective study of the state of the practice of incident response, based on information about how CSIRTs around the world are operating. It covers CSIRT services, projects, processes, structures, and literature, as well as training, legal, and operational issues. The report can serve as a resource both to new teams that are setting up their operations and to existing CSIRTs that are interested in benchmarking their operations.

xvi CMU/SEI-2003-TR-001

#### 1 Introduction

Keeping organizational information assets secure in today's interconnected computing environment is a true challenge that becomes more difficult with each new "e" product and each new intruder tool. Most organizations realize that there is no one solution for securing systems and data; instead a multi-layered security strategy is required.

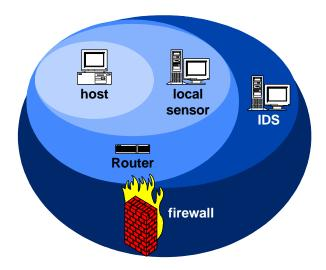


Figure 1: Multi-Layered Infrastructure Defense

One of the layers that many organizations are including in their strategy today is the creation of a computer security incident response team, or CSIRT.

Motivators driving the establishment of CSIRTs today include

- a general increase in the number and type of organizations being affected by computer security incidents
- a more focused awareness by organizations on the need for security policies and practices as part of their overall risk-management strategies
- new laws and regulations that affect how organizations are required to protect information assets
- the realization that systems and network administrators alone cannot protect organizational systems and assets

Although CSIRTs have been in existence since 1988, the development of CSIRTs and the incident response field is still in its infancy. It has not yet become a standardized field of practice but it is rapidly moving to a more standardized discipline. Many organizations are looking to formalize their incident response methodologies, processes, and organizational structures.

As organizations move to establish dedicated<sup>1</sup> or ad hoc<sup>2</sup> CSIRTs they are actively looking for guidance to see what has worked for other similar organizations. They want to know how many staff a CSIRT in a similar sector has, how they operate their incident response service, or what tools they use to record and track incident reports.

Currently there are no standard answers to these questions. CSIRTs can take many forms and have different requirements, responsibilities, functions, and structures.<sup>3</sup> We have seen CSIRTs whose staff only review intrusion detection logs, while other CSIRT staff recover and rebuild systems, provide security awareness training, analyze artifacts<sup>4</sup>, publish alerts and advisories, and perform security audits and consulting.

This report is a start at collecting information about CSIRTs across a very broad canvas of activities.

The information for this report was gathered through

- our collective experiences in working with CSIRTs in the incident response work we have done over the years, the collaborations we have had, and the courses that we teach
- a literature search and review of related articles, books, and other documents concerning incident response, including existing or pending laws, legislation, and regulations that will have an impact on incident response work
- a pilot survey of CSIRT organizational structures. This survey was distributed to course attendees at the 14th Annual Computer Security Incident Handling Conference (FIRST) Conference in Hawaii in 2002 and to various other CSIRTs. Appendix A contains a copy of the pilot survey form.<sup>5</sup>

2 CMU/SEI-2003-TR-001

٠

A formalized team is a capability where identified staff have been given the responsibility for both reactive and proactive CSIRT work.

An ad hoc team is a team called together to handle an incident as it occurs. It is more reactive in nature.

The different types of CSIRT organizational models are described in the SEI handbook CMU/SEI-2003-HB-001, *Organizational Models for CSIRTs*, which will be published in the fall of 2003.

Artifacts are basically the remnants of an intruder attack or activity. For example, malicious code or toolkits found on a compromised system would be considered artifacts.

If you are interesting in adding to the general knowledge of CSIRTs by filling out a survey, you can request a copy via email from csirt-info@cert.org.

- conducting follow-up discussions with CSIRTs who completed the survey and stated that they would participate in follow-up work
- collaborating with team members and other experts in the CSIRT environment to gather information on current processes, projects, and response trends
- researching and reviewing existing CSIRT-related, computer security-related, and incident response-related web sites and corresponding articles and white papers at those sites

#### 1.1 Purpose of the Document

The purpose of this report is to provide an objective study of the state of the practice of CSIRTs and to present this information in a manner that will be beneficial for the CSIRT community. The report attempts to synthesize information about how those in the CSIRT field are operating their teams, and then provide this information as a resource to both new teams that are setting up their operations and existing CSIRTs that are interested in benchmarking their operations.

The report will also serve as a reference for CSIRTs, as it will provide a consolidated resource of information on CSIRT projects; literature; training, legal, and operational issues; and sample CSIRT processes and structures.

The information collected will also be used as the basis for identifying areas for further research and best practice development.

#### 1.2 Scope of the Document

This document is a summary of the findings of the research done through the State of the Practice project. The State of the Practice project was conducted by the CERT CSIRT Development Team. The purpose of the State of the Practice project is to gain a better understanding of the CSIRT structures, functions, and services. Currently, much of the information available about CSIRTs is anecdotal. Our goal is to collect and analyze more empirical data to provide better insight into various CSIRT organizational structures and best practices.

This document is not an attempt to give a comprehensive review of all CSIRTs, CSIRT activities and projects, or CSIRT literature, training, or related legal issues. It is, however, an attempt to provide a general overview of these areas and issues. (In this dynamic environment, it is difficult to keep information up to date.) The findings and information presented here are

based on a sampling of CSIRTs done via survey; our own research, interviews, and observation<sup>6</sup>; and input and observations from others in the field.

This document provides information about CSIRTs at a particular point in time—June 2002 through August 2003. Although some of the information is time constrained, the resulting information can still provide useful insights for organizations planning to create or expand an incident response capability or formal CSIRT.

The focus of the document is the collection of data to understand how CSIRTs are structured and how they operate and to determine if there are any trends particular to a certain type of CSIRT or CSIRT sector.

This document does not try to make any recommendations for best practices or processes in day-to-day CSIRT activities. It is simply synthesizing and presenting the information gathered.

This document also does not include a review or discussion of broader security standards such as those from the International Standards Organization (ISO) or British Standards (BS).

#### 1.3 Intended Audience

The primary audience for this document includes the general CSIRT community who may want a better understanding of the structure and functions of existing teams. It will also benefit those individuals and organizations looking to join the CSIRT community. It is specifically targeted at those managers and individuals who are involved in the process of creating and operating a CSIRT or managing incident activity. This may include

- Organizational Chief Information Officers (CIOs), Chief Security Officers (CSOs), and Information Systems Security Officers (ISSOs)
- project leaders and members charged with creating a team
- CSIRT managers
- CSIRT staff
- IT managers

As well as being a useful reference for higher management levels and all CSIRT staff, this document can also be of use to other individuals who interact with CSIRTs and would benefit from an understanding of CSIRT organizational issues. This may include members of the

All contributions were provided voluntarily.

- CSIRT constituency
- law enforcement community
- systems and network administrator community
- CSIRT parent organization or other departments within the parent organization such as
  - legal
  - media or public relations
  - human resources
  - audits and risk management
  - investigations and crisis management

#### 1.4 Use of this Document

This document was developed for use as both a stand-alone document and as a companion document to two other reports from the Software Engineering Institute:

- Handbook for CSIRTs, CMU/SEI-2003-HB-002 [West-Brown 03]
- Organizational Models for CSIRTs, CMU/SEI-2003-HB-001<sup>7</sup>

As a stand-alone document, this report can be used as an information reference by anyone interested in CSIRT activities. The document also provides information on

- the evolution and development of teams
- the types and numbers of teams existing today
- preliminary statistics on the types of CSIRT structures and processes gathered through the pilot survey
- current articles, publications, and training that may be of interest to anyone involved in incident response activities
- some current projects that teams may want to join or review
- resources that teams may want to use or review
- current challenges and issues that are being addressed by the CSIRT community

This document can be used in conjunction with the other two reports mentioned above to provide guidance for teams on the options for organizing and operating a CSIRT. It can be used at the early stage of CSIRT development to provide ideas for organizational structures and service offerings. It can also be used to help gather management buy-in and support and, after support has been gathered, to strategically plan and develop a team. Looking at what existing teams are doing can provide ideas for other teams and help existing teams plan their

Organizational Models for CSIRTs will be published in the fall of 2003.

future growth. It can also be used to provide justification to management for requesting certain resources, funding, and support.

Each team will have its own circumstances, mission, and goals. These three reports provide information on alternatives and options for team operations and organization. None of the reports demand that you follow a particular course of operations.

Use the *Handbook for CSIRTs* [West-Brown 03] for specific in-depth informational guidance for issues relating to the establishment and operation of a CSIRT. Use *Organizational Models for CSIRTs* to understand the specific issues to be addressed when determining the model for your CSIRT. Use the *State of the Practice* report for examples of what other teams are doing and as an information resource and overview of CSIRT processes, structures, and resources.

#### 1.5 Document Structure

The remainder of this document is organized as follows:

Section 2	Overview of what a CSIRT is and why it is beneficial; description of the types of CSIRTs and the history of CSIRTs
Section 3	Overview of the state of the practice of CSIRTs
Section 4	Summary of the state of the practice of CSIRTs and what is still missing; discussion of any noteworthy special topics resulting from the research
Section 5	Discussion of future work that can be done based on this report
Section 6	Where to get more help, where to read more, where to continue
Appendix A	CSIRT Organizational Survey
Appendix B	Comparison of incident response steps and processes
Appendix C	Training resources for CSIRTs
Appendix D	Cyber law resources
Appendix E	Sample incident reporting forms, templates, and flowcharts

#### 1.6 About the Survey

The CERT CSIRT Development Team worked with other members of the CMU community to construct a pilot survey to collect information about the current organizational processes and structures of CSIRTs. The survey was distributed during June through August 2002. The

survey was an informal method of collecting information (no scientific sampling was done). The number of surveys collected did not constitute a statistical sample, so the results cannot be reviewed in such a light. However, the results did provide some interesting data that is shared in this report. The CERT CSIRT Development Team plans to continue to collect data through the use of an improved survey over the next few years.

Results from the 29 surveys collected as of the writing of the report have been incorporated into various sections of this report. The contents of the survey can be viewed in Appendix A.

The pilot survey was completed by a broad spectrum of CSIRTs across many countries and sectors. The majority of the CSIRTs participating in the survey were from the United States (38%) and Europe (34%). Other geographic areas represented were South America and the Asia Pacific region. The total number of countries that participated in the survey was 12. There were a few teams who stated that they were a global organization rather than representing one country.

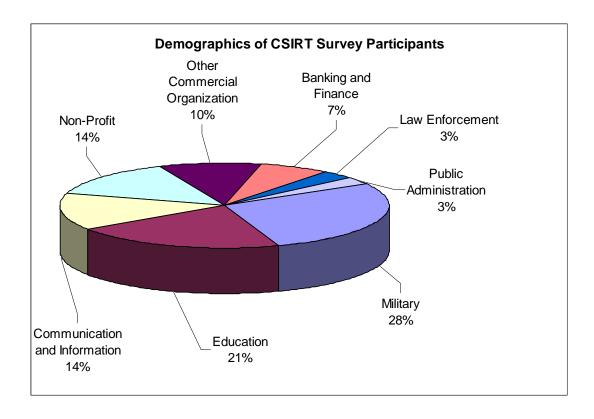


Figure 2: Demographics of CSIRT Survey Participants

The majority of the CSIRTs were from the military (28%) and education (21%) sectors. Other sectors represented were communication and information (14%), non-profit (14%), banking and finance (7%), law enforcement (3%), public administration (3%), and other commercial organizations (10%).

The participating CSIRTs also represented teams that had been in operation for over two years (62%) and those who were just starting<sup>8</sup> (21%). The modal<sup>9</sup> years of operation for the CSIRTs participating were four to six years (34%). The rest fell into the one to two year range (28%) and the seven to eight year range (17%).

Only 17% of the participating CSIRTs stated that their CSIRT was located across multiple countries. The number of countries that these CSIRTs were distributed across ranged from 2 to 103. The CSIRT located in 103 countries was in the banking and finance sector. <sup>10</sup>

#### 1.7 About the Literature Search

In 1988, when the CERT Coordination Center (CERT/CC) was established, there was not much information available that described incident response or incident handling in detail. The good news today is that there is a growing body of literature that is available and that can be easily found using your favorite web search engine. (For example, at the time we were writing this document, a search on incident response provided about 15,000 links—some were duplicates, others were pointers to bookstores, sites, articles, and other references on this topic.) The more challenging task is sifting through all this data to find information that meets your specific requirements for incident handling operations and building a CSIRT capability.

In our literature review for this state of the practice, we examined books, white papers, articles, guidelines, procedures, and other similar information and research available on the web and in print.

Our examination of the literature identified a few broad-based observations that will be of interest to new or existing CSIRTs to further increase their overall knowledge and understanding of incident handling, team responsibilities, team composition, and policy and procedure issues:

- There is a growing base of anecdotal and case study information appearing in print about not only the formation and organization of CSIRTs, but also on the general types of activities these teams undertake and how they perform them.
- More information is available about the management and costs related to building and operating incident response teams.

8 CMU/SEI-2003-TR-001

٠

In operation for less than one year.

Modal in this case means the most frequently reported.

In talking to other corporate CSIRTs, it was often the case that those that support multinational corporations have distributed teams in each country where their branch offices are located.

- There are some common functions suggested for incident response activities within a CSIRT—even if these functions are "grouped" somewhat differently across the literature.
- There are many similarities in CSIRT processes; however, within the day-to-day operations of a CSIRT, the way in which these processes are implemented and the depth and breadth of the services that are provided may be very different.

Many of the resources we reviewed provided various levels of detail on approaches for handling incidents. A number of them also provided information about

- defining incident response and other terminology
- developing an incident response plan
- identifying issues and steps in forming a computer security incident response team
- defining mission, goals, operations, and responsibilities
- identifying services and level of support
- determining the constituency base
- documenting policies and procedures
- tracking and tracing incidents
- performing computer forensic analysis

Many of the resources also include

- general trends in incident handling and intruder attacks
- example case studies and other CSIRT stories
- sample templates, checklists, process guides, or flowcharts related to incident handling

Where appropriate, these resources and any trends, commonalities, or processes extracted from them were included in this document.

#### 2 Computer Security Incident Response Teams

#### 2.1 What is a CSIRT?

Computer networks have revolutionized the way business is done, but they have also introduced substantial risk. Changes in society's use of technology have provided new opportunities for intrusions. Changes in organizational data protection requirements, local and national laws, and institutional regulations have made it imperative to address security concerns at an enterprise level. Even the best information security infrastructure cannot guarantee that intrusions or other malicious acts will not happen. When computer security incidents occur, it is critical for an organization to have an effective way to respond. The speed with which an organization can recognize, analyze, and respond to an incident will limit the damage and lower the cost of recovery.

A CSIRT is a service organization that is responsible for receiving, reviewing, and responding to computer security incident reports and activity. Its services are usually performed for a defined constituency that could be a parent entity such as a corporation, government, or educational organization; a region or country; a research network; or a paid client.

Part of a CSIRT's function can be compared in concept to a fire department. When a fire occurs, the fire department is called into action. They go to the scene, review the damage, analyze the fire pattern, and determine the course of action to take. They then contain the fire and extinguish it. This is similar to the reactive functions of a CSIRT. A CSIRT will receive requests for assistance and reports of threats, attack, scans, misuse of resources, or unauthorized access to data and information assets. They will analyze the report and determine what they think is happening and the course of action to take to mitigate the situation and resolve the problem.

Just as a fire department can be proactive by providing fire-prevention training, instructing families in the best manner to safely exit a burning building, and promoting the installation of smoke alarms and the purchase of fire escape ladders, a CSIRT may also perform a proactive

role. This may include providing security awareness training, security consulting, configuration maintenance, and producing technical documents and advisories.<sup>11</sup>

A majority of CSIRTs started as "response-oriented" organizations, but have since developed into organizations that work proactively to defend and protect the critical assets of organizations and the Internet community in general. This proactive work can also include influencing policy, and coordinating workshops and information exchanges. It also includes analyzing intruder trends and patterns to create a better understanding of the changing environment so that corresponding prevention, mitigation, and response strategies can be developed and disseminated.

When utilized to its fullest extent, however, a CSIRT is more than an incident response capability. The goals of a CSIRT must be based on the business goals of the constituent or parent organizations. Protecting critical assets is key to the success of both an organization and its CSIRT. The goal of a CSIRT, in this context, is to minimize and control the damage, provide effective response and recovery, and work to prevent future events from happening. In this role the CSIRT collects incident information, security weaknesses, and software and system vulnerabilities in the organizational infrastructure or within a constituency.

In a commercial, military, educational, or government setting, the CSIRT becomes a focal point for business intelligence within the organization and a primary source of authentic risk data. This information can provide an important data feed into operational risk modeling. The CSIRT can be seen as a key element in loss minimization and risk mitigation. In this same manner, the CSIRT's role as a central repository allows it to gather an enterprise-wide picture of security issues as it relates across the organization. This also allows the CSIRT to link together events that may not have been seen to be related when looked at individually.

A CSIRT can be on-site and able to conduct a rapid response to contain a computer security incident and recover from it. CSIRTs may also have familiarity with the compromised systems and therefore be more readily able to coordinate the recovery and propose mitigation and response strategies. Their relationships with other CSIRTs and security organizations can facilitate the sharing of response strategies and early alerts to potential problems.

CSIRTs can work with other areas of the organization to ensure new systems are developed and deployed with security in mind and in conformance with any site security policies. They can help identify vulnerable areas of the organization and in some cases perform vulnerability assessments and incident detection services. In their coordination function, they can be a central point that pulls together information and analysis from the physical security sector, the IT

For a description of these various services see the *CSIRT Services* list at <a href="http://www.cert.org/csirts/services.html">http://www.cert.org/csirts/services.html</a>.

group, the risk and audits group, and the management group. This coordination can extend even outside the organization to include collaboration with other teams and law enforcement agencies. CSIRTs can act as a point of contact for coordinating with other legal and security agencies or for contacting victim and source sites involved in intruder activity.

CSIRTs are not all structured in the same manner; they do not all perform the same function or even have the same name. Every CSIRT is different, and these differences may include the CSIRT's

- mission, goals, and objectives
- constituency
- provided services
- definitions and terminology

Table 1 lists some of the many different types of acronyms and names for CSIRTs. Although the names are different, all teams perform incident handling. These acronyms and names are just equivalent ways of referring to an incident handling team.

Table 1: CSIRT Acronyms and Names

CSIRT	Computer Security Incident Response Team
CSIRC	Computer Security Incident Response Capability
CIRC	Computer Incident Response Capability
CIRT	Computer Incident Response Team
IHT	Incident Handling Team
IRC	Incident Response Center or Incident Response Capability
IRT	Incident Response Team
SERT	Security Emergency Response Team
SIRT	Security Incident Response Team

Although we commonly see teams referred to as "incident response teams" the term "incident response" only relates to one aspect of the work that a CSIRT does. The CERT CSIRT Development Team uses instead the term "incident handling" to describe the much broader activities that many CSIRTs perform in their day-to-day operations. Incident handling includes three functions: incident reporting, incident analysis, and incident response.

- Incident reporting involves receiving and reviewing incident reports and alerts.
- Incident analysis is the attempt to determine what has happened, what impact, threat or damage has resulted, and what recovery or mitigation steps should be followed.

 Incident response is the actions taken to resolve or mitigate an incident, coordinate and disseminate information, and implement follow-up strategies to stop the incident from happening again.

We have also begun to see others in the CSIRT community use the term "incident handling" rather than "incident response" to describe the broader realm of CSIRT activities.

It is important to realize that incident handling is not just the application of technology to resolve computer security events. It is the development of a plan of action. It is the establishment of repeatable processes and methodologies for

- notification and communication
- collaboration and coordination
- incident analysis and response

#### 2.2 Types of CSIRTs

CSIRTs come in all shapes and sizes and serve diverse constituencies. Some CSIRTs, such as the Japan Computer Emergency Response Team Coordination Center (JPCERT/CC), support an entire country. Other CSIRTS may provide support to a particular university such as Oxford, a commercial organization such as Boeing or SUN Microsystems, or a particular domain or IP range such as the Telia CERT Coordination Centre (TeliaCERTCC). There are also corporate teams and organizations that provide CSIRT services to clients for a fee, such as IBM Managed Security Services (IBM-MSS) or the debis Computer Emergency Response Team (dCERT).

CSIRTs can be categorized in many ways. One general way is to look at the main purpose, function, or services of the CSIRT, as shown in the following examples:

- Internal CSIRTs provide incident handling services to their parent organization, which
  could be a bank, a university, or a federal agency.
- Coordination centers coordinate and facilitate the handling of incidents across various CSIRTs, or for a particular country, state, research network, or other such entity. Usually coordination centers will have a broad scope and a diverse constituency.
- Analysis centers focus on synthesizing data from various sources to determine trends and
  patterns in incident activity. This information can then be used to help predict future activity or provide early warning when current activity matches a set of previously determined characteristics.
- Vendor teams located in software or hardware companies and handle reports concerning vulnerabilities in their products. They analyze the vulnerabilities, develop patches or workarounds, and disseminate this information to their clientele or to the broader public.

- They work with other CSIRTs, security experts, and researchers to track and respond to these vulnerabilities.
- Incident response providers provide incident handling services as a product to other organizations. They are sometimes referred to as managed security service providers (MSSPs).

CSIRTs can also be categorized by how they are structured. The CERT CSIRT Development Team divides these categories into the organizational models shown in Table 2.

Table 2: CSIRT Organizational Models

Model	Description
Security Team	In this model, no group or section of the organization has been given the formal responsibility for all incident handling activities per se.  Available personnel at the local or division level handle security events on an ad hoc, isolated basis as part of their overall responsibilities or job assignments. Usually these personnel are in the IT department and work on general security tasks for the infrastructure of the organization.
Internal Distributed CSIRT	A distributed team is scattered across organizational and geographic locations. There is a manager who oversees and coordinates activities that affect the distributed team. Across the organization, individuals are identified as the appropriate points of contact for particular functional areas or divisions based on their experience and expertise with various operating-system platforms, technologies, and applications. A distributed team can be devoted 100% to CSIRT work or team members may only perform CSIRT work part of the time and perform other work the rest of the time.
Internal Centralized CSIRT	A centralized team is a team located in one physical or geographical location that has responsibilities for the entire organization or constituency. This is often a local or internal team at a small company or government department. In most cases, all team members are dedicated 100% to CSIRT work.
Internal Combined Distributed and Centralized CSIRT	This model represents a combination of the distributed CSIRT and the centralized CSIRT. It maximizes the use of existing staff in strategic locations throughout the organization, with the centrally located coordinating capabilities of a dedicated team, to provide a broader understanding of the security threats and activity affecting the constituency. The centralized team usually does CSIRT work 100% of the time. The distributed team could be dedicated or part time.

Model	Description
Coordinating CSIRT	Often centralized, a coordinating CSIRT is located in one physical or geographical location. In this model the CSIRT coordinates and facilitates the handling of incidents across a variety of organizations. The CSIRT can be a coordinating entity for individual subsidiaries of a corporation, multiple branches of a military organization, branch campuses in an educational organization, institutions in a research network or specific domain or for a particular country or state. Coordinating CSIRTs usually have a broader scope and a more diverse constituency.

More information about these organizational models and structures can be found in *Organizational Models for CSIRTs*.

In the pilot survey, we combined the above functional and organizational categories to create the following list:

- security team (called an ad hoc team)s
- distributed dedicated team
- distributed part-time team
- centralized team
- coordination center
- analysis center
- managed security service provider

We then asked the participating teams to identify what category best described their CSIRT structure. See Section 3.2.3, "Organizational Placement of the CSIRT," for the survey results of their responses.

CSIRTs can also be categorized by the sector in which they are located or in which their constituency is located. The sectors can be consolidated into a few general categories: government, research and education, national, commercial, and other.

The following list breaks the above categories into more detail. These were the sectors used in the CSIRT Organizational Survey. See Figure 2, "Demographics of CSIRT Survey Participants," for the results of the pilot survey.

- military
- education
- information and communication
- electric power

- oil and gas
- water supply
- government law enforcement services
- government fire and rescue services
- government and public administration
- transportation
- banking and finance
- public health services
- professional services
- other commercial organization
- other non-profit organization

# 2.3 History and Development of CSIRT Capabilities

Ideas about creating teams of people to handle computer security incidents and emergencies were published and discussed long before the arrival of the Internet Worm (Morris Worm) in 1988. Most ideas proposed that such teams would be used to augment existing security management groups to protect host systems and network services. Due to lack of awareness, no funding was made available to implement these types of computer emergency response teams.

# 2.3.1 The Early Beginnings

The major impetus for the creation of the first CSIRT was the release of the Morris Worm in November, 1988. This worm, written by a 23-year-old college student, propagated itself from computer to computer through the exploitation of various vulnerabilities. There is consensus in the historical documentation about this event that there were approximately 60,000 to 80,000 hosts on the Internet (then called the ARPANET) at the time and that approximately 10% of all hosts were infected by the Morris Worm. The main problem, however, was that many of the systems that were infected were email relays and servers that were part of the Internet backbone. Many sites also removed their systems from the network so as not to be infected. The result was that many of the Internet's communication pathways were inoperative. 12

For an in-depth description of the Morris Worm, see J. Reynolds , RFC 1135, *The Helminthiasis of the Internet*. Available online at <a href="http://www.ietf.org/rfc/1135.txt">http://www.ietf.org/rfc/1135.txt</a>>.

After the worm had been successfully contained, the National Computer Security Center (part of the National Security Agency), initiated a series of meetings to discuss how to prevent and respond to such occurrences in the future. On November 8, 1988, a postmortem meeting was organized by the Defense Advanced Research Projects Agency (DARPA) to review and discuss the lessons learned from the worm activity and related response. These were some of the observations made:

- Participating staff at various major universities and computer centers were able to do a successful analysis of the worm and resulting activity while the incident was happening, even though not every detail of the worm attack and propagation was fully analyzed at that time. It was also determined that some important aspects of the worm propagation were not immediately recognized by some sites, resulting in more systems being infected. In review, it could be seen that many sites were doing duplicate work in trying to analyze the worm, and this time would have been better spent if they had collaborated. It was determined that if all involved would have been able to communicate and compare their results, the complete analysis would have been available much earlier, leading to both a quicker containment of the worm and earlier recovery or protection of systems.
- The corrective measures derived from the analysis could have prevented further infections. Because there was not a communication means available, distribution of the measures to all who needed the information was not possible and many sites did not get the information in a timely manner.
- The damage recovery was painful but straightforward, as long as the affected organization had trusted backups available. But because the complete corrective measures could not be distributed to all involved, many sites saw their recovered hosts become reinfected.

It was concluded that the most problematic part of the response effort was the missing communication mechanisms. With many sites disconnecting from the network to contain the worm activity and repair and recover their systems, and with much of the Internet mail service inoperative due to the servers and relays being infected, there was not a quick and viable way to get notification out to the Internet community on how to protect their systems from the activity or respond if they were infected. Overall, the basic problem was that there was not a formal method of coordination to handle such a computer security attack and the related analysis and response.

In recognition of this problem, DARPA announced its intention to fund the development of a coordination center for Internet security incidents. DARPA chose the Software Engineering Institute<sup>13</sup> as the new center's home. DARPA charged the SEI<sup>SM</sup> with establishing a capability

18 CMU/SEI-2003-TR-001

The Software Engineering Institute (SEI) is a Federally Funded Research and Development Center. For more information see <a href="http://www.sei.cmu.edu/about/overview/sei/sponsor.html">http://www.sei.cmu.edu/about/overview/sei/sponsor.html</a>>.

SM SEI is a service mark of Carnegie Mellon University.

to quickly and effectively coordinate communication among experts during security emergencies in order to prevent future incidents. The new center was also charged with building awareness of security issues across the Internet community. A pilot research program was originally funded. The center was named the Computer Emergency Response Team (CERT). Eventually CERT became a service mark for Carnegie Mellon University and the name was changed to the CERT Coordination Center (CERT/CC).

The CERT/CC opened its doors in December 1988 and began to receive phone calls starting the first day. The initial staffing was comprised of personnel from other programs within the SEI who answered the CERT/CC hotline and passed the calls to staff identified to handle incident reports. This initial transitional staff spent part of their time doing CERT/CC work until a full-time staff was in place. The initial staffing level was four technical staff with a manager.

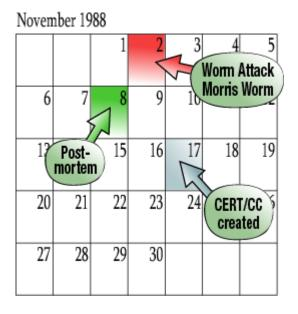


Figure 3: Timeline of Internet Worm Attack and Creation of CERT/CC

The goal and plan resulting from the DARPA postmortem and pilot project was never to have just one organization as the mechanism for the needed coordination. It was recognized that a single CSIRT would not be able to handle the differing needs of the constituencies or the resulting workload. Other agencies and constituencies were encouraged to create and sustain their own teams.

In the next year other organizations, such as the U.S. Department of Energy (DoE), the National Aeronautics and Space Administration (NASA), the U.S. National Institute of Standards and Technology (NIST), and the U.S. military, established their own teams similar to the CERT/CC but focused on their own constituencies.

#### 2.3.2 The Creation of FIRST

In August 1989 an invitational workshop was organized by the CERT/CC to discuss not only what was learned during the first year of operation but also what the next steps were in coordinating relationships between the teams. <sup>14</sup> This became the first event drawing practitioners from the field and the start of the annual conferences that are now organized by the Forum of Incident Response and Security Teams. <sup>15</sup>

In October 1989 another worm attacked the Internet, which now consisted of approximately 170,000 hosts. This worm, called WANK, exploited vulnerabilities in systems connected to the Digital Equipment Corporation's proprietary network, DECNET. Three teams coordinated their activities to provide the response to this worm: the Department of Energy's Computer Incident Advisory Capability (CIAC), the NASA Space Physics Analysis Network, and the CERT/CC. Various warnings were released from both CIAC and CERT/CC that were helpful to the Internet community, even though many administrators did not heed the warnings and were infected by a variant of the WANK worm called OILZ released two weeks later.

After this example of successful collaboration between teams, more discussions ensued on how to set up a response team network. During a 1990 workshop by NIST and CERT/CC, a panel session presented and discussed the ideas for such a network. The session, titled "Developing the Response Team Network," included the following presentations:

- Dennis D. Steinauer (NIST, USA), "The Response Center Network: Developing It and Making It Work"
- Richard D. Pethia (CERT/CC, USA), "Developing the Response Team Network"
- Ronald H. Hysert (Canadian System Security Centre), "Developing the Computer Security Incident Response Network: A Canadian Perspective"
- Christopher C. Harvey (SPAN, France), "The Development of Response Teams in Europe"

From these and other discussions, goals for future collaboration were established. These goals were to share information among CSIRTs and, if needed, to aid one another during incidents and network-wide attacks. The CSIRT community is still pursuing these goals today. Teams working in various collaborations are looking for the most effective way to establish a coordination network.

20 CMU/SEI-2003-TR-001

<sup>14 &</sup>lt;a href="http://www.first.org/events/progconf/1989/progs.htm">http://www.first.org/events/progconf/1989/progs.htm</a>

Today FIRST conferences are international forums for CSIRTs and security teams involved in incident handling. To read more about them see < <a href="http://www.first.org/conference/">http://www.first.org/conference/</a>>.

After the workshop, further discussion brought 11 founding members (including one from France) together in November 1990 to establish a forum for CSIRTs and security teams, which is now the Forum of Incident Response and Security Teams (FIRST). At this time, the Internet had approximately 340,000 hosts.

Table 3: List of Founding FIRST Members

Air Force Computer Emergency Response Team (AFCERT)				
CERT Coordination Center				
Defense Communication Agency/Defense Data Network				
Department of the Army Response Team				
Department of Energy's Computer Incident Advisory Capability				
(CIAC), Lawrence Livermore National Laboratory				
Goddard Space Flight Center				
NASA Ames Research Center Computer Network Security Response				
Team (NASA ARC CNSRT)				
NASA Space Physics Analysis Network (SPAN CERT)				
Naval Computer Incident Response Team (NAVCIRT)				
National Institute of Standards and Technology Computer Security				
Resource and Response Center (CSRC)				
SPAN-France				

FIRST is primarily a network of registered members, either CSIRTs or security teams. The members work together voluntarily and concentrate on the prevention of incidents, sharing of information, sharing of vulnerability and artifact analysis, and coordination of response activities, where appropriate, when an incident occurs.

Each year FIRST has continued to grow, and as of September 2003, 151 organizations are participating members. More information about FIRST can be found on their web site at <a href="http://www.first.org/">http://www.first.org/</a>.

# 2.3.3 Europe Becomes Involved

While the idea of CSIRTs had a growing number of supporters in the U.S in 1991 and 1992, other areas were still to a large degree without their own CSIRTs. The first European CSIRT was established in France in the Space Physics Analysis Network (SPAN). This network was traditionally part of the NASA networks and therefore the need for a team was recognized much earlier, particularly after the WANK and OILZ worm attacks.

Up until this point, only one or two European security experts had attended the annual CSIRT conference, which at that time was still being organized and hosted by the CERT/CC. <sup>16</sup> This began to change in 1992, particularly in the European research networks. As the number of hosts on the various European networks began to climb past 10,000, there was more need for computer and network security. As more incidents took place, those with an understanding of the CSIRT concept began to look for ways to work together. In 1992 a working group organized by the Association of European Research Networks reviewed the situation. There was agreement that CSIRT efforts in each national research network would bring a real benefit. It was expected that each European team would cooperate with the others by sharing responsibilities for communicating new vulnerabilities and security developments when they affected all teams, but that each particular team would concentrate on its own constituent community. This concept, to concentrate on one particular constituency but collaborate with other CSIRTs and security experts, is one of the key unchanged principles of the CSIRT community today.

As a result of the European working group, various national research networks started their own projects to establish CSIRTs for their organizational constituencies. As was common in this arena, teams were established along different guidelines and offered different services based on the needs of the community. Examples of two different types of teams that were established within the European research community are CERT-NL and DFN-CERT.

- The SURFnet Computer Security Incident Response Team (CERT-NL) was established by SURFnet, the Dutch research network, as a decentralized team. The team was staffed with two members of SURFnet working in cooperation with experienced specialists from other universities in the research network that could help provide broader expertise and also help provide coverage outside of their normal working hours. Since this was created as an internal project within SURFnet, there was not much of a delay in getting the team up and running. The CERT-NL team became active in 1992.<sup>17</sup>
- The Computer Emergency Response Team for the German Research Network DFN (DFN-CERT) was established as a centralized team. The team was located at a university that was a member of the network. Therefore, from a viewpoint of other universities, the work was handled by "external" staff (to their organization) but from another "internal" organization (of the whole network). No coverage was provided outside of normal working hours. As this was an external project, a call for tender process was necessary, which resulted in a delay in establishing the team. DFN-CERT became active on the first working day of 1993.

22 CMU/SEI-2003-TR-001

.

The first five conferences were sponsored and hosted by CERT/CC. Since 1994; a different organization has sponsored and hosted the conference each year. See <a href="http://www.first.org/events/progconf/">http://www.first.org/events/progconf/</a>>.

For more information on SURFnet see <a href="http://www.surfnet.nl/en/">http://www.surfnet.nl/en/>.

A call for tender is a call for proposals, in which people or organizations are asked to provide a bid for performing some type of work.

The early European teams followed the CERT/CC model in structure and services. They performed incident handling mainly by providing guidance; disseminating alerts, warnings, and advisories; and performing security awareness building. They did not provide on-site support.

Another idea that resulted from work by the European working group was having a centralized European team to coordinate the efforts of the other teams. To determine if this would work, a one-year research project was initiated in mid-1993 by the RARE (Réseaux Associés pour la Recherche Européene) CERT Task Force. The final report at the end of 1994 did indeed support the notion that providing incident response in Europe would best be achieved via a top-down approach. Based on the assumption that not all European research networks would have money to fund their own active teams (which was true and is still true today), the recommendation was made that a strong European team modeled after the CERT/CC should be established.

The fact that such a centralized team would require funding and would also be seen as competition to the established European teams made this recommendation unpopular, and the report had no immediate impact or influence. In looking back, it might be said that Europe was perhaps lucky to have not replaced the successful bottom-up or grass-roots approach to establishing incident response capabilities with a top-down political structure. This is because any centrally established European CSIRT coordination center would be very remote to the users and sites in the various participating countries. Differences in not only the language but legal issues and cultural differences would make it difficult to have one centralized CSIRT that could adequately keep in touch with and understand the needs of the different European constituencies. To be a successful and effective team, a CSIRT must stay in contact with its constituency. This is always easier if the team is relatively near to the constituency from the start.

During this time (early to mid 1990s), there was still the question of how to structure the interrelationships between the existing European teams and also how to structure these relationships and communications with CSIRTs in other areas, such as Canada and the United States, or with teams like the newly established Australian Computer Emergency Response Team (AusCERT).<sup>20</sup>

Late in 1993, the first meeting of European CSIRTs was initiated by staff members of CERT-NL and DFN-CERT. The belief was that communication would ultimately lead to better cooperation. This meeting is noteworthy, as this was the first CSIRT meeting outside the U.S. In 1994 and 1995 two more meetings were held, bringing more and more teams together. A template for collecting information about CSIRTs was developed that could be shared with

CMU/SEI-2003-TR-001 23

-

This might be a similar problem for teams that are being established in other geographic areas.

AusCERT was the first CSIRT established in the Asia Pacific region. It was created in 1993.

the other teams. Again, the community of European research networks supported this idea of a centralized European CSIRT and funding was established for a task force to develop a roadmap for the future of CSIRTs in Europe.

### 2.3.3.1 Development of EuroCERT

The TERENA<sup>21</sup> task force "CERTs in Europe" final report recognized not only the need for the establishment of more local teams situated near to the constituency experiencing the attacks and incidents, but also the need for some type of coordination to improve the overall interaction between teams [Ferriera 96]. This was seen as a way to provide a higher level of support in Europe for incident handling activities than could be provided with one team acting alone. This approach led to a three-year period in which various projects were suggested, prepared, and drafted, finally culminating in a proposal for a European coordination center. This project was started later in 1997 and continued through 1999 as EuroCERT [Kossakowski 96].

There were various problems with this project, as some CSIRTs saw EuroCERT as competing with their own activities and thought that the agreements already in place between teams were efficient enough to not need facilitation or support by another organization or level of hierarchy. The failure of EuroCERT did not prove that coordination of CSIRTs could not be done; it showed rather that any coordination needed to be different from that which already existed. It needed to add value to the overall processes already in place and it needed to provide functions that were not possible under the existing individual CSIRT agreements. These problems are not inherent to European CSIRTs and organizations; similar problems have been seen in the development of CSIRT coordination efforts in various organizations, whether in an educational, governmental, or commercial setting. The resulting lesson learned is an important one that other inter-organizational CSIRT coordination efforts should keep in mind as they work to develop collaboration and coordination mechanisms in their own area or region.

Problems that still needed to be addressed regarding coordination between European CSIRTs included the following:

- The existence of so many teams made it increasingly impractical to maintain relations of the same quality with all other teams.
- It was highly unlikely that CSIRTs from one country would understand the differences between CSIRTs in another. It would be much more convenient to provide one common point of contact rather than, for example, having a French team need to decide which German team to notify or coordinate with.

24 CMU/SEI-2003-TR-001

.

TERENA is the Trans-European Research and Networking Association. More information can be found at <a href="http://www.terena.nl/">http://www.terena.nl/</a>>.

These are still the same considerations behind all of today's efforts to improve the overall CSIRT infrastructure, both inside and outside of Europe.

#### 2.3.3.2 The Development of the CSIRT Task Force

As the EuroCERT pilot was coming to an end in late 1999, TERENA, as a long-time supporter of European CSIRT activities, called for a meeting to discuss the impact this would have to the overall CSIRT activities in Europe. While all goals that EuroCERT should have achieved by its operation were revisited, all participants agreed to approach the very same goals differently.

- Instead of having a full-fledged service supported by members, useful activities were to be addressed by working groups of volunteers.
- Instead of having a central body coordinating the various teams, the ability of the individual teams should be strengthened and supported by providing mechanisms to
  - collaborate
  - integrate new teams
  - build up trust by knowing and understanding the services other teams provide
- Instead of having a central body arranging meetings among European teams, a facilitator would arrange such meetings.

The outcome of this volunteer approach was very successful. TERENA volunteered to serve as a facilitator and arrange meetings for the participating European CSIRTs three times a year. This was the start of the TF-CSIRT (CSIRT Task Force). The goals of this group and its meeting minutes and project teams can be found at <a href="http://www.terena.nl/tech/task-forces/tf-csirt/">http://www.terena.nl/tech/task-forces/tf-csirt/</a>.

Successful outcomes of this voluntary group approach to projects include

- The Incident Object Description and Exchange Format (IODEF) project. This project involved the development of a data model and specifications for exchanging incident data between CSIRTs using Extensible Markup Language (XML).<sup>23</sup> This project was completed and has now been transferred to the Incident Handling (INCH) Working Group of the Internet Engineering Task Force (IETF).<sup>24</sup>
- The Training of Network Security Incident Teams Staff (TRANSITS) project. This is a
  project that collected presentations and materials for CSIRT training. Various individuals
  from different European teams then created the final version of a set of training materials

In TERENA, a task force is the formal mechanism by which support is provided.

See < <a href="http://www.terena.nl/tech/task-forces/tf-csirt/iodef.html">http://www.terena.nl/tech/task-forces/tf-csirt/iodef.html</a> for more information about the project.

<sup>&</sup>lt;sup>24</sup> See <a href="http://www.ietf.org/html.charters/inch-charter.html">http://www.ietf.org/html.charters/inch-charter.html</a> for more information about the project.

into a course for new incident handling staff. This training is supported by the European Union so that new CSIRT team members can attend the training for a nominal fee. <sup>25</sup>

Another benefit of this group is the opportunity for members of various teams to meet each other face-to-face at meetings throughout the year. Operational phone calls and data exchanges are easier when people get to know one another. The TF-CSIRT has been successful in providing this type of forum for many of the European CSIRTs and has offered real opportunities for collaboration and coordination, as can be seen by the projects mentioned previously. Another significant achievement of the group has been the successful expansion of its activities beyond the original research networks by attracting commercial and government teams as participants as well.

Another successful outcome of this new approach to CSIRT collaboration was the Trusted Introducer or TI. This group took over the job of maintaining a directory of European CSIRTs. Along with the directory, the TI provides an accreditation service. Directories maintained previous to the TI (1995-1997 by DFN-CERT, 1998-1999 by EuroCERT) of European CSIRTs really meant work in terms of infrastructure and maintenance. The TI was able to provide this supported infrastructure.

The first step towards the TI service was an analysis undertaken in early 2000. The analysis was commissioned by TERENA (another facilitation to get things started) and in its own words:

The aim of this report is to describe TI: an objective process meant to be applied to teams within the above defined scope [CSIRTs], that will enable teams new to the CSIRT community to move to a level where other teams will find it relatively easy to share information with them and work with them on incidents (in other words: to trust them) - and that will enable teams (also the already established ones) to stay on that level. To ensure the process's objectivity TI will be fully based on objective statements that can be verified [Kossakowski 00].

A large point of discussion between teams was whether a form of certification rather than accreditation should be done as part of the TI work. Most teams felt unsure whether certification was really necessary and many thought that the issues involved were not well understood at the time. Concentrating on achievable goals, it was decided to go along with an accreditation framework.

Based on very positive feedback on the report, the teams decided to implement the TI approach. After a call for tender, the TI service started on September 1, 2000, with initial fund-

26 CMU/SEI-2003-TR-001

.

See < <a href="http://www.ist-transits.org/">http://www.ist-transits.org/</a> for more information about the project.

ing from TERENA, switching to funding by membership fees of accredited teams after the first year of operation.<sup>26</sup>

So while many people had expected much more from the EuroCERT project, the lack of a common understanding of what a "Coordination Center" would provide and how such a center would be different from any other CSIRT brought the project to an end. But the knowledge gained from this project resulted in a new concept for collaboration of CSIRTs. This concept focused on smaller and much more understandable and manageable goals and involved a format of volunteers from different teams, providing their insights, expertise, and time. In the end it enabled a much better support for European CSIRTs than was expected to be reached by the end of 1999.

#### 2.3.3.3 Trends in European Teams Today

Many of the first European CSIRTs were developed to provide incident handling for academic research networks. Today, we see a growth in not only commercial CSIRTs in Europe but also the development of government CSIRTs such as GOVCERT.NL,<sup>27</sup> the national government CSIRT for the Netherlands.

### 2.3.4 Initiatives in the Asia Pacific Region

Although there were security teams established on an informal basis in the Asia Pacific region in the early 1990s, the first recognized CSIRT there was AusCERT. AusCERT was established in 1993 under its original name the Security Emergency Response Team (SERT). Initial funding and support was provided through a collaboration of three Australian universities: Queensland University of Technology, Griffith University, and The University of Queensland. Over time SERT evolved into AusCERT, the Australian Computer Emergency Response Team [Smith 94]. Its funding is now provided through membership subscription fees and some government funding [AusCERT 03]. In 1999 Australia was selected to host the FIRST conference to bring attention to the emerging growth of teams in the Asia Pacific region.

More CSIRTs in the Asia Pacific region were formed in 1996 and 1997. Some teams started out as voluntary organizations and then later were given government funding to be national teams. The Computer Emergency Response Team Coordination Center-Korea (CERTCC-KR), the Japan Computer Emergency Response Team Coordination Center (JPCERT/CC) and the Singapore Computer Emergency Response Team (SingCERT) are examples of teams that received government funding and were early innovators in CSIRT development in the Asia Pacific. All became FIRST members.

<sup>26 &</sup>lt;http://www.ti.terena.nl/>

For more information see < http://www.govcert.nl/>.

These early teams have become leaders in the Asia Pacific region, helping teams within their constituency and country get started and supporting incident response efforts not only in their country but globally. They have also been highly instrumental in the creation of various working groups for Asia Pacific CSIRTs.

# 2.3.4.1 Creation of the Asia Pacific Security Incident Response Coordination Working Group

There was a great interest by the Asia Pacific teams in the regional meetings of the European teams, and they started similar activities to look at approaches for coordinating CSIRT collaboration and data sharing for the teams in that area. This resulted in the formation of the Asia Pacific Security Incident Response Coordination (APSIRC) Working Group in 1997. This working group was formed as an outgrowth of work by the Asia Pacific Networking Group (APNG)<sup>28</sup> [Ito 03].

The development of the APSIRC Working Group (APSIRC WG) was spearheaded by CERTCC-KR, SingCERT, and JPCERT/CC. The main function and services of the working group was to provide points of contact for the various member teams and to also provide resources and assistance for newly forming teams in the area [Ito 03]. Most of the initial team members were national teams such as the CSIRTs for Singapore, Malaysia, Japan, and Korea.

### 2.3.4.2 Creation of Asia Pacific Computer Emergency Response Team

In 2003 the APSIRC WG was transitioned into a new group, the Asia Pacific Computer Emergency Response Team (APCERT). The APCERT has both a steering committee and a secretariat to provide organizational support and direction. Its initiatives and goals involve developing a regional and operational framework for not only the sharing of information and incident data between members of APCERT but also the coordination of incident response efforts. APCERT is also looking into projects concerning accreditation of members, methods for collecting membership fees, and methods for developing and delivering training for new and existing teams [Ito 03].

APCERT full members as of August 2003 include [Ito 03]

- AusCERT Australian Computer Emergency Response Team, Australia
- BKIS Bach Khoa Internetwork Security Center, Vietnam
- CCERT CERNET Computer Emergency Response Team, Republic of China
- CERTCC-KR Computer Emergency Response Team Coordination Center-Korea, Korea
- CNCERT/CC China Computer Emergency Response Team Coordination Center, Republic of China

28 CMU/SEI-2003-TR-001

See < <a href="http://www.apng.org/">http://www.apng.org/</a> for more information on the Asia Pacific Networking Group.

- HKCERT/CC Hong Kong Computer Emergency Response Team Coordination Center, Hong Kong, China
- IDCERT Indonesia Computer Emergency Response Team, Indonesia
- JPCERT/CC Japan Computer Emergency Response Team/Coordination Center, Japan
- MyCERT Malaysian Computer Emergency Response Team, Malaysia
- PH-CERT Philippine Computer Emergency Response Teams, Philippines
- SecurityMap.Net CERT Securitymap Networks Computer Emergency Response Center, Korea
- SingCERT Singapore Computer Emergency Response Team, Singapore
- ThaiCERT Thai Computer Emergency Response Team), Thailand
- TWCERT Taiwan Computer Emergency Response Team/Coordination Center, Chinese Taipei
- TW-CIRC Taiwan Computer Incident Response Coordination Center, Chinese Taipei

Currently APCERT jointly sponsors a conference once a year with APRICOT (Asia Pacific Regional Internet Conference on Operational Technologies) and holds steering committee conference calls three times a year and face-to-face meetings twice a year [Ito 03].

### 2.3.4.3 Asia-Pacific Economic Cooperation (APEC) Initiatives

The Asia-Pacific Economic Cooperation (APEC<sup>29</sup>) is an inter-governmental organization devoted to the promotion of economic cooperation and development. APEC member organizations, called "member economies," include Australia, Brunei Darussalam, Canada, Chile, People's Republic of China, Hong Kong, China, Indonesia, Japan, Republic of Korea, Malaysia, Mexico, New Zealand, Papua New Guinea, Peru, Philippines, Russia, Singapore, Chinese Taipei, Thailand, the United States, and Viet Nam. The majority of the work done in APEC is done through working groups [APEC 03].

One group, the APEC Telecommunications and Information (APECTEL) Working Group focuses on connectivity, telecommunication infrastructures, and other opportunities for collaboration, cooperation, and technology transfer [APECTELWG 04]. This group has also undertaken initiatives related to e-security. One initiative is to foster the development and training of CSIRTs throughout the member economies, including the funding of a project to provide research, consulting, and training relating to the establishment and operation of CSIRTs in APEC economies. The initial developing economies scheduled to receive the training are Chile, Peru, Mexico, and the Russian Federation. The final outcome of the project will not only include a set of workshops and course materials delivered to the participants but also a set of guidelines that member economies can use to help establish teams.

See < <a href="http://www.apecsec.org.sg/">http://www.apecsec.org.sg/</a> for more information on APEC.

#### 2.3.5 Initiatives in Latin America

Since the late 1990s and early 2000s, more CSIRTs have been developed in Latin America. Although many teams exist, currently only five teams are FIRST members [FIRST 03]:

- APSIRT AT&T Latin America Peru Security Incident Response Team. According to its FIRST Team member information, APSIRT's constituency is "customers of AT&T Latin America Peru Internet access services."
- CAIS Brazilian Research Network CSIRT.<sup>31</sup> According to its FIRST Team member information, CAIS/RNP's constituency is "Brazilian academics and research institutions."
   It has been a FIRST member since September, 2001.
- CLCERT Chilean Computer Emergency Response Team.<sup>32</sup> According to its FIRST
  Team member information, CLCERT's constituency is "users and organizations operating under the .cl domain and users and organizations of computer systems operating in Chile."
- NBSO NIC BR Security Office Brazilian Computer Emergency Response Team.<sup>33</sup>
   According to its FIRST Team member information, NBSO's constituency is "Brazil Internet .br domain and IP addresses assigned to Brazil."
- UNAM-CERT the CSIRT for the National Autonomous University of Mexico. UNAM-CERT has been a FIRST member since 2001.<sup>34</sup>

A previous CSIRT that was established in Mexico as an initiative from the Instituto Tecnológico y de Estudios Superiores (ITESM) was Mx-CERT, the Mexican Computer Emergency Response Team. This CSIRT was a member of FIRST and hosted the initial FIRST conference held in Latin America, in 1998 in Monterrey, Mexico [FIRST 03]. Mx-CERT is no longer operational.

Many more CSIRTs exist in Latin America besides those that are FIRST members. It is difficult to know the total number, as there is currently no method of identifying and verifying teams. There are various initiatives in different organizations to begin to collect security contact and CSIRT information for Latin American countries. There is no formal regional initiative in Latin America as there is in Europe or the Asia Pacific, such as the TF-CISRT, eC-SIRT, and APCERT initiatives. However, in many Latin American countries, established CSIRTs have efforts underway to help other teams get started. Other Latin American gov-

CMU/SEI-2003-TR-001

30

For more information on APSIRT, see <a href="http://apsirt.attla.com.pe/">http://apsirt.attla.com.pe/</a>.

For more information on CAIS/RNP, see <a href="http://www.rnp.br/cais/">http://www.rnp.br/cais/></a>.

For more information on CLCERT, see <a href="http://www.clcert.cl/">http://www.clcert.cl/</a>>.

For more information on NBSO, see <a href="http://www.nbso.nic.br/">http://www.nbso.nic.br/>.

For more information on UNAM-CERT, see < <a href="http://www.unam-cert.unam.mx/">http://www.unam-cert.unam.mx/</a>>.

ernments are also looking into creating an incident handling capacity. For example, ArCERT is the CSIRT for Argentinian government institutions.<sup>35</sup>

In discussions with other CSIRTs in Latin America, it was found that many of the CSIRTs already established or those being formed are mostly for government organizations, non-profit organizations, research institutes or universities, and telecommunications organizations.

### 2.3.5.1 Early Development of CSIRT Capabilities in Latin America

Both Mexico and Brazil seem to be the earlier leaders in CSIRT initiatives. The early development of these teams gives an indication of how teams are being created in Latin America.

#### **CSIRT Development in Mexico**

After an incident in 1993 in which a supercomputer facility in Mexico was compromised, the idea to build a small team dedicated to helping system administrators with security problems was implemented. Initially two academic institutions, ITESM and the National Autonomus University of Mexico, were working on computer security initiatives. In the later part of the 1990s the first CSIRT was developed, the previously mentioned Mx-CERT from the ITESM. In 2000 UNAM-CERT was proposed at the National Autonomus University of Mexico. It was created and became a FIRST team member in 2001. Since that time UNAM-CERT has been the point of contact with academic, government, and commercial organizations regarding incident response initiatives. UNAM-CERT also has a major initiative underway to foster and develop CSIRTs within Mexico and to help bring computer security and incident handling into the computer curriculum in Mexican universities.<sup>36</sup>

#### **CSIRT Development in Brazil**

The development of CSIRT Capabilities in Brazil started in August 1996, when the Brazilian Internet Steering Committee<sup>37</sup> released the document "Towards the Creation of a Security Coordination Center in the Brazilian Internet." As a result of the discussions about this document, in June 1997<sup>39</sup> the NIC BR Security Office (NBSO)<sup>40</sup> was created to support the Internet in Brazil. It currently works as the focal point for coordinating response to incidents related to Brazilian Internet-connected networks. In August 1997<sup>41</sup> CAIS (the Brazilian Research Network CSIRT<sup>42</sup>) was created. Also in 1997 the CERT-RS was created, whose con-

For more information on ArCERT, see <a href="http://www.arcert.gov.ar/">http://www.arcert.gov.ar/</a>>.

The information on CSIRT capabilities in Mexico was contributed by UNAM-CERT.

<sup>37 &</sup>lt;http://www.cg.org.br/sobre-cg/history.htm>

<sup>38 &</sup>lt;http://www.cg.org.br/grupo/historico-gts.htm>, available in Portuguese

<sup>9 &</sup>lt;a href="http://www.cg.org.br/grupo/grupos.htm#Grupo">http://www.cg.org.br/grupo/grupos.htm#Grupo</a>, available in Portuguese

<sup>40 &</sup>lt;http://www.nbso.nic.br/>

<sup>41 &</sup>lt;http://www.rnp.br/arquivo/documentos/rel-rnp98.pdf>, available in Portuguese.

<sup>42 &</sup>lt;http://www.cais.rnp.br/>

stituency is the research network at Rio Grande do Sul state. Since then several other teams have started their operations in Brazil.

Currently there are more than 20 teams established, mainly in the commercial and academic areas. Most are either security teams that perform incident response or are internal centralized CSIRTs.<sup>43</sup>

Another example of the growth in CSIRTS in Brazil can be seen on a web site that lists some other Brazilian CSIRTs. <sup>44</sup> Besides the already mentioned NBSO and CAIS/RNP CSIRTs, other teams listed include those for the Brazilian Federal Police and other CSIRTs for various universities and research institutions and telecommunication institutions. This list gives an indication of the types of non-FIRST member teams that are being created in Latin America.

### 2.3.6 Developments in Canada

Canada has seen an interest in and development of CSIRTs across its various sectors: commercial, military, government, and education. Currently there are four registered teams from Canada that are members of FIRST [FIRST 03]:

- BMO ISIRT Bank of Montreal InfoSec Incident Response Team. According to its FIRST Team member information, BMO ISIRT's constituency is "The Bank of Montreal."
- CdnCIRCC Canadian Computer Incident Response Coordination Centre. According to its FIRST Team member information, CdnCIRCC's constituency includes "sectors comprising the critical infrastructure of Canada—energy and utilities, communications, services (health, financial and food), transportation (all modes), safety (nuclear safety, search and rescue, and emergency services), government (government-wide critical operations)."
- DND CIRT Department of National Defence CIRT, whose constituency is the Department of National Defence in Canada.
- EWA-Canada/CanCERT EWA-Canada/Canadian Computer Emergency Response Team. According to its FIRST Team member information, EWA's constituency is "Canadian government, business and academic organizations."

This list gives a good idea of the types of Canadian organizations that are implementing CSIRTs: financial institutions and other commercial organizations, military and police or-

The information about Brazilian CSIRTs was contributed by NBSO.

The list can be found at <a href="http://www.nbso.nic.br/contact-br.html">http://www.nbso.nic.br/contact-br.html</a>.

For more information on CdnCIRCC, see <a href="http://www.ocipep-bpiepc.gc.ca/">http://www.ocipep-bpiepc.gc.ca/</a>>.

For more information on CanCERT, see < <a href="http://www.cancert.ca/">http://www.cancert.ca/</a>>.

ganizations, and government organizations. The 2003 FIRST conference was held in Ottawa, the Canadian capital.

Many different CSIRT initiatives at various levels of government in Canada are being implemented. Work is going on at the country, province, territory, and city level. Some provincial government CSIRTs have been operating for a few years, while others are in the process of standing up their team.

The focal point of incident handling at the country level is the Office of Critical Infrastructure Protection and Emergency Preparedness) (OCIPEP). OCIPEP is a civilian organization operating in the Canadian government's Department of National Defence. OCIPEP works under the concept of partnerships. Its web site states that "protecting critical infrastructure and responding to emergencies is a shared responsibility in Canada, requiring the full cooperation and effort of Government of Canada departments and agencies, provinces and territories, municipalities and the private sector" [OCIPEP 03].

"OCIPEP's Infrastructure Protection Coordination Centre monitors physical and cyber threats (24 hours a day/7 days per week) and serves as a central point of contact for threat and incident information. Related information is currently received from and sent to the Government of Canada, provincial and territorial governments, and the private sector" [OCIPEP 03].

# 2.3.7 Developments in the United States

Many different types of CSIRTs have also been developing over the years in the United States. As can be seen in the next section, there are currently over 70 U.S. teams that are FIRST members. These teams come from many sectors, including military, government, education, critical-infrastructures, financial, ISP, non-profit, and commercial organizations.

There are many, many more U.S. teams that are not FIRST members. Some of the areas where we see the biggest growth in CSIRTs have been commercial and critical infrastructure organizations. Most branches of the U.S. military have their own CSIRTs. Many federal agencies also have their own teams or are in the process of creating them.

One of the newest areas where we see interest and initiatives in creating CSIRTs is at the state government level. State governments are receiving mounting pressure to meet their compliance requirements with various laws and regulations regarding data privacy and cyber security. In 2003 a report by Zeichner Risk Analytics concluded that the majority of states have not met these requirements and regulations. The report also called for states to work together to come up with a nationwide process for implementing and developing cyber-security laws and policies [Zeichner 03].

In September 2003, the U.S. Department of Homeland Security (DHS), in conjunction with Carnegie Mellon University, announced the formation of the United States Computer Emergency Response Team (US-CERT). The main goals of the US-CERT will be to work with public and private sectors to

- improve warning of and response to incidents
- increase coordination of response information
- reduce vulnerabilities
- enhance prevention and protection efforts [US-CERT 03]

"The US-CERT will begin as a partnership between the National Cyber Security Division (NCSD) within DHS and Carnegie Mellon's CERT/CC. The US-CERT will grow to include other partnerships with private-sector security vendors and domestic and international organizations. These groups will work together to coordinate national and international efforts to prevent cyber attacks, protect systems, and respond to the effects of cyber attacks across the Internet" [SEI 03].

### 2.3.8 Other Initiatives in CSIRT Development and Evolution

In 1995 a working group on Guidelines and Recommendations for Incident Processing (GRIP) was formed by the Internet Engineering Task Force (IETF). Its purpose was to develop guidelines for providing consistent information about CSIRTs to those internal and external to a team's constituency. He GRIP Working Group published RFC 2350, "Expectations for Computer Security Incident Response Teams as Best Current Practice" [Brownlee 98]. This Request for Comment (RFC) documented recommendations for what teams should publish about themselves and explained why this information would be useful for users of a CSIRT.

As intruders make more use of home users' computer systems, CSIRTs today are struggling to figure out ways to interact with this type of constituency. Some interesting public outreach projects and services are currently offered by the CERTCC-KR. <sup>49</sup> The initiatives include

- providing free anti-virus software and vaccine programs to elementary and secondary education organizations
- operating a 24x7 phone number for anyone to call and report computer security incidents and receive assistance in resolving them. This initiative is known as the Cyber 118 Operation.

For more information on US-CERT, see < <a href="http://www.us-cert.gov/">http://www.us-cert.gov/</a>>.

The GRIP Working Group was disbanded when its work was completed. Its initial charter can be read at <a href="http://www.ietf.cnri.reston.va.us/proceedings/96mar/charters/grip-charter.html">http://www.ietf.cnri.reston.va.us/proceedings/96mar/charters/grip-charter.html</a>>.

For more information on CERTCC-KR, see < <a href="http://www.certcc.or.kr/">http://www.certcc.or.kr/</a>>.

 providing a test lab for information security products. This lab is available for free to industry.

These initiatives show the diversity of CSIRT services.

### 2.3.9 Today's Activities

Today there are many more CSIRTs in operation and many different projects underway to facilitate coordination and information sharing between teams and to standardize terminology and processes in CSIRT operations. Some of the issues being discussed at the time of the publishing of this report in 2003 still reflect the original goals and objectives of early discussions, namely, to create an effective way to coordinate information sharing, analysis, and response between teams. Teams today are still investigating the tools required for this type of coordination and also what organizational structures will work best. Many areas are talking about creating regional coordination mechanisms to focus on particular geographic areas. How these regional mechanisms will then coordinate has yet to be determined. Other areas of discussion and activity include finding ways to standardize work and information exchange between CSIRTs, the impact of changing laws and regulations on CSIRT activities and organizational protection strategies, and the difficulty in finding, training, and retaining qualified incident handling staff. These activities, as well as information about how CSIRTs are currently operating, are discussed in the next section, "Current State of the Practice of CSIRTs."

# 3 Current State of the Practice of CSIRTs

This section takes a look at the information gathered through our research efforts. It pulls together information from our survey, literature search, interviews, and research. The main focus is to provide a picture of the current CSIRT community and how teams go about their work. We will discuss the organizational structure and processes of teams, the problems in determining the actual number of teams, the types of services being offered by teams, the type of training available for teams, the types of projects being implemented by teams, and the major impacts on teams, such as changes in intruder trends and laws.

#### Topics include the following:

- the number and types of CSIRTs today, including some background on the change in number and type of CSIRT in the past few years
- the organizational structures of CSIRTs, including constituency and mission, location, hours of operation, authority, and reporting structures
- types of CSIRT funding and the costs of operating a CSIRT
- the types of services offered by different types of teams
- the skill sets and staff positions needed on a team, along with a review of available training
- how CSIRTs receive, record, track, categorize, and prioritize incident data
- with whom CSIRTs coordinate response activities and share data
- current influences on CSIRT operations that can potentially affect the creation and operation of CSIRTs
- changes in the nature and type of intruder threat and the impact this has had on the dayto-day operations of CSIRTs
- an overview of some of the recent projects undertaken by or beneficial to the CSIRT community

# 3.1 Number and Type of CSIRTs Today

It is difficult to determine exactly how many CSIRTs are in existence today. Some of the reasons for this difficulty are as follows:

- There is not one entity for registering the existence of a CSIRT, so one must look at various lists or registrations to try to pull this information together.
- There is not one clearinghouse or other place to validate the existence of a team.
- Not all teams are publicized, since many internal teams do not want to tell anyone of their existence.
- Not all teams are formalized entities (ad hoc teams, for example, aren't called CSIRTs
  even though they perform CSIRT work), so it is difficult to determine how to include
  them in a list of CSIRTs.
- There is no mechanism to reach all CSIRTs and gather input.
- There are no standard requirements to determine if a group is a CSIRT or not.

Because of these issues we do not have a comprehensive list of CSIRTs and can only estimate the total number of teams. We will take a look at existing lists or registrations of CSIRTs that are available and will review the change in number and types of CSIRTs on them. Based on those changes, we can make some predictions concerning general changes in the CSIRT community. The main lists we have access to are

- First Team Members List http://www.first.org/team-info/
- Directory of European CSIRTS <a href="http://www.ti.terena.nl/teams/">http://www.ti.terena.nl/teams/</a>
- Asia Pacific Computer Emergency Response Team members list http://www.apcert.org/member.html

Teams belonging to these lists have gone through some review or accreditation process before being accepted into the related organization. Because of this, we will refer to the teams on these lists as "registered" teams, as they are recognized as established teams.

#### 3.1.1 The Growth of FIRST Teams

Since 1991, through a steady influx of new teams, FIRST has grown today to include 151 members. Figure 4 shows this increase, as well as the geographical breakdown of FIRST teams between Asia and the Pacific, Europe, North America (Canada and the United States), and Latin America. As of August 2003 there were no FIRST members from Africa. 151

38 CMU/SEI-2003-TR-001

٠

Please note that FIRST team data is only through August 2003.

We only consider the teams that are still active as of August 2003. As previously stated, in 1990 eleven teams started the international network, but only five of them are still active.

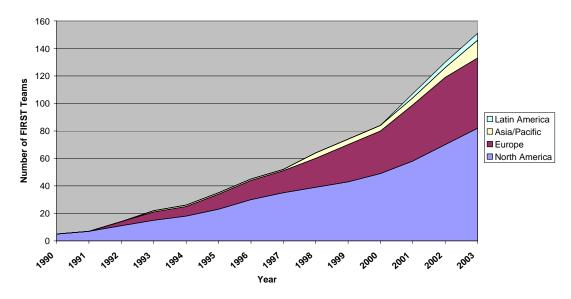


Figure 4: Growth of FIRST Teams since 1990

As of August 2003, the actual number of FIRST teams, broken down by region, was

- Asia/Pacific: 13
- Latin America (South America, Central America, and Mexico): 5
- Europe: 51
- North America (Canada and the United States): 82

As can be seen in the chart above, North America has had a continuing increase in the number of teams over the years. Beginning in 2000, there was a sharper increase in the number of European teams. Most Asia/Pacific teams joined FIRST in or after 1997-1998. The majority of the Latin American teams joined FIRST beginning in 2001.

# 3.1.2 Growth in European CSIRTs

Another set of teams for which we have good statistical data is the European teams. This is because the Trusted Introducer has created a directory of all known European teams, <sup>52</sup> whether they are FIRST members, Trusted Introducer members, or not in either group. This does not mean that every team in Europe has been identified; there are probably many local teams that have not publicly announced themselves.

<sup>52 &</sup>lt; http://www.ti.terena.nl/teams/>

Table 4 combines the total number of European teams who are FIRST members with non-FIRST members identified in the European CSIRT directory. This information is collected through August of 2003.

Table 4: Total Registered European CSIRTs

Year	European FIRST Members	European Non- FIRST Members	Total for Europe
2000	31	22	53
2001	41	28	69
2002	48	28	76
2003	51	33	84

Looking at the numbers, it is clear that the number of non-FIRST teams in Europe is still considerable, approximately one third of the total registered European teams. It also seems a fairly stable number over the past few years. The larger growth in European FIRST teams indicates that it is attractive to become a FIRST member once a team is established.

### 3.1.3 Total Registered CSIRTs

As previously discussed, registered CSIRTs are considered those who have gone through some accreditation process and registered with FIRST, APCERT, or the Trusted Introducer.

Table 5 and Figure 5, which list the total registered teams broken down by geographic region from 1990 through August 2003, show that the biggest growth in CSIRT development and team establishment has been in Europe and North America (Canada and the United States). This is not surprising, as the initial CSIRTs were all in the U.S., with Europe being the next area to establish teams.

Table 5: Geographical Distribution of Registered CSIRTs

Year	North America	Europo	Asia/ Pacific	Latin America	Total
rear	America	Europe	Pacific	America	Total
1990	5	0	0	0	5
1991	7	0	0	0	7
1992	11	3	0	0	14
1993	15	6	1	0	22
1994	18	9	1	0	28
1995	23	14	1	0	38
1996	30	17	1	0	48
1997	35	19	1	0	55
1998	39	24	4	0	67
1999	43	30	6	0	79
2000	49	53	7	0	109
2001	58	70	9	3	140
2002	66	76	12	4	158
2003	82	84	17	5	188

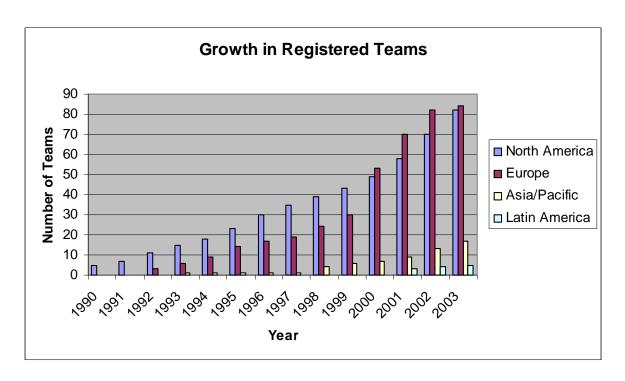


Figure 5: Growth in Registered Teams by Geographic Distribution

In looking at the growth of teams each year, it can also be seen that the most significant growth has occurred in the last four years, as the total number of registered teams doubled from 79 in 1999 to 158 in 2002.

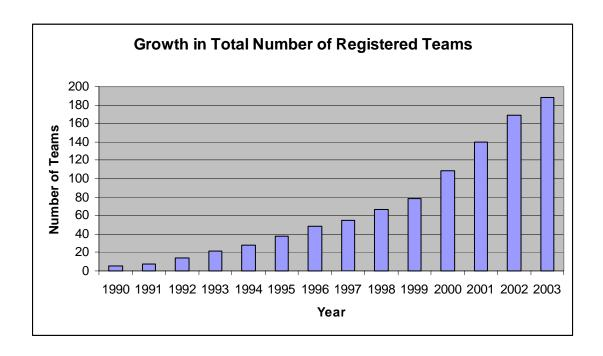


Figure 6: Growth by Year of Total Number of Registered CSIRTs

# 3.1.4 CSIRT Growth by General Category

Figure 7 lists the regional distribution of the registered teams and shows their growth in five general sectors. The five general sector categories are government, research, commercial, national, and other. A "national" team claims a whole nation or country as its constituency and has sufficient proof to show that the team is indeed regarded by that country as a CSIRT for that constituency. Some national teams are government funded. Others are an outgrowth of a research network that has expanded from handling incidents for just that network to handling them for a whole country.<sup>53</sup>

42 CMU/SEI-2003-TR-001

\_

We applied these categories to the teams ourselves and therefore might have made a mistake in assignment, but the trend information is still correct. This analysis was done to look only at general trends.

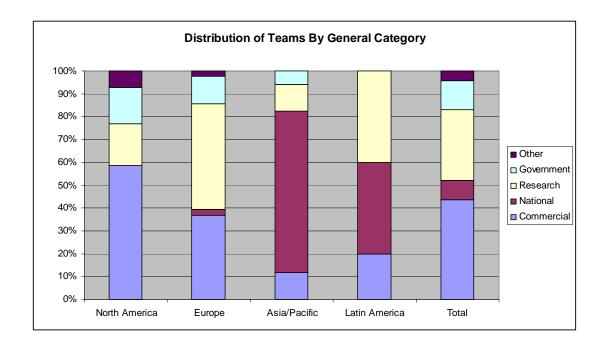


Figure 7: Sector Distribution of Registered CSIRTs by Geographic Area

Figure 7 shows some interesting but not unexpected trends:

- In North America (Canada and the United States) we see a majority of commercial teams and a lower number of research-oriented teams.
- In Europe, the relationship between commercial and research teams is just the opposite.
  This is a historic trend, as nearly all European countries have national research networks
  and these organizations have been the early adopters since 1992. Over the years these research-oriented CSIRTs were responsible for raising the awareness of ISPs and other
  commercial organizations, which then established their own teams.
- In the Asia Pacific region, the majority of the "registered" teams are national teams, most or all of them funded by the corresponding national government.
- In Latin America the low number of teams precludes identifying any clear emerging trends, although we see evidence of research, commercial, and national teams in existence. We expect that this diversity will continue.

In Table 6 we categorize the large number of teams in North America and Europe by more detailed sectors.

Table 6: North American and European CSIRTs by Subcategory

Subcategory	North America	Europe
Banking and Finance	8	4
Managed Security Service Provider <sup>54</sup>	15	8
Commercial	12	5
Vendor	10	1
ISP	3	13
National	0	2
Research Network	1	28
Research Organization	2	2
University	12	9
Military	5	2
Government	8	8
Health	2	1
Individuals	4	1
Total	82	84

The following observations can be made about this data:

- Not surprisingly, most vendor teams are located in the U.S., or at least that is where their development group and product security teams are located.
- While many more managed security service providers and commercial companies have a team in North America, most of the ISP teams are in Europe.
- As previously stated, Europe is characterized by the many national research network teams, but it is interesting that a similar number of universities in North America and Europe have their own teams established.

44 CMU/SEI-2003-TR-001

\_

These are sometimes called "managed service providers."

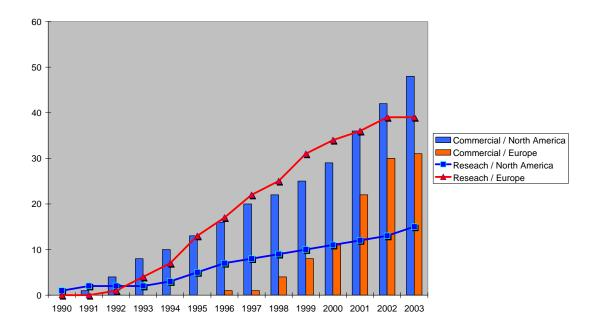


Figure 8: Differentiation of Trends in North America and Europe

Figure 8 shows the following trends:<sup>55</sup>

- The growth rate of research-oriented teams in Europe is decreasing. This is because many
  of the research networks and large universities already have their own teams and the
  smaller universities do not seem to have the need to create such a team. The growth that
  did occur was due to the remaining larger universities establishing teams when they realized the need.
- The growth rate of commercial teams in Europe has begun to exceed that of research teams in Europe, while the number of research teams and commercial teams has steadily increased in North America. The number of commercial teams in North America is still four times that of the number of research teams.
- It appears from the data available for registered teams that the increase in the number of teams in North America is primarily due to the growth of commercial teams, while the increase in the number of teams in Europe was initially due to the establishment of research network teams and is now primarily due to the growth of commercial teams.

Keep in mind that the numbers for North America are based on the registered teams and that the real numbers might be higher by 40 to 50 percent. Since we assume that the increase would be equally proportional for each category and subcategory, our further conclusion seems to be in keeping with these trends, but should be taken with some caution.

#### 3.1.5 Other Trends

Other trends we have observed include the growth of teams in particular sectors. The CERT/CC has seen over the past few years a marked increase in the number of teams from banking and finance, insurance, law enforcement, and critical infrastructures such as power and energy, transportation, and information and communications. There has also been an increased interest in creating CSIRTs for federal government agencies, U.S. state governments, and national teams for countries in all areas of the world. Figure 9 shows the breakdown by sector of organizations that have attended CERT/CC CSIRT courses from 2000-2002.

In the past seven years we have seen another trend as incident response services have become offered, along with a range of security services, by consulting or managed security service providers (MSSP). As more and more organizations require such support, they now have a choice of creating their own team or hiring a team with the skills and experience to do the job. Table 6 shows that as of August 2002, there were approximately 23 MSSP CSIRTs that were either members of FIRST or the European CSIRTs Directory. The first registered MSSP CSIRTs were in 1996. Since that time one or two have been added every year, with a large increase in 2001.

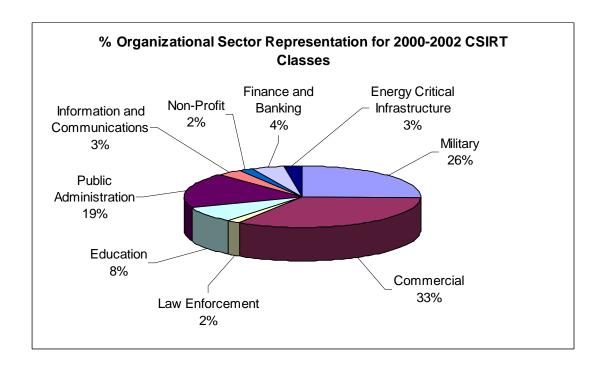


Figure 9: Organizational Sector Representation for 2000–2002 CERT/CC CSIRT Classes

Another good example of the large number of teams that exist but are not registered comes from work that is done by CERTCC-KR. This team works with a group of 200+ established CSIRTs in Korea through an initiative called "CONCERT." These teams come from universi-

ties, ISPs, security companies, and other public and private organizations. These types of public-private coordination efforts are becoming popular in various countries around the globe.

### 3.1.6 The Spread of CSIRTs

Most descriptions about how CSIRTs are formed come from anecdotal information based on our experience and the experiences of other teams. Here are some observations concerning how new teams are supported and the changes we have seen in how this support has been provided.

### 3.1.6.1 Support from Existing Teams

The history of CSIRTs, while only covering 15 years, has shown that existing teams provide a tremendous amount of support to new teams as they are being established. This support involves sharing of policies and procedures, provision of training, and sponsorship for membership in organizations such as FIRST. An example of this support and how it has helped promote the establishment of more teams can be seen in Figure 10. This figure shows the interactions between various types of teams that sponsored another team, and how this trend carries on as those teams in turn sponsor other teams. Although team names are not mentioned, the figure is based on actual data, and is an illustration of how FIRST sponsorship has worked.

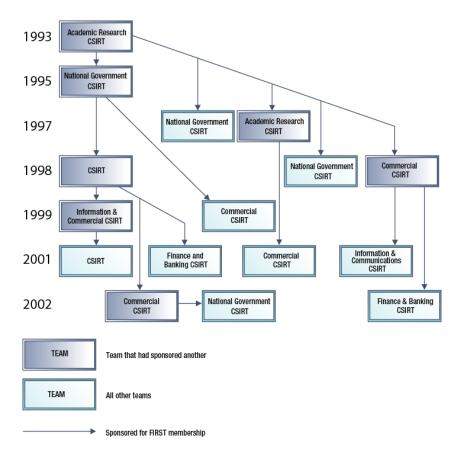


Figure 10: Example of Team Sponsorship and Propagation of CSIRTs

Newly forming teams have benefited from site visits to established team sites; reviewing other teams' web sites, incident reporting forms, and guidelines; and networking at conferences such as the annual FIRST conference or meetings such as those regularly held by the TF-CSIRT. Many teams are quite willing to receive visitors and share their experiences in establishing their own team. They are also generally very supportive. In addition, many existing teams still consider it important for their day-to-day function to meet other teams, as any interaction with those teams will be easier once they have established contact. Such meetings help teams gain a better understanding of each other and establish a means of communication.

As mentioned in Section 1.7, "About the Literature Search," many teams have also made articles and publications available about their process for establishing their team. These documents help new teams have an idea of a process to follow and also help teams avoid pitfalls and be aware of issues that will need to be addressed. Prior to 1998—the year the first edition of the CERT/CC *Handbook for CSIRTs* [West-Brown 03] was published—no comprehensive document was available for interested organizations to learn about the challenges and tasks

associated with establishing a CSIRT.<sup>56</sup> Today there are many articles and books available to help teams get established and sustain and improve their operations.

#### 3.1.6.2 Movement of Personnel

Over the years we have seen a growing demand for personnel with skills in establishing and managing a CSIRT. We have also seen a shift of personnel as those with that experience move on to new teams or to consulting services that specialize in CSIRT setup. Movement of personnel between teams is another way to spread incident handling knowledge. In addition, experienced teams and key personnel have started to deliver training and tutorials on establishing and managing a team and on incident handling and forensic analysis.<sup>57</sup>

As the need for more staff trained in security issues and incident response has become apparent, more post-secondary education institutions have established programs in information assurance and computer security. This has provided a needed supply of people who are trained to understand and handle incidents. This is discussed in more depth in Section 3.6, "Training and Certification."

# 3.2 CSIRT Organizational Structure

Organizational structure refers to how a CSIRT is set up or organized to do business. This includes who the CSIRT is providing service for, along with what goals, objectives, and functions the CSIRT has. It also includes the CSIRT's place in the organization, which includes who the CSIRT reports to in the management hierarchy and what department or group the CSIRT is located in. It can also include what authority the CSIRT has. To gather information on the state of the practice of CSIRTs concerning these organizational issues, we asked various CSIRTs to tell us this information by participating in the pilot CSIRT Organizational Survey, which is discussed in Section 1.6, "About the Survey."

# 3.2.1 Constituency

Within the incident response community, the *constituency* generally refers to the individuals or organizations that are served by the CSIRT. These constituent members share some type of specific characteristics (network, sector, location, agency, etc.) and are identified as employees, customers, subscribers, clients, or even information consumers. The constituency itself can be a number of different entities, such as single departments within an organization, a university, a company, government or military agency, national or international corporations,

CMU/SEI-2003-TR-001 49

Certainly there were already papers that highlighted specific issues, but there was no single document that covered the whole breadth of information related to creating and operating a new team.

Available training is described in Section 3.6 and in Appendix C.

service providers, or nation states [West-Brown 03]. Whomever it serves, the CSIRT must clearly identify the constituency to ensure that they are providing services to appropriate individuals.

The majority (86%) of the CSIRTs participating in the CSIRT Organizational Survey stated that they did have an identified constituency. Some of the new and developing teams stated that they were still in the process of identifying their constituency.

The types of constituencies identified by the survey participants are shown in Figure 11.

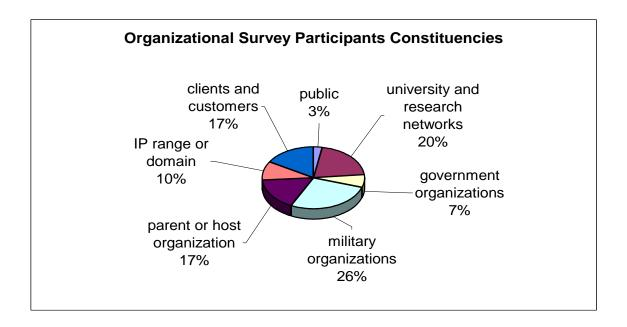


Figure 11: Constituencies of Survey Participants

As would be expected, the educational sector CSIRTs identified their parent research network or university as their constituency. The military CSIRTs identified other areas of the military or specific military departments, and the information and communication CSIRTs identified their customers or supported IP ranges and domains as their constituency. The non-profit CSIRTs identified the public or their host organization as their constituency.

It should be pointed out that a CSIRT does not just interact with its constituency. A CSIRT may also communicate with other CSIRT teams and security experts, individuals outside of the CSIRT who are reporting problems, representatives from law enforcement, or vendors. Many CSIRTs, if time permits and if their policies allow, will try to help those outside of their constituency when reporting problems. But the constituency is the formal group that the CSIRT provides service for according to its mission.

#### 3.2.2 Mission

Because of the wide variety of CSIRTs and the diverse constituencies they serve, there is no one standard mission that all teams proclaim. The majority of the CSIRTs participating in our survey stated that they have an identified mission statement and included that statement or an approximation. Most mission statements included references to

- protecting and maintaining the security of constituent systems
- managing and coordinating incident response activities
- minimizing damage in the event of a security incident
- educating the constituency on security issues and best practices

Many teams define their mission on their main web page and in literature describing their services. Mission statements can easily be found for a large number of national and coordinating CSIRTs. It is more difficult to find mission statements for MSSP CSIRTs, as their web pages are devoted to the types of services that clients can purchase.

An example of a national CSIRT mission can be seen on SingCERT's "About SingCERT" page [SingCERT 03]:

"Mission

One Point of Trusted Contact

Facilitate Security Threats Resolution

Increase National Competency in IT Security"

The roles and responsibilities of the team, the mission and goals that it has, and how the team will operate must be identified and refined as the CSIRT is being planned and developed. One thing we have also learned is that teams evolve over time. Effective CSIRTs must be able to adapt to changes in funding, mission, constituency, management, or staffing. This has happened to a number of teams, including the CERT/CC, AusCERT, and DFN-CERT, to mention a few.

# 3.2.3 Organizational Placement of the CSIRT

There is no clear standard or consistent placement or location of a CSIRT within the organizational reporting structure of a host or parent organization. Current teams are positioned across a wide range of departments, including the information technology (IT) department, security department, and even the audit or compliance department. A CSIRT can also be its own department not located within any other area. It is difficult to determine where a team is located in the organization without looking at an organization chart or asking the team. For MSSP CSIRTs, you may be able to find the division the service is located in by looking at

their web pages. This may also be true for university or research networks. But for local and commercial teams, that information is not usually available.

There is also no standard manager to which a CSIRT reports. The title of the manager often relates to the department in which the CSIRT is located and the title that department's manager has been given, such as "Head of Network Services" or "Director of Telecommunications." Depending on who you talk to in the CSIRT community, you will get a variety of answers to the question "To whom should a CSIRT report?" Some will say they should report to the CIO, others to the CSO, and others to the head of audit or the compliance divisions.

To find out more information, we asked in our survey where CSIRTs were organizationally located and to whom they reported. Participants in the CSIRT Organizational Survey cited the IT department 41% of the time as their location in the hierarchical structure of their parent or host organization.<sup>58</sup> The next most frequently cited location (24%) was for CSIRTs that are separate groups outside of any existing department.

Looking at the survey data for the sector in which a CSIRT is located and its organizational placement, the following trends can be observed:<sup>59</sup>

- The majority of the military CSIRTs were located within the IT department.
- Almost all participating educational sector CSIRTs were located in the IT department of the parent university or research network.

There were no other correlations based on sector.

### 3.2.3.1 To Whom the CSIRT Reports

The survey data also showed no clear or consistent reporting structure for CSIRTs.

- 38% of the participating CSIRTs stated that they report to someone other than the CIO,
   IT manager, CSIRT manager, or security manager. Most of the teams identified an organizational department or manager to whom the team reports.
- 31% stated that they report to the CIO.
- The only correlation between the sector and the reporting structure was in the banking and finance sector, where all participating teams reported to the CIO. Across the other sectors, the teams reported to various other managers.

52 CMU/SEI-2003-TR-001

٠

In an informal survey of 14 CSIRTs done by the CERT CSIRT Development Team in 2000, the majority of the teams also identified this location as the department in which the CSIRT was positioned.

See page 16 for a list of all sectors used in the survey.

#### 3.2.3.2 Organizational Model

The various organizational models for CSIRTs are described in Section 2.2, "Types of CSIRTs." The last part of that section details the categories used in the survey.

The largest number of participating CSIRTS (34%) identified the centralized CSIRT model as their current organizational model.<sup>60</sup> This type of team is situated in one location and usually performs CSIRT work 100% of the time. The rest of the teams were fairly evenly distributed across the following categories: ad hoc team (13%), coordination center (13%), combined team (17%) and distributed part-time team (21%).

The only correlation between sector and team model in the survey data was in the information and communication sector, where most participating CSIRTs identified themselves as having some type of distributed team, whether it was ad hoc, dedicated distributed, or combined. There was no other correlation in the data collected between what sector the CSIRT was located in and what type of CSIRT model the team had.

## 3.2.4 CSIRT Authority

"Authority" describes the control that the CSIRT has over its own actions and the actions of its constituents related to computer security and incident response. Authority is the basic relationship the CSIRT has to the organization it serves.

According to the *Handbook for CSIRTs*, there are three levels of authority or relationships that a CSIRT can have with its constituency [West-Brown 03]:

- Full authority: The CSIRT can make decisions, without management approval, to direct response and recovery actions. For example, a CSIRT with full authority would be able to tell a system administrator to disconnect a system from the network during an intruder attack.
- Shared authority: The CSIRT participates in the decision process regarding what actions
  to take during a computer security incident, but can only influence, not make, the decision.
- No authority: The CSIRT cannot make any decisions or take any actions on its own. The
  CSIRT can only act as an advisor to an organization, providing suggestions, mitigation
  strategies, or recommendations. The CSIRT cannot enforce any actions. For example, the
  CERT/CC is a CSIRT that has no authority over its constituency, which is the Internet
  community.

See Table 2 for descriptions of team models.

A CSIRT, due to its position, may also be able to exert pressure on the constituent to take a specific action. An ISP, for example, may be able to force its constituents to take a specific action or face discontinuation of Internet services [West-Brown 03].

When CSIRT organizations first began to form, most of them had "no authority." These were mostly national CSIRTs, university or research CSIRTs, and coordinating CSIRTs. Over time as more commercial and local teams were established, these types of teams required more authority to perform their work. We see today that many commercial, educational, and military teams have full or shared authority over their constituency systems.

The most frequent type of authority cited by the CSIRTs participating in the survey was full authority (34%); this crossed the various sectors and categories of CSIRTs. Others identified that they had no authority (24%) or shared authority (24%).

The only correlation with sector and CSIRT authority was that all participating non-profit CSIRTs stated that they had no authority. No correlations were identified between the CSIRT model and the assigned CSIRT authority.

# 3.3 Funding and Costs

One question we have been asked quite frequently is "How much does it cost to start and operate a CSIRT?" Unfortunately, the answer is not easy; there is no one figure that can be given for what a CSIRT will cost to set up and operate. There is also not much literature on this topic, and what is available is generally anecdotal rather than quantitative in nature.

The costs for setting up a team depend on the circumstances and environment in which the team is established. An internal team that is distributed may not need additional salary or equipment costs while a new team being set up in its own department will incur many more costs. CSIRT costs will include not only start-up costs (software, computing equipment, capital furniture expenditures, supplies, Internet domain registration fees, facilities costs, phones, fax machines) but also personnel costs (salaries and benefits). Once the CSIRT is operational, there will be continuing sustainment costs, both for operational expenditures (ongoing facilities maintenance, support of equipment, upgrades, supplies, travel) and personnel costs (raises, professional development and training).

In this section we look at the ways CSIRTs are funded today and the types of budgets they have, and then discuss issues in determining the cost of incidents.

## 3.3.1 Funding Strategies

Several strategies exist for funding a CSIRT. They are listed in Table 7.

Table 7: CSIRT Funding Strategies

Strategy	Description	Example
Membership subscriptions	time-based subscription fees for delivery of a range of services	AusCERT has a membership subscription [AusCERT 03]
contract services or fee-based services	payment for services as delivered	CanCERT provides for-fee services, MyCERT, at one time had for-fee services [CanCERT 03, MyCERT 03]
government sponsorship	a government department funds the CSIRT	FedCIRC is sponsored by the U.S. government
academic or research sponsor- ship	a university or research network funds the CSIRT	CERT-NL is sponsored by the SURFnet research networks [CERT-NL 03]
parent organiza- tion funding	a parent organization establishes and funds the CSIRT	local teams such as those created by Siemens or MCI WorldCom [FIRST 03]
consortium sponsorship	group of organizations, government entities, universities, etc. pool funding	
a combination of the above	for example, funding is provided through government funding and private contract	CERT/CC is funded by government and private sponsorship

CSIRTs are most often funded by a parent organization, whether it is a university, commercial organization, military organization, or government entity.

This was supported from the data collected in the CSIRT Organizational Survey, where 55% of the participating teams identified their funding as coming from their parent organization and 45% said their funding came from the government. Only a few of the CSIRTs' funding came from more than one category. Only a small number of CSIRTs indicated that they charged fees for their services (10%). We of course would expect that MSSP CSIRTs would be one type of team that charged fees for their services. However, there are other teams that also charge. Some teams provide a set of public services and then a higher level of service can be acquired through some form of contracted services. CanCERT, for example, is an MSSP that has a set of public services and has additional services that can be purchased. The public services include international coordination and limited incident response [CanCERT 03]. The client services include alerts and advisories, help desk, and informational resources.

Malaysia Computer Emergency Response Team (MyCERT) is not an MSSP but at one time it offered some services for free and additional or special services for a fee<sup>61</sup> [MyCERT 03].

One of the biggest problems faced by CSIRTs is the ability to obtain and maintain funding. In the book Incident Response, Kenneth van Wyk and Richard Forno point out that it can be very difficult to get sufficient funding for the team because "information security, in general, plays a supporting role...security functions are not revenue-generators, they are revenue consumers." As a result, many organizations are challenged to find ways to make a business case for funding. The authors also suggests being "aggressive, assertive, and confident" in presenting a funding case to management. CSIRTs might also consider diverse mechanisms to obtain funding—levying a tax on business units or charging a fee for services [van Wyk 01]. Another idea to save costs is to start with an ad hoc team, one that is pulled together to handle an incident. The composition of the ad hoc team comes from other parts of the organization. Staff that perform job functions related to IT maintenance and security are also assigned incident response tasks. For such a model to work successfully, however, just making staff assignments isn't enough to have a good response capability; staff, management, and the constituency need to understand that incident response takes priority over other tasks. If this is not handled correctly it will cost the organization more by having an inadequate and possibly incomplete response.

## 3.3.2 Budgets

CSIRT budgets are as diverse as the types of teams. Factors influencing budget costs include the type of industry sector the CSIRT is in (which can influence salary costs), the number of services to be offered, and the assistance provided by other areas of the organization (which could cut down on the amount of staff and resources needed).

Survey participants were asked to identify what budget range most closely fit their CSIRT budget (including salary costs). The categories used were as follows:

- Under \$50,000 USD
- Between \$50,000 and \$100,000 USD
- Between \$100,000 and \$500,000 USD
- Between \$500,000 and \$1,000,000 USD
- Between \$1,000,000 and \$2,500,000 USD
- Between \$2,500,000 and \$5,000,000 USD
- Above \$5,000,000 USD

56 CMU/SEI-2003-TR-001

-

According to their current web site, MyCERT no longer offers these special services. This information came from their web site in 2002.

**CSIRT Budget Ranges** Between \$50.000 Between \$100,000 Under \$50,000 and \$100,000 and \$500.000 10% \$5,000,000 and 15% 25% above 7% Between \$2,500,000 and \$5,000,000 3% Between Between \$500,000 \$1,000,000 and and \$1,000,000 \$2,500,000

15%

Figure 12 shows the breakdown of budgets indicated by the survey participants.

Figure 12: Budget Ranges for CSIRT Organizational Survey Participants

The 7% that said their budgets were above \$5,000,000 were all military CSIRTs. The majority of the remaining CSIRTs identified their budgets as ranging between \$500,000 and \$1,000,000 (25%) and between \$100,000 and \$500,000 (25%). Therefore, 50% of the participating CSIRTs indicated that their budgets were between \$100,000 and \$1,000,000. Educational and non-profit CSIRTs, as expected, had the lowest budgets. No other trends by sector were seen.

#### 3.3.3 Staff Costs

25%

In the Internet Security Systems (ISS) white paper "Computer Security Incident Response Planning," the amount quoted for security administrators and consultant salary costs (obtained from a January 2001 SysAdmin, Audit, Network, Security [SANS] Security Alert) ranged from approximately \$60,000–\$80,000 per year. This figure applies to those who perform system and network administration. The ISS report also quoted a Gartner estimate that a dedicated two-person incident response team will cost \$251,000 in the first year for capital expenditures, with \$324,000 per year for salaries, benefits, and training. Additionally, Gartner's numbers for external investigation and other forensics services were in the \$100,000 range, for providing specialized skills in the collection and analysis of incident information. External staff undertaking this type of work will generally need more specialized training in

Internet Security Systems. "Computer Security Incident Response Planning, Preparing for the Inevitable." Atlanta, GA, 2001.

data collection, the use of analysis tools and techniques, and knowledge in handling such information to ensure that any potential evidence will be admissible in a court of law. ISS also mentions that it may be difficult (and costly) to hire and retain a cadre of such expert staff even for larger companies; while for smaller organizations the costs would be prohibitive.

#### 3.3.4 The Cost of an Incident

In trying to determine the cost of a team, many organizations try to first determine how much an incident or threat will cost to compare this with the cost of mitigating the incident. To do this, organizations must find a way to quantify the cost of an incident.

#### 3.3.4.1 Incident Cost Analysis and Modeling Project (ICAMP)

Two studies that were done to determine a process for quantifying the costs of incidents are the "Incident Cost Analysis and Modeling Project (ICAMP) I" [Rezmierski 98] and "Incident Cost Analysis and Modeling Project (ICAMP) II" [Rezmierski 00], which sought to provide a way to measure loss to universities from incidents in computing environments. The 1998 study calculated costs for 30 incidents at a little over \$1 million and provided an estimate of the actual costs for particular IT incidents. It includes sample incident types and templates that can be used by others to calculate incident costs.

The ICAMP II study was designed to provide more information about incident data. This second study gathered information related to incidents and their costs and chose to divide the incidents into two broad types of activities. The first was categorized as "Service Interruptions" and included incidents separated into the following:

- compromised access
- hacker attacks
- insertion of harmful code
- denial of service

The second type of activity included in the data collection was "copyright violations" and they included distribution of illegal software (e.g., MP3 and "warez"). Based on these categories (service interrupts and copyright violations), the study revealed that the average cost for 15 incidents included in the study was just over \$59,000.

A further breakdown resulted in the following costs based on type of incident:

a compromise: \$1,800

harmful code: \$980

denial of service: \$22,350

hacker attacks: \$2,100

• copyright violations: \$340

The authors point out in the second study that the focus was on specific types of incidents that participating schools believed were on the rise. They also stated that they used the "most conservative figures for calculating costs in all cases" [Rezmierski 00].

Another result of the ICAMP studies confirms an observation that the CERT CSIRT Development Team has made: there is a lack of robust database tools to collect, track, and assess the amount of time spent handling and resolving incidents. The ICAMP studies also pointed out that in the university environment there is insufficient staffing to be able to identify the types of incidents that are occurring.

In 1998, David Dittrich used the ICAMP I incident cost model to calculate the costs associated with a large-scale incident affecting multiple hosts at the University of Washington. In a *SecurityFocus* article, Dittrich says "fair and accurate damage estimates can be produced, and with very little work, provided that those doing the work are disciplined and diligent in keeping track of time, at the time of incident response. Unfortunately, this is where the system often breaks down...The need for diligence in collecting time data for every security incident response calls for policies and procedures to be set at the institutional level, and enforced as a regular part of incident handling, in order to have meaningful figures on institutional losses due to security incidents" [Dittrich 02].

He went on to provide information about tracking and calculating these costs:

The fact is, it is rather simple to estimate damage due to security incidents if you know a few simple facts about the personnel who are responding to, or are affected by, the incident. Such information can be ascertained by answering the following questions:

- Who worked on responding to or investigating the incident?
- *How many hours did each of them spend?*
- How many people were prevented from working because of the incident?
- How much productive time did each of them lose?
- How much do you pay each of those people to work for you?
- How much overhead do you pay (insurance, sick leave, etc.) for your employees?

Once you know these facts (and they are all pretty easy to determine), it takes simple mathematics to come up with a pretty accurate damage estimate [Dittrich 98].

Dittrich goes on to say that a big challenge is getting people to keep track of the time they spend on handling incidents (whether that is writing detailed notes in a log book, using time management tools, or other approaches for capturing effort). Dittrich provided an example of how the ICAMP model could be used for tracking a set of incidents.

Table 8: Example of Calculating Incident Costs

Title	Hrs	Cost/Hr (\$)	Total (\$)	-15% (\$)	+15% (\$)
Investigator	37	33.65	1,245.05	1,058.29	1,431.81
Administrator*	3	33.65	100.95	85.81	116.09
Benefits at 28% of salary <sup>63</sup>			348.61	296.32	400.91
Total			1694.61	1440.42	1948.81

<sup>\*</sup>Expected time for system reinstallation

It should be pointed out that the examples above focus on direct costs, but in calculating the total cost of an incident there are many intangible and indirect costs that can be included in the calculation of the cost of an incident. Some of these intangible and indirect costs include loss of reputation; loss of productivity; increase in insurance premiums; and cost of new security measures, software, and configurations. Putting a dollar figure on some of these costs may be difficult, but should be achievable with input from financial and auditing staff.

#### 3.3.4.2 Other Incident Cost Examples

The JANET-CERT team has set up a web page called "Case Studies: The Costs of Incidents." One example they list is a web defacement incident that cost an estimated 6000 pounds sterling. The case study breaks the costs down into staff costs and overall business costs. These costs given did not include any impact on the site's reputation that resulted from the incident. The defacement occurred at a university that taught computer security, but the site said they did not have any way to calculate these types of costs or to determine if this affected any student's decision to attend the school [JANET-CERT 03].

The 2003 Computer Security Institute/Federal Bureau of Investigation (CSI/FBI) Computer Crime and Security Survey indicated that 75% of the survey respondents said they suffered financial losses as a result of computer crimes; however, less than half (47%) were able to

60 CMU/SEI-2003-TR-001

.

When calculating the costs of salary or personnel in the U.S., institutions that pay some form of benefits for their employees will add that benefit cost into their total calculation. So in this example whatever salary cost of a person was attributed to the incident, added to it was a benefit cost that was calculated by taking the amount of the salary dedicated to the time spent handling the incident and then multiplying that by .28 (28%).

quantify the losses. Respondents who did quantify the losses reported a total of \$202M, down 56% from the \$455M reported in the 2002 survey. The 2003 CSI/FBI survey reported the highest amount of (dollar) losses were caused by theft of proprietary information and denial-of-service attacks (total annual losses were about \$70.2B and \$65.6B, respectively). Virus reports amounted to approximately \$27.4B [Richardson 03].

Another survey, the Information Security Breaches Survey 2002 from the United Kingdom's Department of Trade and Industry (DTI), was conducted between November 2001 and mid-January 2002. This survey reported that the costs associated with resolving computer security incidents, as reported from participants in the survey, ranged from a lower limit of less than £10,000 (66% reporting) to an upper limit amounting to more than £500,000 (4% reporting). The average (mean) cost of a serious incident was reported as approximately £30,000 [Potter 02].

The 2002 Australian/Deloitte Touche Tohmatsu/NSW survey was based on 95 responses from public and private sector organizations (from a total of about 500). Their survey sought responses on the following categories of incident activity:

- theft/breach of proprietary or confidential information
- unauthorized privileged access
- financial fraud
- telecommunications fraud
- sabotage of data or networks
- denial-of-service attacks
- degradation of network performance associated with heavy scanning<sup>64</sup>
- wiretapping
- telecom eavesdropping
- virus/worm/Trojan horse infection
- laptop theft
- system penetration by outsider
- unauthorized access to information by insider
- insider abuse of internet access or email

Although not explicitly identified, the scanning referenced in this survey seems to indicate external scanning against a respondent's system(s) based on statements in the survey suggesting that even if organizations have no vulnerabilities to exploit remotely, they still "experienced financial losses due to network degradation associated with hacker scanning tools" [Australia 02].

• insider abuse of internal computer resources [Australia 02]

The Australian Computer Crime & Security Survey for 2003 asked for feedback on these same categories of attacks. The 2003 survey was submitted to 350 public companies in Australia, with responses from 214. The survey results for the annual cost of computer crime for 2003 totaled more than \$11.8 million, 65 double the \$5.7 million reported in the previous year's survey [Australia 03]. The 2002 survey pointed out that some of the respondents' costs reflected only the cost of investigation and recovery. Other losses, such as lost business opportunities, degradation of network performance, and cost of misuse, to mention a few, were difficult to quantify.

Simone Kaplan, in a *CSO Online* article "Criteria for Determining the Cost of a Breach," provides a list that can be used to identify costs associated with a computer security incident [Kaplan 02]:

- system downtime
- people downtime
- hardware and software costs
- consulting fees
- money (salaries/benefits)
- cost of information
- cost of lost business
- incidentals
- legal costs
- cost to company reputation

The Center for Education and Research in Information Assurance and Security (CERIAS) Incident Response Database is an example of an incident tracking system designed to help capture the costs of incidents. It is a web-based system that can be downloaded for free from <a href="https://cirdb.cerias.purdue.edu/website/">https://cirdb.cerias.purdue.edu/website/</a> [CERIAS 03].

# 3.3.5 Making a Case to Management

Whatever the form of the CSIRT capability, much of the literature (see, for example, Mandia, West-Brown, and SANS) makes the point that, to be successful, the team must have senior

62 CMU/SEI-2003-TR-001

Note that the total responding for 2002 was 75 (80%), whereas for 2003 it was 126 (58%).

management support (sometimes called "buy-in"), as illustrated by the quotations included below:

"Our experience shows that, without management approval and support, creating an effective incident response capability can be extremely difficult and problematic."

-- CERT CSIRT Development Team, 2002

"Management and user buy-in are critical to the success [of the team]"

-- Schultz and Shumway [Schultz 02]

"Until you have management buy-in, you'll find it hard to get time, money, and political support for your incident handling activities."

--SANS Computer Security Incident Handling Step-by-Step [SANS 03]

"Any policies, procedures, or incident response teams existing without top-level support usually fail."

- Mandia and Prosise [Mandia 01]

"Without proper support from management... an effective CSIRC is not possible."

-- Wack [Wack 91]

What was true 10 years ago still applies today in the incident response area. There have been a number of situations where a response team was set up as a direct result of activity that occurred. The CERT/CC, for example, was established in November of 1988 as a direct result of the Morris Worm. <sup>66</sup> In 1992, a surge in the number of reported incidents that were being launched from Australia (to overseas sites) resulted in a combined effort from the Queensland University of Technology, Griffith University, and The University of Queensland to seek federal funding to establish an Australian response team. "Although the proposal was rejected by the government, the organizations had such strong convictions that this was needed that they decided to build the capability anyway and looked for ways to fund the activity from their own budgets" [Smith 94, p. 44]. In building their plan, AusCERT (then called SERT) sought guidance and assistance from existing response teams to help them understand what was needed and how to coordinate efforts with other response teams [Smith 94].

<sup>66 &</sup>lt;a href="http://www.cert.org/meet\_cert/meetcertcc.html">http://www.cert.org/meet\_cert/meetcertcc.html</a>

Making the case to management to gather support for building a CSIRT will involve several steps. The need to identify and collect data for both the direct and indirect cost of incidents will be helpful in this regard. Such costs will include, as mentioned before, staff time spent on recovery and on implementing any lessons learned, system downtime, loss of productivity, loss of critical service, any loss of revenue from services and operations that are unavailable, repair costs, value of compromised information, loss of reputation, or an increase in insurance premiums. Other data to gather will include the risks to the organization's information security assets.

Matched against these costs and risks will be the benefits that the CSIRT can provide, including reduction in recovery costs due to more streamlined response processes and better communication channels; the ability to gather and evaluate new threats to the organization's operation; and the ability to provide an enterprise-wide view of not only the security weaknesses but the related response efforts and their implementation. The CSIRT, in essence, becomes one of the providers of business intelligence to the organization.

The CSIRT will also show that it will be able to reduce incident activity and the damage resulting from those incidents that do occur. The CSIRT will need to put a cost on the "loss" avoided and the risk minimized by the work a CSIRT performs. It's generally accepted that a CSIRT will show a business benefit in the long term, when successfully implemented, whether in business efficiency, reduced customer complaints, or enhanced reputation of the parent organization. These types of issues and success stories are needed as part of the overall business case to management. The organization's business continuity plans and risk models, if in place, should be able to be used to support the case for a CSIRT.

In the article by Sarah Scalet entitled "Risk: A Whole New Game," she mentions the increased interest in insurance companies who are offering cyber insurance and the move towards creating actuarial models that map security practices to financial losses (versus guesses at loss figures). Scalet mentions that courts are beginning to apply dollar figures to losses from security breaches as well and that this could have an impact on companies being asked to meet a certain standard of due care [Scalet 02].

The emergence of such legal precedents and standards will be another impetus to organizations to develop incident handling capabilities. These capabilities are beginning to become requirements in various laws and regulations. For example, in the U.S., the Gramm-Leach-Bliley Act of 1999 (GLBA, also known as the Financial Services Modernization Act of 1999) requires financial institutions to not only have customer privacy policies and an information security program, but also a response capability. The European Data Protection regulations require all data controllers to have appropriate technical and procedural means to protect the data they hold. The establishment of a CSIRT or a response capability can be seen as one indicator of a company actively engaging in due care or providing the required procedural response.

One methodology for understanding the information and security needs of an organization is the Operationally Critical Threat, Asset, and Vulnerability Evaluation (OCTAVE)<sup>SM</sup> process. OCTAVE is a risk-based strategic assessment and planning technique for security. OCTAVE is self-directed, meaning that people from an organization assume responsibility for setting the organization's security strategy. Risks to critical assets are used to prioritize areas of improvement and set the security strategy for the organization. The results of such a process can be used to help make a case to management concerning security and response requirements [Alberts 02].<sup>67</sup>

Most in the CSIRT community will agree that to make a case to management you must put issues in terms of management's concerns and language. Risk and damage must be translated into dollars and cents for the organization. This means showing how the CSIRT will help increase productivity, increase cost savings, comply with regulations protect the company's reputation, decrease the threats against company assets, or even enable departments to score well on an audit.

## 3.4 Services

Each CSIRT is different and provides services based on the mission, purpose, and constituency of the team. Some of the services offered relate directly to incident handling, a core service of a CSIRT. Other services, such as security training or audits, only relate indirectly to incident handling, while serving broader organizational security needs. Some services may be provided by other parts of the organization, such as an IT, training, or audit department, instead of the CSIRT, or may even be outsourced. The actual assignment of tasks and responsibilities depends on the structure of the CSIRT's parent or host organization.

These services and a variety of others have been defined in the *List of CSIRT Services* jointly published by the CERT/CC and the TI service and included in *Organizational Models for CSIRTs*. That report and the corresponding list groups CSIRT services into three categories:

- Reactive services. These services are triggered by an event or request, such as a report of
  a compromised host, wide-spreading malicious code, or something that was identified by
  an intrusion detection or network logging system. Reactive services are the core component of incident handling work.
- Proactive services. These services provide assistance and information to help prepare,
  protect, and secure constituent systems in anticipation of future attacks, problems, or
  events. Performance of these services will directly reduce the number of incidents in the
  future. These services are ongoing, rather than being triggered by a direct event or request.

CMU/SEI-2003-TR-001 65

-

OCTAVE is a service mark of Carnegie Mellon University.

For information on OCTAVE publications, see < <a href="http://www.cert.org/octave/pubs.html">http://www.cert.org/octave/pubs.html</a>>.

• Security quality management services. These services augment existing and already well-established services that are independent of incident handling and traditionally have been performed by other areas of an organization such as the IT, audit, or training department. If the CSIRT performs or assists with these services, the CSIRT's point of view and expertise can provide insight to help improve the overall security of the organization and identify risks, threats, and system weaknesses. These services are generally proactive in nature but contribute indirectly, rather than directly, to a reduction in the number of incidents.

Table 9 provides a high level overview of the various CSIRT services within each of the above categories as outlined in *Organizational Models for CSIRTs* and the corresponding CSIRT Services List. The services listed in Table 9 are defined and explained in detail in the CSIRT Services list available at <a href="http://www.cert.org/csirts/services.html">http://www.cert.org/csirts/services.html</a>.

Table 9: CSIRT Services by Category



As illustrated in Table 9, there are many different types of services that a CSIRT can provide. In reviewing the service offerings from different CSIRTs, it can be seen that there is not one set combination of functions or services that a CSIRT provides. However, to be considered a CSIRT, a team must provide some form of incident handling service.

Incident handling includes three functions: receiving incident reports, performing incident analysis, and performing incident response. These translate into four basic services: incident analysis, incident response on-site, incident response support, and incident response coordination. The various types of "incident response" services indicate the wide variety of "responses" different types of CSIRTs choose to provide. Some teams actually perform repair

and recovery operations (incident response on-site). Others provide technical advice and recommendations through phone, email, and documentation (incident response support). And others facilitate the exchange of incident data, response and mitigation strategies (incident response coordination). Incident Analysis is not only the technical analysis of the incident report but also includes sub-services such as forensics evidence gathering and tracking and tracing intruders. These two functions are sub-services because not all CSIRTs perform these types of analysis.

In talking with and observing various teams, it can be seen that most teams perform incident handling in some form. What that incident response work is varies from team to team. Some teams spend their day reviewing intrusion detection system (IDS) logs. When they see an alert or abnormal network traffic their response is to pass that alert on to another part of the organization to handle. Other teams may spend their day watching IDS logs but when an alert goes off, they send someone to analyze and investigate and determine the response. Still other teams may do no IDS monitoring and instead staff a help desk to receive and handle security incident reports. When they receive reports they may go to the affected machine to perform diagnostic procedures and forensic analysis to determine what is wrong and capture any necessary evidence. Other teams that coordinate incident response activities may rarely analyze a system, but instead make sure information about ongoing threats and attacks are published to the constituency, so the constituency can take the appropriate steps to protect themselves.

As we reviewed the literature, we found that the descriptions and identification of the range of services a CSIRT can provide is very similar, although these are discussed at various levels depending on the focus of the publication (e.g., management perspective versus technical). It should also be noted that often different authors refer to these services with slightly different names.

To find out what types of services current teams are offering, we asked participants in the CSIRT Organizational Survey<sup>68</sup> to indicate which services they currently provide. The most frequently reported service was, of course, incident handling (97%). Those who said they did not perform incident handling were military coordination centers. The next most frequently offered services were

- publish advisories or alerts (72%)<sup>69</sup>
- perform security policy development (72%)

CMU/SEI-2003-TR-001 67

٠

As the new CSIRT Services document was not complete when the survey was created, the list of services on the survey was only a subset of the new services list.

In creating the pilot survey we did not distinguish between writing advisories or forwarding advisories written by others. We included both in this service. In any future surveys we may choose to make a distinction.

- perform artifact analysis (66%)
- perform virus handling (66%)
- provide and answer a hotline (62%)
- monitor IDS (62%)
- produce technical documents (62%)
- do training or security awareness (59%)
- perform some type of technology watch or monitoring service (55%)
- perform forensic evidence collection (55%)
- track and trace intruders (52%)
- pursue legal investigations (44%)

The least offered services were

- penetration testing (17%)
- security configuration administration (24%)

The other least offered services were

- vulnerability handling (41%)
- vulnerability assessments (28%)
- vulnerability scanning (31%)
- doing security product development (34%)
- monitoring network and system logs (38%)

Profiling of the teams by organizational location and services provided the following results:<sup>70</sup>

- When the CSIRT is its own department, only 14% perform penetration testing or vulnerability assessments. Less than half perform forensic evidence collection, tracking and tracing intruders, and legal investigations.
- When the CSIRT is located within the IT department, 100% perform incident handling and IDS monitoring. 92% produced advisories and 83% perform artifact analysis, virus handling, and security policy development.
- When the CSIRT is located within the security team, 75% perform forensic evidence collection, pursue legal investigations, and provide a hotline service and a technical watch service. 25% perform penetration testing, vulnerability scanning, vulnerability assess-

68 CMU/SEI-2003-TR-001

\_

Any services not mentioned were only listed by a small number of the teams.

ments, or training. None perform security configuration administration, IDS monitoring, or system and network monitoring.

Profiling of the teams by sector and services provided the following results:

- Banking and finance: CSIRTs: 100% perform incident handling, artifact analysis, virus handling, IDS monitoring, technical document development, security policy development, forensic evidence collection, tracking and tracing of intruders, and legal investigations.
- Education: CSIRTs: 100% perform incident handling and IDS monitoring; 83% perform artifact analysis, virus handling, advisory production, security policy development, training, and forensic evidence collection.
- Information and communication: CSIRTs: 100% perform incident handling and forensics analysis; 75% perform a technology watch service, produce advisories, perform security policy development, track and trace intruders, and pursue legal investigations.
- Military CSIRTs: 88% perform incident handling, 75% produce advisories and perform virus handling, and 63% provide a hotline service. None of the military teams participating in the survey provide penetration testing and only 22% perform vulnerability scanning, assessments, or forensic evidence collection.
- Other commercial CSIRTs: 100% perform incident handling, virus handling, network and system monitoring, technology watch, security policy development, and security product development and produce advisories.
- Non-profit CSIRTs: 66% provide training, technical document development, advisory
  publication, and a hotline service. None perform penetration testing, vulnerability scanning, security configuration administration, or legal investigations.

Profiling of the teams by CSIRT model and services produced the following results:

- Ad hoc teams: 100% perform incident handling; 75% perform virus handling. None perform penetration testing, vulnerability scanning, vulnerability assessments, or security configuration administration. Only 25% perform a technology watch service or monitor IDS. This seems fitting with the nature of such teams not to be involved in proactive or security quality management services.
- Coordination centers: 100% perform incident handling, technology watch services, advisory production, technical document production, security policy development, and tracking and tracing intruders. This seems to fit with the focus on coordination and being proactive.
- Centralized CSIRTs: 90% perform incident handling; 80% perform advisory production and virus handling. Only 10% perform penetration testing.
- Combined teams: 100% perform incident handling and artifact analysis; 80% perform security policy development.

- Distributed dedicated CSIRTs: 100% perform incident handling, security policy development, and forensic evidence collection; 66% provide a hotline service and an advisory publication service, produce technical documents, provide training, track and trace intruders, and perform vulnerability assessments. None perform penetration testing and security configuration administration.
- Distributed part-time CSIRTs: 100% provide incident handling, IDS monitoring, and security policy development; 75% monitor systems and networks, produce advisories, and publish technical documents.

#### Other general trends:

- All (100%) of those who stated that they perform penetration testing also stated that they perform vulnerability scanning services.<sup>71</sup>
- 80% of the teams performing penetration testing identified themselves as a centralized, dedicated, or combined team.
- No military, banking and finance, or non-profit CSIRT participating in the survey performs penetration testing.<sup>72</sup>
- Of those teams performing legal investigations, 92% also perform forensic evidence collection and 85% also perform both tracking and tracing and artifact analysis.
- All of those teams who stated that they provide a vulnerability assessment service also perform forensic evidence collection and security policy development.
- 86% of those who provide vulnerability assessments also produce advisories.
- The largest number of those doing artifact analysis work are located in a centralized or combined team (32%).
- 94% of the teams performing tracking and tracing also perform artifact analysis.
- 90% of the teams performing security product development services also provide training, publish advisories, and perform security policy development. The majority of those who performed security product development services were centralized teams, combined teams, or centralized coordination centers. Only 25% of the ad hoc teams perform security product development services.
- Of the teams performing security configurations, all were either located in the IT department or the CSIRT was its own department. 86% of those performing this service were a combined or centralized team. 86% of those performing this service also monitored IDS. None of the ad hoc teams perform security configurations or IDS monitoring.

70 CMU/SEI-2003-TR-001

-

It should be pointed out that this was the trend we saw in the responses to the CSIRT survey. In talking with other teams who did not complete the survey, we have seen teams who performed scanning but not penetration testing.

This could mean that a different part of their organization performs this type of activity.

# 3.5 Staffing

The majority of documents we reviewed stress the importance of identifying staff (or a team) that is responsible for handling computer security incidents. This staff may be full time and devoted to incident handling tasks, or it may be ad hoc and pulled together only when an incident occurs.

#### 3.5.1 Staff Size

A question we frequently hear is "How big should my team be?" This is not an easy question to answer, because it depends on a lot of factors. Most people involved in incident handling agree that one person is not enough, but there is no standard number concerning how many staff members are needed. This depends on the expertise of the staff, the incident workload, and the type of services offered. It also depends on what work related to incident handling and computer security is provided by other parts of the parent or host organization.

Depending on the level of service provided, the size of the team may need to have a minimum number of staff. For example, for a 24x7 service like the hotline, you can begin to estimate how many staff you might need to provide this service. If you have three shifts, you will need at least four to six people to provide a basic hotline service: three to cover the shifts and a backup for each to cover sick time and vacations. Depending on the number of calls that come in, one person for each shift may not be enough. So you may need another three staff members. However, if the hotline staff also performs other tasks, such as technical monitoring, triage, or incident analysis, then even that number of staff may not be enough.

There was one European CSIRT that was staffed with just one person who spent just 20% of his time handling incident reports—for a whole country. While by today's standards this would seem an unlikely model, at that time this "team of one" provided a valuable service to other CSIRTs in the community by acting as a facilitator to distribute incident reports to the appropriate entities.

In looking at the data gathered in the CSIRT Organizational Survey and through our literature review, no specific staffing trends or best practice staffing levels were seen. The survey data showed that

- 31% of participating CSIRTs stated that they had 1–5 full-time staff.
- 31% stated that they had 6–10 dedicated full-time CSIRT staff.
- 21% stated that they had over 10 staff.
- Only one stated that they had over 100 staff and that was a combined military team.
- Even some ad hoc and distributed part-time teams stated that they had some staff devoted to incident handling on a full-time basis.

Not surprisingly, in the majority of cases the teams with the larger staffs had a larger budget. An important question we did not ask in the survey was the size of the constituency and networks supported by each team. This may have provided more useful information to gauge the team size effectiveness. In any future surveys we will ask that question.

Across the board, most CSIRT sectors and models had both full-time and part-time staff.

- 38% of the participating CSIRTs stated that they had 1 to 5 part-time staff working on the team.
- 17% said they had 6 to 11 part-time staff working on the team.
- One team said that they had 100 part-time staff distributed across various sites.
- As would be expected, almost all distributed teams, ad hoc teams, and combined teams
  had part-time staff. However, a few combined teams had only full-time staff. And the majority of the ad hoc and distributed part-time teams had only part-time staff.
- 48% of those with part-time staff said that the staff involved provided the equivalent of work done by 1 to 3 full-time staff.

Smith, in his article "Forming an Incident Response Team," says that the AusCERT team recognized early that the size of a team would have an effect on the overall capabilities of the team. He discusses some approaches for seeking expertise from outside sources and the need for developing trusted contacts. Smith also pointed out that one of the "common attributes between existing CSIRTs [is] that they are under-funded, under-staffed, and overworked." He also suggested that one full-time technical person could comfortably handle one new incident per day (with a maximum of 20 incidents in some type of active state) [Smith 94]. Those, however, were statistics for the AusCERT operation almost 10 years ago. Such statistics may no longer be valid in today's CSIRT environment. The larger numbers of incidents that are being reported today and the sophistication of attacks may mean that an incident handler cannot handle that many incidents at a time. Our survey did not research the number of incidents that can be handled by CSIRT staff, so we have no statistics for comparison today. However, this type of information is being collected as part of the eCSIRT.net initiative in Europe, so in the future we may have some statistics on how long it takes CSIRT staff to handle particular types of incidents.<sup>73</sup>

#### 3.5.2 Staff Positions

Although there is not a standard number of staff for a team, there are some standard, agreed-upon positions that a team might consider. These are described in this section. In addition, Section 4.5 of the *Handbook for CSIRTs* provides additional details concerning staffing issues [West-Brown 03].

72 CMU/SEI-2003-TR-001

-

For more information on eCSIRT.net, see < <a href="http://www.ecsirt.net/">http://www.ecsirt.net/</a>>.

Most of the documents we reviewed described various approaches for constructing or organizing a team, and regardless of the CSIRT model chosen, there were a few roles that all consistently identified as needed:

• team lead (or manager, coordinator, principal investigator, senior technical lead)

The manager, team lead, or coordinator role has the overall responsibility for managing the team and overseeing the handling of incident activities. This person can allocate or request additional resources when needed, and may have budgetary control and authority to take actions within the boundaries of certain predefined conditions (e.g., may be empowered to schedule overtime, have systems disconnected from a network, purchase software or hardware, etc.).

• technical staff (incident handlers, vulnerability or artifact analysts)

The technical staff provides the primary support for incident handling, as well as supporting other CSIRT services<sup>74</sup> that may be provided and for which they have the expertise. Staff can be full-time CSIRT members or may be adjunct members who are approved to work with the CSIRT as needed. These part-time staff may be from other departments or sections of the parent organization or constituency or they may be external security experts who have a working agreement with the CSIRT.

#### first responders

This can include those who handle the first report of an incident, whether they are help desk personnel, CSIRT hotline staff, or some other type of staff.

#### experts

These may be computer security experts, platform specialists, or network administrators who are brought in to provide guidance and advice during an incident, but are not full time members of a team.

• other professional or administrative support staff

The professional support category could include staff from IT, human resources, legal, corporate security, disaster recovery, or public relations departments. It may also include media specialists, criminal investigative staff, and other management contacts that can assist the CSIRT. The other administrative category includes administrative and secretarial staff support (either full-time or part-time staff) who may be called upon to assist during heightened periods of increased incident activity, major events, or other times (holidays, new school semester terms, fiscal/calendar year roll-overs, etc.).

We have also noticed through discussion with other CSIRTs that many teams implement the concept of a core team and an extended team as their model for CSIRT operations. The core team usually consists of first responders and incident and vulnerability analysts. The ex-

See the CSIRT Services list at < <a href="http://www.cert.org/csirts/services.html">http://www.cert.org/csirts/services.html</a>>.

tended team is formed by temporarily adding on other professionals or specialists depending on the type of activity and type of response and analysis required.

The list that follows provides a more detailed sample of the types of staffing and tasks related to positions that might be part of a core and extended CSIRT. A review of the CSIRT literature and discussions with other teams about their organizational structure show that these are common types of positions in CSIRTs. It should be pointed out, however, that not all teams would have all these positions. CSIRT staffing will depend not only on the main mission of a team, but also on the funding and expertise available in the parent organization. It will also depend on what services and capabilities are provided by other parts of the parent organization or constituency.

#### A core team might include

- manager or team lead
  - provides strategic direction
  - enables and facilitates work of team members
  - supervises team
  - represents CSIRT to management and others
  - interviews and hires new team members
- assistant managers, supervisors, or group leaders
  - provides day-to-day operational guidance for team
  - supports strategic direction of assigned functional area
  - supports the team lead as needed
  - provides direction and mentoring to team members
  - assigns tasks and duties
  - participates in interviews with new team members
  - handles management tasks in team lead's absence
- hotline, help desk, or triage staff (can also be referred to as first responders)
  - handle main CSIRT telephone(s) for incident or security reports
  - provide initial assistance, depending on skills
  - undertake initial data entry and the sorting and prioritizing of incoming information

#### incident handlers

- undertake incident analysis, tracking, recording, and response
- coordinate the reactive and proactive guidance that will be provided to the constituency (develop material such as documentation, checklists, best practices, and guidelines)
- disseminate information
- interact with the CSIRT team, external experts, and others (such as sites, media, law enforcement, and legal personnel) as appropriate, by assignment from team lead or other management staff
- undertake technology-watch activities if assigned
- develop appropriate training materials (for CSIRT staff and/or the constituency)
- mentor new CSIRT staff as assigned
- monitor intrusion detection systems, if this service is part of the CSIRT activities

- perform penetration testing, if this service is part of the CSIRT activities
- vulnerability handlers
  - analyze, test, track, and record vulnerability reports and vulnerability artifacts
  - determine exposure of constituency or parent organizational sites
  - research or develop patches and fixes as part of the vulnerability response effort
  - interact with the constituency, the CSIRT, software application developers, external experts (CERT/CC, FedCIRC, vendors) and others (media, law enforcement, or legal personnel) as required
  - disseminate information on vulnerabilities and corresponding fixes, patches, or workarounds

Professional staff that may be asked to work as part of an extended CSIRT include

- platform specialists who assist in analysis and response efforts by providing expertise in supported technologies or operating systems (e.g., UNIX, Windows, mainframes, applications, databases). They may also perform incident handling, vulnerability handling, or infrastructure tasks if needed.
- network or system administrators to administer CSIRT equipment and peripheral devices
  and maintain the infrastructure for CSIRT services. This could include deploying and
  maintaining secure servers, secure email, an incident tracking system and data repository,
  and any other internal systems required by the CSIRT.
- web developers to maintain any CSIRT internal or external web site. The web developers
  would also work in conjunction with CSIRT staff to create new content and corresponding designs for any team web site.
- trainers to develop and deliver curriculum for teaching not only new incident handlers in the CSIRT, but also perhaps to teach constituency members. They may also develop and provide security awareness training to the constituency and any parent organization.
- technical writers to assist and facilitate the CSIRT in the development of publications such as advisories, best practices, or other technical documents
- representatives from the legal department to help develop and review any non-disclosure agreements, outsourcing contracts, or service level agreements. They may also provide guidance regarding liability issues related to ongoing incidents and advise the CSIRT regarding any laws or regulations with which the organization and the team must comply.
- representatives from human resources to develop policies and procedures for removing internal employees found engaging in unauthorized or illegal computer activity. They may also help implement security training within the constituency and help develop job descriptions and interview processes for finding and hiring CSIRT staff.
- representatives from public or media relations who work with the CSIRT to handle any media inquiries and help develop information disclosure policies and practices
- existing security groups, including physical security, that will work with the CSIRT to
  exchange information about computer incidents and possibly share responsibility for resolving issues involving computer or data theft

- audit and risk management specialists who help the CSIRT develop threat metrics and risk assessments for constituency systems
- law enforcement liaisons or investigators involved in evidence collection, forensic analysis, and any resulting prosecution or court cases

Support staff is usually required to help CSIRT members as needed by performing administrative services.

#### 3.5.3 Staff Skills

Finding and retaining skilled CSIRT staff is not an easy task. Many teams have relayed how they have had open positions for long periods of time before finding someone who had the right skill set and personality to work in their CSIRT.

Many of the authors of various incident handling books and articles discuss the types of skills required for CSIRT staff [Schultz 02, Smith 94, van Wyk 01, West-Brown 03]. Most agree that not only is it important for staff in the CSIRT to have the technical depth and breadth of experience to handle incidents, it is equally important (sometimes even more so) to have "people" skills as well.

It is obvious in many of the publications reviewed that CSIRT members are viewed as providing a "customer service" role. Van Wyk and Forno state that it is paramount that every team member have a positive, customer service-oriented attitude and that care be taken in hiring the right staff [van Wyk 01]. For many CSIRTs, a large portion of the interaction with others occurs through oral communication (telephone conversations, presentations) or the written word (email, documents, reports, alerts, advisories, etc.), so it is imperative that CSIRT staff be able to carry out these communications clearly and concisely, be able to describe activity accurately, and provide information to their constituency or others that is easy to understand. CSIRT staff may also be dealing with constituency members under great stress because of the current damage resulting from any incident activity, so they must be able to relate to the situation and often even calm people down to be able to obtain the needed information to handle the incident. This is another reason why personal skills are so important.

Trustworthiness is paramount to the success of a CSIRT. This is one of the key lessons learned that is discussed in CERT/CC incident handling courses. Other authors agree that CSIRT members must be trustworthy [Kossakowski 94a, Schultz 02, Smith 94, West-Brown 03]. The words and actions of each member of the team can affect the reputation and constituent perceptions of the team.

Smith says that in his opinion the attributes that any CSIRT staff member should have are (in order of priority)

- integrity
- operating system administration experience
- programming experience
- communication skills
- security experience [Smith 94]

Schultz provides a summary of the types of skills typically required in the CSIRT, including the need for strong management experience to lead the team and ensure that it is meeting its mission and the need for technical staff with proficiency in different applications, systems, and networks found in the team's constituency. He also lists other equally important traits such as people, teamwork and communications skills, all of which contribute to effective interactions between the team and its constituency [Schultz 02].

In addition to identifying the right skills for the CSIRT staff, Oppenheimer et al. suggest that some security precautions be implemented during the hiring process to screen resumes for "red flags." Employers should perform reference and background checks, require new employees to sign appropriate non-disclosure agreements or acceptable use documents, and provide security awareness training as part of new-employee orientation [Oppenheimer 97].

Smith also discusses the importance of paying careful attention to hiring regulations with regard to advertising, interviewing, and screening applicants. He raises the issues that management will need to determine if hired staff will be required to complete non-disclosure agreements and if they will need security clearances to perform their work (depending on the sensitivity of the constituency's information) [Smith 94].

Another issue that CSIRT managers must take into consideration concerns any CSIRT staff members who will provide expert testimony in any judicial proceedings. If a team's services include forensics evidence collection, then the team members may be required to act as expert witnesses in court. This may require specialized skills and training for the analyst. Also, any staff member undertaking such tasks must be willing and able to stand up in court and provide the testimony.

Having well-defined job descriptions that include a list of the roles and responsibilities for each of the CSIRT positions along with the necessary skills, experience, educational background and/or certifications and clearances required can be a helpful tool in identifying and hiring the right staff.

As the field of incident handling and CSIRT functions is still relatively new, in many cases, managers who are seeking trained staff will turn to the more traditional system administrator position descriptions and skills. For example, SAGE, 75 the international organization for professional system administrators, provides information about various job descriptions that might be useful to organizations seeking to staff a CSIRT. 76 The core job descriptions cover the range of novice to senior-level system administrator, listing the required background and desirable skills for these positions.

More information on CSIRT required skills can be found in the CSIRT Basic Skills document on the CERT/CC web site at <a href="http://www.cert.org/csirts/csirt-staffing.html">http://www.cert.org/csirts/csirt-staffing.html</a>.

#### 3.5.4 Staff Burnout

Because of the amount of detailed work done by incident handlers and the increasing work loads, many of the authors of the books and articles reviewed in the literature identified staff burnout<sup>77</sup> as a problem for CSIRTs.

Most encourage managers of teams to foster an environment where professional development of staff is given a high priority. As the technology improves and evolves, the CSIRT staff must have opportunities to improve their skills and experiences. This may mean providing a particular percentage of staff time for professional development. This professional development could include working in other areas of the team or parent organization or attending conferences and training in an effort to stay current with necessary incident handling skills.

A number of the authors identify the need to provide opportunities for the CSIRT staff to "rotate" or take on other roles to avoid incident response burnout [Smith 94, van Wyk 02, Wack 91, West-Brown 03]. They recommend seeking ways to invigorate or energize staff by allowing them to spend a portion of their time (or some other dedicated timeframe) working on new projects, investigating new technologies, writing, participating in workshops or training sessions, developing software tools that may be of use to the team or constituency, or performing other research that will take them away from day-to-day incident handling activities.

The *Handbook for CSIRTs* suggests that only 80% of staff time should be devoted to incident response activity [West Brown 03]. Van Wyk and Forno suggest that "incident response pro-

78 CMU/SEI-2003-TR-001

-

SAGE is a Special Technical Group (STG) of the USENIX Association. For more information about SAGE, see <a href="http://sageweb.sage.org/">http://sageweb.sage.org/</a>>.

The SAGE short topics booklet series includes one booklet focused on job descriptions, edited by T. Darmohray. A brief overview of the booklet is available at <a href="http://sageweb.sage.org/resources/publications/8">http://sageweb.sage.org/resources/publications/8</a> jobs/>.

Webster's Ninth New Collegiate Dictionary defines burnout as "exhaustion of physical or emotional strength."

fessionals be utilized only 55–65 percent with the rest of the time available for training" [van Wyk 01].

Schultz also discusses the problem of burnout and management's responsibility to identify techniques and approaches to provide incident response staff with opportunities to do other types of work [Schultz 02, p. 90]. Smith suggests that staff should rotate through high-stress positions and have opportunities to work on other activities that are less stressful (although, of course, they should be available if emergency situations necessitate pulling them back into incident handling activities) [Smith 94].

# 3.6 Training and Certification

As more and more CSIRTs were created during the 1990s, a common issue that many teams (and individuals) faced was the general lack of training resources for incident handling. Although training was widely available for various technical skills<sup>78</sup> that an incident handler may need (e.g., system and network administration), few training providers taught how to secure those hosts and networks, let alone how to apply this knowledge to the arena of incident handling activities—receiving incident reports, analyzing the incident, sharing relevant information with others, and providing an effective response.

The CERT Coordination Center was one of the first organizations to provide training courses specifically designed for CSIRT managers and technical staff. Originally developed for the U.S. Army, these courses are now offered to the public, and have been attended by hundreds of CSIRT members from around the world.<sup>79</sup>

Today, there are a number of sources that provide some level of training in incident response and incident handling activities, as well as more training sources in special focus areas such as computer forensics. Many organizations offer "hands-on" courses, as well as online or webcast courses or seminars that can be attended without having to incur travel expenses.

Training in the general fields of information security and information assurance is quite abundant. Many colleges and universities are now offering courses and curriculums in information security or assurance, at both the graduate and undergraduate levels. In the United States, since 1999 the National Security Agency has designated 50 universities as Centers of Academic Excellence in Information Assurance Education, part of an outreach program to

CMU/SEI-2003-TR-001

79

See the CERT/CC document at < <a href="http://www.cert.org/csirts/csirt-staffing.html">http://www.cert.org/csirts/csirt-staffing.html</a>>, which lists the basic skills, both technical and non-technical (e.g., personal and communication skills), that the CERT/CC has found essential for providing effective incident response.

<sup>/9 &</sup>lt;http://www.cert.org/training/>

promote "higher education in information assurance" and produce "a growing number of professionals with IA expertise in various disciplines."<sup>80</sup>

A relatively new development in incident handling training is the certification of CSIRT incident handling staff or teams. In 2000, the SANS Institute<sup>81</sup> began offering individual certifications for Global Information Assurance Certification (GIAC)<sup>82</sup> Certified Incident Handler (GCIH).<sup>83</sup> And in 2003, the CERT Coordination Center began offering the CERT-Certified Computer Security Incident Handler certification.<sup>84</sup>

The U.S. Department of Defense has mandated that all Computer Network Defense Service Providers (CNDSP) be certified and accredited in order to continue providing security services to their subscribers. The CNDSP certification and accreditation process is means by which providers can become certified according to the guidelines identified in DoD Directive 8530.1 "Computer Network Defense" and DoD Instruction 8530.2 "Support to Computer Network Defense." The Certification and Accreditation process is an evaluation of the protect, detect, respond, and sustain capabilities of the CND service provider, as well as an evaluation of the ability of the provider to deliver these services to its subscribers.

Previous to these more specialized incident handling certifications, more generalized certifications in the field of information security have been available to individuals. The most recognized is the Certified Information Systems Security Professional (CISSP), <sup>86</sup> offered through "(ISC)<sup>2</sup>" the International Information Systems Security Certifications Consortium, Inc. <sup>87</sup> The CISSP Certification examination covers a working knowledge of ten domains of information security that comprise the Common Body of Knowledge (CMK). <sup>88</sup> Some of the other types of information security certifications that are recognized are listed in Appendix C.

In reviewing the results of the CSIRT Organizational Survey, there was no standard type of certification or degree required for incident handling staff by the teams participating in the

<sup>80 &</sup>lt;a href="http://www.nsa.gov/isso/programs/coeiae/index.htm">http://www.nsa.gov/isso/programs/coeiae/index.htm</a>

<sup>81 &</sup>lt;http://www.sans.org/>

<sup>82 &</sup>lt; http://www.giac.org/>

<sup>83 &</sup>lt;a href="http://www.giac.org/GCIH.php">http://www.giac.org/GCIH.php</a>

<sup>84 &</sup>lt;http://www.cert.org/certification/>

Policy documents are available to .mil sites via links on < <a href="http://iase.disa.mil/policy.html">http://iase.disa.mil/policy.html</a> or <a href="http://www.cert.mil/">http://www.cert.mil/</a>; access requires a DoD PKI Certificate.

<sup>86 &</sup>lt;http://www.isc2.org/cgi/content.cgi?category=19>

<sup>87 &</sup>lt;http://www.isc2.org/>

<sup>&</sup>lt;a href="https://www.isc2.org/cgi-bin/content.cgi?category=8">https://www.isc2.org/cgi-bin/content.cgi?category=8</a>. The ten domains of the CBK are Security Management Practices; Security Architecture and Models; Access Control Systems & Methodology; Application Development Security; Operations Security; Physical Security; Cryptography; Telecommunications, Network, & Internet Security; Business Continuity Planning; and Law, Investigations, & Ethics.

survey. Ten percent required a bachelor's degree, 6% required the CISSP certification, 6% required Microsoft Certified Systems Administrator (MCSA)<sup>89</sup> certifications, and 3% required GIAC GCIH certification.

Along with external training, many teams have their own internal training to teach CSIRT staff the specifics of their particular services. Fifty-five percent of the participating CSIRTs stated that they had a formal training program for the CSIRT staff.

Appendix C lists some current sources for CSIRT training. In addition to the URLs listed in this appendix, a search on the World Wide Web can provide an ever-growing menu of other sites and organizations that now offer some level of incident handling training. In assessing any training providers, it is important to try to determine whether the type of training being offered meets the needs of the team and individual members of the team.

### 3.7 Processes

In this section we look at how CSIRTs go about receiving, categorizing, tracking, and responding to computer security incidents. Information was gathered through the CSIRT Organizational Survey, literature search, our own experiences, and discussions with other teams.

We will begin with a look at the definition of computer security incidents and other incident response terminology. Next we will look at what is involved in creating an incident response plan. We will move on from there to discuss various CSIRT operational processes such as

- receiving incident data
- recording and tracking CSIRT data
- categorizing and prioritizing incident reports
- performing incident response
- answering the hotline
- performing forensic analysis
- coordinating and sharing information

We will also discuss defining the hours of operation.

<sup>89 &</sup>lt;http://www.microsoft.com/traincert/mcp/mcsa/>

# 3.7.1 Defining Computer Security Incidents and Other Incident Response Terminology

One of the problems facing the CSIRT community today is the lack of a standard taxonomy or a standard set of definitions for describing incident response activities and events. This has caused much confusion when trying to exchange data between teams or with sites. In particular, the actual definition of the term "incident" varies from team to team. For example, definitions for "incident" in the literature reviewed included the following:

- The CSIRT FAQ defines an incident as "any real or suspected adverse event in relation to the security of computer systems or computer networks." Another definition is "the act of violating an explicit or implied security policy" [CSIRT 02].
- Allen, in *The CERT Guide to System and Network Security Practices*, describes an incident as "a collection of data representing one or more related attacks. In addition, a set of steps are described that are comprised of a series of practices used to respond to incidents, e.g., analyze, communicate, collect, and protect. These are followed with practices to contain, eliminate, return systems to operations, and improve the process" [Allen 99].
- A draft version of The State of Vermont's incident reporting procedures for their CSIRT defines an incident as "any irregular or adverse event, which can be electronic, physical, or social that occurs on any part of the State's infrastructure" [Vermont 01].
- In a joint survey from AusCERT, Deloitte Touche Tohmatsu, and the New South Wales
  Police in May 2002, a computer security incident is defined as "an attack against a computer or network, either real or perceived" and "any type of computer network attack,
  computer-related crime, and the misuse or abuse of network resources or access" [AusCERT 02].
- The SANS *Incident Handling Step-by-Step* guide defines an incident as "an adverse event in an information system and/or network, or the threat of the occurrence of such an event" [SANS 03].
- The Department of the Navy incident response guidebook uses the same definition as SANS [Navy 96].
- Van Wyk and Forno describe an incident (in its most basic terms) as "a situation in which an entity's information is at risk," without explicitly saying whether it is an event or an attack [van Wyk 01].
- Mandia defines incidents as "events that interrupt normal operating procedure and precipitate some level of crisis" [Mandia 01].
- Howard describes an incident as "a group of attacks that can be distinguished from other
  incidents because of the distinctiveness of the attackers and the degree of similarity of
  sites, techniques, and timing." He also defines computer security as "preventing attackers
  from achieving objectives through unauthorized access or unauthorized use of computers
  and networks" [Howard 97].

- Schultz defines incidents as "adverse events that threaten security in computing systems and networks." In addition, events are described as "any observable thing that happens in a computer and/or network" [Schultz 02].
- As far back as 1991, Wack described "computer security incident" in a NIST document on establishing a response team as "any adverse event whereby some aspect of computer security could be threatened" [Wack 91].
- In RFC 2828, "Internet Glossary," Shirey defines a security incident as a security-relevant system event in which the system's security policy is disobeyed or otherwise breached [Shirey 00].

These varieties of definitions also mean that comparing incident statistics across teams is difficult and often meaningless.

Although there are many definitions of the term "incidents," some similarities exist. In most of the literature reviewed, the definition of "incident" related to some type of unauthorized activity against a computer or network that results in a violation of a security policy. Whether it is an action, an event, a situation, or collection of data relating to an attack, all generally agree that the CSIRT should identify the threat and then take the appropriate action, based on guidance defined in the team's policies and procedures. This is generally referred to as incident response.

Definitions for incident response include the following:

- Van Wyk describes the goal of incident response as being "to minimize the impact of an incident to a company and allow it to get back to work as quickly as possible." Incident response, according to van Wyk, is the discipline of handling situations in a manner that is cost effective, business-like, efficient, repeatable, and predictable. It involves prevention, planning, detection, analysis, containment, investigation, eradication, and a postmortem [van Wyk 01].
- Mandia also describes incident response as a framework for a formalized process to respond to incidents. The methodology includes pre-incident preparation, detection, initial response, response strategy formulation, forensic backups, investigation, implementation of security measures, monitoring, recovery, reporting, and follow-up [Mandia 01].

Additionally, these actions, events, or situations are generally handled by some group of individuals who follow established incident response processes, whether they be staff from an IT department, an ad hoc team of security staff called upon as needed, or a more formalized and dedicated CSIRT staff. All authors reviewed in the literature search agree that to effect the response, a plan is needed.

#### 3.7.1.1 Security Incident Taxonomy

Developing a taxonomy is a complicated endeavor, so much so that the new Incident Handling Working Group (INCH WG of IETF)<sup>90</sup> choose not to address that issue in their work on developing a format and methodology for exchanging incident data. Instead they have created a format that identifies various fields such as incident, vulnerability, or artifact. Each team using this format can place in those fields information according to their own definition of each term.

In 1997 a doctoral dissertation was done by John Howard called "An Analysis of Security Incidents on the Internet 1989–1995" [Howard 97]. One of the outcomes of this dissertation was the development of a taxonomy for the classification of Internet attacks and incidents. This document is still referenced in today's CSIRT community.

The eCSIRT project also is using a taxonomy that was based on one developed by staff in TeliaCERTCC.

## 3.7.2 Having a Plan

In February 2002 *CIO* published a report on "Cyberthreat Response and Reporting Guidelines" [CIO 02] that was jointly sanctioned by the FBI and the U.S. Secret Service. This report suggests that the better prepared an organization is to respond to security events, the better chance it has to minimize the damage.

This is one of the main functions of a CSIRT, to be prepared to effectively handle incidents when they occur and to help prevent incidents from happening. Whether the team is formalized or ad hoc, many of the authors reviewed in our literature search [Allen 01, Duffy 01, SANS 03, Schultz 02, Symantec 01, van Wyk 01, West-Brown 03] agree that the team should have a plan for handling incidents and should back up the plan with documented policies and procedures. This is a concept also widely embraced by the CSIRT community.

This incident response plan identifies the mission and goals of the team; the team roles and responsibilities; the services provided; and policies, procedures, processes, and guidelines related to incident handling. The incident response plan is not only for the CSIRT staff members (in their role as incident handlers), but also for the constituency that they serve, so those individuals are knowledgeable about what to report, how to report it, and to whom it should be reported. The plan should also provide some notion of the expected level of service that will be provided. RFC 2350, "Expectations for Computer Security Incident Response" [Brownlee 98], is a best practice document created by the IETF GRIP working group that

84 CMU/SEI-2003-TR-001

٠

<sup>90 &</sup>lt;a href="http://www.ietf.org/html.charters/inch-charter.html">http://www.ietf.org/html.charters/inch-charter.html</a>

documents the type of information a CSIRT should make public to its constituents and external contacts.

Anyone who is familiar with handling computer security events knows that incidents come in all shapes and sizes. Some are quite straightforward, easy to understand and mitigate. Others can be quite serious and very complex, or can affect many hundreds of systems and require coordination to respond to effectively.

A white paper published by Internet Security Systems, "Security Architecture and Incident Management for E-Business," written by M. S. Sokol, with contributions from D. A. Curry, describes a set of best practices to reduce the risk of attacks and discusses a process for incident management. They reference the British Standard (BS) 7799<sup>91</sup> which was the forerunner of ISO 17799<sup>92</sup> (also referred to as BS EN ISO17799) a well-known set of best practice standards for implementing information security in organizations. Sokol and Curry write "Incident management responsibilities and procedures should be established to ensure a quick, effective, and orderly response to security incidents" [Sokol 00].

Having a plan in place will enable sites or organizations to not only quickly identify unauthorized activity occurring on their systems or networks, but will also facilitate responding to such events. This can eliminate or mitigate any potential risks that might be faced (loss of reputation, trust, or financial status, or even loss of life).

Even if you cannot define a robust plan, having some basic guidelines will help. The State of Vermont has a set of incident handling procedures that are used as a guideline until their CSIRT can enhance and update their existing document. This 10-page document includes sections on setting the scope (e.g., having a plan to approach handling incidents), areas of responsibility, and general and specific procedures. Their guidelines also include an incident response checklist that can be used [Vermont 01]. Another set of guidelines used by Nebraska similarly has procedures for reporting security breaches. It outlines their procedure for what type of activity to report and how that information should be reported. A copy of these guidelines can be seen in Appendix E [Nebraska 02].

Most of the authors in our literature search agreed on common areas that an organization should consider implementing when planning a response capability, including

- establishing a centralized method or point of contact (POC) for reporting incidents
- identifying the goals, functions, and responsibilities of the team

CMU/SEI-2003-TR-001 85

For more information on BS7700, see <a href="http://www.thewindow.to/bs7799/">http://www.thewindow.to/bs7799/</a>.

For more information on ISO 17799, see <a href="http://www.iso-17799.com/">http://www.iso-17799.com/</a>>.

- identifying the staff and necessary expertise and training required
- identifying and defining the proactive and reactive services to be provided by the team
- providing guidance for reporting and handling incident reports
- providing security awareness and incident response training for CSIRT staff and constituency
- establishing and encouraging well-defined incident handling and security policies and procedures for the CSIRT and for the constituency
- sharing lessons learned with others
- establishing a method for evaluating how effective the CSIRT has been
- establishing a method for coordination between the CSIRT and internal and external parties

All of these issues and areas define the basic framework of the CSIRT.

In addition, many of these authors provide a set of processes or steps that are used in incident response activities. Selections of these processes from several authors are highlighted in Appendix B. Each process is outlined from each of the books or articles reviewed.

In reviewing the materials in the appendix, it can be seen that the basic steps for incident management and response are very similar across the authors. They basically break down into some form of

- prepare/protect
- detect
- contain
- analyze
- respond
- improve

The "prepare" or "protect" functions refer to proactive mechanisms to have in place to effectively respond to an incident. This includes having incident reporting guidelines available to the constituency and defined incident handling procedures for CSIRT staff. It also involves the implementation of security best practices to protect systems. These best practices can include applying appropriate security configurations for software and hardware; keeping up to date with patches and operating system upgrades; monitoring system and network activity; disabling unneeded services; enabling maximum auditing; installing internal and external defenses such as firewalls, routers, and intrusion detection systems; and raising user awareness regarding computer security issues.

In the CSIRT community, we often say "Reuse, with appropriate attribution, is good." Being able to learn from the actions and experiences of other response teams can be very effective in helping a team to develop their own plans. For example, in building a team for the German Research Network back in 1993, Kossakowski pointed out that they were able to gain a lot of knowledge about what they needed to launch their CSIRT from talking to other teams [Kossakowski 94b]. He also pointed out that it can be challenging to prepare a successful plan for a CSIRT, especially if starting from scratch. One of the lessons learned was that talking with other teams, reviewing information that is available on CSIRTs in general, and where possible and appropriate, visiting other CSIRTs, will go a long way towards helping you to build an effective plan for your own CSIRT [Kossakowski 94a].

# 3.7.3 Incident Handling Process or Methodology

As mentioned in the previous section, many authors provide a set of processes, steps, or methodologies that are recommended for handling incident activity, threats, and intruder attacks.

Some teams have very formalized processes with flowcharts and checklists that team members must follow to handle an incident. Other teams handle this process in a more ad hoc fashion. For example, the representation for the incident life cycle referenced in Section 3.4.1 of the *Handbook for CSIRTs* shows a visual representation for how a report moves through the incident handling cycle [West-Brown 03].

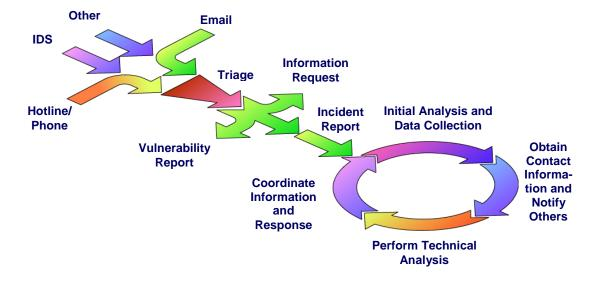


Figure 13: The Incident Life Cycle

Other flow diagrams and charts have also been referenced in the literature [Kruse 02, Steele 02]. These are included in Appendix E of this document and referenced in Section 3.12.2, "Sample Templates, Checklists, Process Guides and Flowcharts."

An incident handler may not initially be able to determine whether an incident has actually occurred, and there is some amount of "discovery" that must happen to confirm or verify whether the report is valid or not. Once confirmation is obtained, the response provided will depend on the range and level of services the CSIRT provides to the constituency. The response might range from an acknowledgement of the report and pointers to resources to help the reporter of the incident, to on-site support by the CSIRT to undertake remedial actions to resolve the incident.

Once an incident has been handled (depending on the type or severity), teams might conduct a postmortem to discuss what occurred, how the CSIRT processes were or were not followed, identify any missing steps or other issues in the process that need to be revised or refined; and subsequently, update the CSIRT procedures and processes as necessary. The incident review can also provide an opportunity for the CSIRT to discuss with their constituency what security weaknesses or procedural problems led to the incident occurring and how to fix these problems to prevent future occurrences. A more detailed look at this process is discussed in Sections 3.7.4 through 3.7.7.

# 3.7.4 Receiving Incident Data

Most CSIRTs today have some identified mechanism for receiving reports, alerts, or requests. These usually include an email alias for the CSIRT where reports can be emailed. Others have a hotline or help desk that can be called, while others have an online or paper-based form that can be filled out to report an incident.

Other teams receive alerts and reports automatically through IDS, network monitoring programs, or other network sensors.

The CSIRT Organizational Survey asked participants what mechanism they used to receive incident reports. The results showed that the majority received reports and requests via electronic mail. The breakdown was

- 93% of the participants receive reports via email
- 79% receive reports via phone
- 69% receive reports via IDS

- surprisingly, 41% receive walk-in reports<sup>93</sup>
- only 17% receive reports via paper incident reporting forms
- 38% have an incident reporting form (IRF) on their web site

The following trends by sector: were identified:

- Banking and finance CSIRTs: 100% receive reports via phone, email, paper IRF, and walk-ins.
- Education CSIRTs: 100% receive reports via email and IDS; 83% receive reports via phone. 0% of the education CSIRTs stated that they used a paper or web IRF.
- Communication and Information CSIRTs: 100% receive reports via phone and email; 75% receive them via web IRF, IDS, and walk-ins.
- Other Commercial CSIRTs: Similar to the banking and finance CSIRTs, 100% receive reports via phone, email and IDS.
- Non-Profit CSIRTs: 100% receive reports via email; 66% receive them also by phone.

The following trends by CSIRT model were identified:

- Ad hoc teams: 75% receive reports via email and none have a paper or web IRF.
- Coordination centers: 100% receive reports via email and phone and none had a web IRF.
- Centralized CSIRTs: 90% receive reports via email; 80% also received them via phone.
- Combined teams: 100% receive reports via email and IDS; 75% receive them via phone and a web IRF.
- Distributed teams: 100% receive reports via phone and email; 86% receive them via IDS. Breaking that down by the type of distributed team, 100% of the distributed dedicated teams receive reports via phone and email and 100% of the distributed part-time teams receive reports via phone, email, and IDS.

# 3.7.5 Recording and Tracking CSIRT Data

Tracking and recording of information in a logical and methodical way can be a challenge for newly forming teams because they may not know what they need to collect and the way in which that information might need to be accessed, used, and archived.

In 1991, Garfinkel and Spafford provided two succinct rules to follow when responding to incidents. These still hold true more than a decade later:

CMU/SEI-2003-TR-001 89

\_

A "walk-in" report is when a person physically comes to the CSIRT and reports a problem verbally.

- Rule #1: Don't Panic!
- Rule #2: Document! [Garfinkel 91]

There are myriad reasons to track and record information:

- maintaining an archive of the types of incidents a CSIRT handles over the course of a year
- identifying and compiling trends and statistics
- keeping detailed information that will be admissible in a court of law (should criminal investigation of an incident be pursued)
- managing incident workload across staff
- providing reports on the status of an incident or incident report
- identifying work tasks that must be completed for an incident
- handing over an incident to another staff member for completion
- identifying large-scale incidents that might not be apparent when reviewing individual incident reports
- correlating incident activity across the enterprise

Depending on the mission and goals of a team, these reasons will vary; however, there are some common bits of data that will be useful to collect no matter what the end goal.

Each CSIRT needs to decide what data should be recorded and tracked. This will help to ensure that the team is providing effective response services, is meeting any management and funding requirements, and may also help to determine needed staffing levels.

Many teams recommend starting a log immediately to begin capturing critical information about a reported activity. Keeping accurate information about the date and time, what has occurred, who has been contacted, and what actions have been taken or need to be taken all need to be included in such a chronological log [Mandia 01, p. 31]. This is most important during times when incident activity is increasing and team members are handling multiple events or incidents. In the early 1990s, for example, it was not uncommon for the CERT/CC incident handling staff to be managing anywhere from 20-25 "active" open incidents concurrently. This collection of assigned incidents could include activity such as

- newly received reports
- on-going interactions with previously reported incidents
- contacting/interacting with other identified sites related to previously reported incidents
- closed incidents that had been reopened because additional activity reports were received

other types of requests for information

Attempting to manage (or remember) the specific details for any one of these incidents could be a challenge; when incidents involve hundreds (or thousands) of hosts or sites, remembering what happened, who was contacted, and the current status can be very difficult. Whatever techniques are used for recording and tracking CSIRT data, it is worthwhile to identify in the requirements design that all data can be easily searched, incident reports can be handed off to other staff members (e.g., reassign the responsibility for handling a specific report), and that current summaries of the workload and distribution across CSIRT staff can be determined.

Another consideration in determining what type of system to use for tracking and recording CSIRT data is whether it can effectively incorporate processes for capturing and storing data from other sources, such as telephone calls, facsimile, other types of correspondence, encrypted information, binary files, and other types of files.

Some of the features that a CSIRT might require in recording and tracking data are included in Table 10.

Table 10: Features of a CSIRT Tracking System

Ability to:	Support for:	Fields to capture:
<ul> <li>modify initial categorization of reports</li> <li>access and read all related emails</li> <li>respond to requests via email</li> <li>assign actions and redistribute to others as needed</li> <li>search, sort, cross-reference, and correlate hosts, IP addresses, attack types, dates, and names</li> <li>generate reports and/or statistics as required</li> <li>review and/or reassign workload of an incident handler</li> <li>open/close/reopen reports</li> <li>access library of standard responses</li> <li>trigger automatic reminders of incidents that need attention</li> </ul>	<ul> <li>standardized incident data representation (IODEF for example)</li> <li>encrypting and decrypting data</li> <li>documenting chain of custody as part of investigation or law enforcement activity</li> </ul>	<ul> <li>contact information</li> <li>time zone for any times reported or logs sent</li> <li>system information</li> <li>resolution and mitigation strategies</li> <li>recommended steps taken</li> <li>staff interviewed during incident resolution</li> <li>follow-up actions</li> <li>cost of incident</li> <li>amount of time to resolve</li> <li>(More fields are discussed in section 3.7.5.1)</li> </ul>

#### 3.7.5.1 Data Fields

Many CSIRTs have developed an incident reporting form to capture the type of information that helps them to identify the "who, what, when, where, and how" of some activity that is being reported.

A variety of incident reporting forms (or templates) have been developed by different organizations and a few examples are referenced in Table 11. Examples of these forms have been included in Appendix E. Some CSIRTs may make their incident reporting forms available for public download and use by anyone wishing to report an incident to them. Other internal teams <sup>94</sup> may place their forms on intranets or include them as part of procedures or guidelines for reporting.

Table 11: Sample Incident Reporting Forms and Flowcharts

Name/Organization	Source
CIO Magazine	http://www.cio.com/research/security/incident_response.pdf
NITC	http://www.nitc.state.ne.us/standards/
SANS	http://www.sans.org/incidentforms/
U.S. Secret Service	http://www.treas.gov/usss/forms/form_ssf4017.pdf
van Wyk & Forno	Incident Response, O'Reilly & Associates, Inc.
	ISBN 0-596-00130-4
Kruse & Heiser	Computer Forensics-Incident Response Essentials, ISBN 0-201-70719-5
CERT/CC	http://www.cert.org/reporting/incident_form.txt

Looking at these incident reporting forms, and others that are available or accessible from the Internet, we can see a standard set of data fields used to collect critical incident information:

- contact information of the individual(s) reporting and/or contact information for other sites involved in the activity
  - name
  - email address
  - address
  - phone (direct dial, mobile/cellular, fax)
- organization reporting incident
- organization that is the victim of the incident
- time of incident and corresponding time zone

92 CMU/SEI-2003-TR-001

\_

By "internal teams" we mean CSIRTs who only serve their internal organization or a specific group or department in their organization and who have no external appearance outside their organization.

- time of report and corresponding time zone
- time of discovery of incident and corresponding time zone
- description of problem or report (summary, technical details)
- type of system(s) involved or affected (owner, mission)
- IP address(es) of involved hosts (source and destination of attacks or scans)
- operating system (versions, patch level, applications installed) of hosts involved
- actions taken (planned), mitigation strategies, resolution
- involvement of law enforcement

In addition to the list above there are often check boxes for identifying

- the specific type of activity (probe, scan, break-in, virus, denial of service, etc.) that is being reported
- whether the activity is currently ongoing or has stopped (i.e., was discovered after the fact)
- questions to gauge the scope of the incident, extent of the damage, severity of the threat, and cost of the incident
- the time zone and/or geographic location of system(s) involved (especially helpful when tracking or handling widespread incidents that span multiple time zones and affect many systems)
- any other sites or organizations that may have been notified

Each CSIRT will need to determine the information that is most appropriate to collect and record, depending on their mission and goals, the needs of the constituency they are supporting, and/or any regulatory requirements that may be imposed—and having tools to support the management of this information is a critical need for an effective CSIRT. Most teams need to customize existing products to meet their functionality requirements.

Teams also need to identify how long they retain information about their incident reports. Some teams will keep information for short periods of time (months), while others may keep information for several years. <sup>95</sup> Different types of teams for different sectors may have various legal requirements that impact how long they can retain information.

Although currently there are no widely accepted standards used by the CSIRT community to record and track CSIRT data, there is ongoing work in the IETF to develop standard data

CMU/SEI-2003-TR-001 93

\_

The CERT/CC has kept an archive of all incident reports handled since the team was established in 1988.

formats for exchanging incident data between teams. For example, the IODEF defines a common data format for describing and exchanging incident information [Arvidsson 01]. IODEF has been designed to be compatible with the Intrusion Detection Message Exchange Format (IDMEF) developed for sharing intrusion detection data between intrusion detection systems [Curry 03]. More about this project can be found in Section 3.10.2.1 of this report.

#### 3.7.5.2 Mechanisms for Recording and Tracking Incident Information

Information can be captured and logged in a variety of ways: on paper or in a logbook, in a database or help desk system, or even in text files.

When participants were queried in the CSIRT Organizational Survey about how information was collected, they responded as follows:

- 76% of the teams stated that they used a database to record and track incident data
- 28% use both a database and a paper log
- 10% use only a paper log
- 45% said they used a customized database
- 28% said that they used an off-the-shelf product

There was no particular database product used consistently by the CSIRTs. Products mentioned included

- Remedy HelpDesk and Action Request System
- SQL
- Oracle
- Microsoft Access
- Lotus Notes

A number of teams find they must build customized environments to collect, record, and store CSIRT information because some of the tools do not have the features needed or do not meet the functionality required by the CSIRT.

One example of some of the work that is currently being done to create a customized incident handling tracking system is the development of Request Tracker for Incident Response (RTIR). <sup>96</sup> JANET-CERT is currently funding a project that has led to the development of RTIR, which is a customized version of an earlier general-purpose tracking system called

94 CMU/SEI-2003-TR-001

For more information, see < <a href="http://www.bestpractical.com/rtir/">http://www.bestpractical.com/rtir/></a>.

Request Tracker.<sup>97</sup> JANET-CERT worked in collaboration with the software vendor, who did the actual programming.

DFN-CERT is also working on a project that has been funded by the German federal CSIRT, CERT-BUND, that involves researching requirements for a CSIRT incident tracking system. The prototype developed by DFN-CERT is based on RT and its extension for incident response, RTIR. The prototype is web-based and is called "Vorfallsbearbeitungssystem," or VBS for short. The VBS extends RT/RTIR by adding specific workflows via roles and data fields specific to incident handling. 98

Staff from both projects are collaborating and continue to work with the software vendor to extend the requirements for an incident response specific tracking system. They are also looking for other teams who are interested in developing other extensions to this software.<sup>99</sup>

Some other examples of incident tracking systems that are being developed and used for incident tracking within the CSIRT community include

- the CERIAS Incident Response Database, which has specific fields for capturing incident costs<sup>100</sup>
- the University of Chicago Network Security Center (NSC) Freeman Incident Tracking System (FITS)<sup>101</sup>

# 3.7.6 Categorizing and Prioritizing Incident Reports

There is no clear consensus on the best way to categorize and prioritize incident reports and activity. A variety of ways to identify and prioritize reports have been used by different organizations and discussed by various authors. A few of these are summarized in Table 12.

Table 12: Methods of Categorizing and Prioritizing Incident Reports and Activity

Level/Priority	Type of Incident/Activity
[Kruse 02]	
Highest	e-commerce, authentication/billing server, law enforcement subpoenas
High	DNS/email/web server, router
Medium	External attacks, successful internal attacks

CMU/SEI-2003-TR-001 95

\_

Also from Best Practical Software, see <a href="http://www.bestpractical.com/">http://www.bestpractical.com/</a>>.

This information was provided by DFN-CERT.

<sup>&</sup>lt;sup>99</sup> For more information about these projects, contact JANET-CERT or DFN-CERT.

For more information see <a href="https://cirdb.cerias.purdue.edu/website/">https://cirdb.cerias.purdue.edu/website/</a>>.

For more information, see < <a href="http://security.uchicago.edu/tools/fits/">http://security.uchicago.edu/tools/fits/</a>>.

Level/Priority	Type of Incident/Activity	
Low	Network switch, news, chat, or shell server	
[Schultz 02]		
Level 1	Low impact (affects one location; e.g., virus incident)	
Level 2	Local event with major impact on operations (compromise of a privileged account, theft of critical equipment)	
Level 3	Minor impact event affecting two or more locations (e.g., non-destructive virus; email spamming)	
Level 4	High-impact event affecting many sites (intrusion on critical global application)	
Internet Security Syste table." Atlanta, GA, 20	ms. "Computer Security Incident Response Planning, Preparing for the Inevi- 001.	
Severity 1	Low-level probes/scans on internal systems; known virus (easily handled by AV software)	
Severity 2	Probes/scans on external systems; potential threats identified	
Severity 3	Significant probes/scans; penetration of denial of service (DoS) attacks attempted without impact on operations; widespread known virus attacks (easily handled by AV software); isolated instances of new viruses	
Severity 4	Penetration or DoS attacks with limited impact on operations; widespread new computer virus attacks (not handled by AV software); risk of negative financial/public relations impact	
Severity 5	Successful penetration or DoS attacks with significant impact on operations; signification risk of negative financial/public relations impact	
[Schultz 90]		
Priority 1	Human life, human safety	
Priority 2	Protect classified/sensitive data	
Priority 3	Protect other data (proprietary, scientific, managerial, etc.)	
Priority 4	Prevent damage to systems (loss/alteration of files, damage to disk drives)	
Priority 5	Minimize disruption of computing resources	
[Schiffman 01]	Rather than priorities, this methodology rates in terms of attack complexity and technical ability of attacker(s)	
Low	"script kiddie" attacks, well understood, no innovation	
Moderate	Attack uses publicly known/available attack method, additional modification (e.g., forgery, different attack behaviors)	
Hard	Clever and reasonably skilled attacker; exploit may/may not be publicly known; attacker writes own code	

Level/Priority	Type of Incident/Activity
Devilish	Attacks indicate domain expertise; extremely skilled, innovative, able to
	cover tracks, can leave covert re-entry channels; difficult to catch by aver-
	age system and network administrator
[McGlashan 01]	
Priority 1	Preservation of non-critical systems
Priority 2	Continuity of complete service
Priority 3	Preservation of critical systems, proprietary* strategic information
Priority 4	Classified or (legally) sensitive data
Priority 5	Life and health

For an interesting comparison, here are the hurricane severity levels developed by the National Hurricane Preparedness Center: 102

Table 13: Severity Levels of the National Hurricane Preparedness Center

Level	Description
CAT 1	Winds of 74 to 95 miles per hour
CAT 2	Winds of 96 to 110 miles per hour
CAT 3	Winds of 111 to 130 miles per hour
CAT 4	Winds of 131 to 155 miles per hour
CAT 5	Winds greater than 155 miles per hour

Some other levels include

- AusCERT Priority 1-5 (lowest is non-critical systems; highest equals life and death)
   [AusCERT 01]
- The ISS paper on "Computer Security Incident Response Planning," discusses levels of severity from 1-5 (severity 1 being a low-impact incident and 5 being "significant)" <sup>103</sup>

Most authors believe that something as simple as establishing or assigning rankings such as Category 1, 2, or 3 or High, Medium, or Low will assist in prioritizing incident reports. Over time these may need to be expanded to meet the requirements or needs of the CSIRT and constituency being served. At one of our CSIRT development courses, one attendee discussed their categories for intruder activity and response. They used colors as indicators for the level of "threat" associated with an incident or other activity being handled by the team: red (high

<sup>102 &</sup>lt;http://www.disastersrus.org/emtools/acronyms.htm#sectC>

Internet Security Systems. "Computer Security Incident Response Planning, Preparing for the Inevitable." Atlanta, GA, 2001.

priority), yellow (cautionary alert, has potential to escalate), green (everything normal).<sup>104</sup> These alert banners would be strategically located in the CSIRT offices as visual reminders of current activity levels. The yellow alert was also used to let part-time members of the CSIRT know that they may get called in if the priority went higher.

Because there are not consistent severity scales across CSIRTs, one of the more unfortunate problems that can occur is that scales can be contradictory. In some cases the priority scales used have just the exact *opposite* level of severity compared to some of the others. While a selected priority setting works very well within an organizational constituency, it could lead to confusion in those cases where incidents affect multiple sites beyond a single constituency base. If a clear understanding of the relative priorities or criticality is not understood by all, the response actions taken may seriously (and detrimentally) affect the ultimate resolution of the activity.

In looking at the lifetime of an incident, it must be recognized that the priority of the incident may change as new information comes to light. The priority of a specific type of incident might also change over time as changes in mission and services occur.

# 3.7.7 Incident Response Processes

CSIRT response strategies vary as much as CSIRTs themselves do. The response that a CSIRT provides is based on its mission, services, and service levels. Response options can include

- providing guidance and solutions via phone or email
- going to the site or affected machine and helping repair and recover the systems
- analysis of logs, files, or other artifacts
- assistance in legal investigations and prosecution
- capturing and documenting evidence from affected computers
- development and dissemination of patches, fixes, workarounds, advisories, alerts, or technical documentation
- notification to sites involved in the activity (both victim and source sites)
- none (forward to others to handle)

Once an incident report has been received and reviewed, the response provided will depend on the CSIRT's mission, purpose, expertise, and policies and procedures. For example, a state law enforcement CSIRT's mission may be to pursue legal investigations; when they receive a

98 CMU/SEI-2003-TR-001

.

<sup>104</sup> CERT CSIRT Development Team personal communication, 2002.

report, they begin an investigation to collect evidence for prosecution, and they are not responsible for helping to repair the affected systems. However, an internal CSIRT in a commercial company or an MSSP incident response provider, after analyzing an incident report, may go to the site of the affected systems and physically perform the recovery operations to collect forensic evidence and also repair the affected systems.

In the CSIRT Organizational Survey, we were interested in seeing the level of involvement that CSIRTs had in the recovery and repair operations. We asked not only how CSIRTs affected their response but also who in the organization actually performed the repair and recovery operations.

The majority of the CSIRTs reported that the type of response they provide is either advice via phone and email (74%) or the development and distribution of technical documents and alerts (59%). Only 41% say they actually perform the recovery and repair of affected systems. And only 21% pass reports on to others to handle.

#### Trends by sector include

- All of the banking and finance, information and communication, other commercial, and 83% of the education CSIRTs stated that they provide guidance via phone and email as their primary method of response.
- None of the CSIRTs in the banking and finance, education, or information and communication sectors stated that they passed on incident reports.
- 75% of the non-profit CSIRTs said that they provide response via phone and email guidance or by passing on the incident. No non-profit stated that they repaired or recovered the affected systems.

#### Trends by CSIRT model include

- None of the ad hoc teams stated that they passed on incidents.
- Coordination centers: 100% said that they provide advice via phone and email and by publishing advisory. None stated that they passed on incidents.
- Combined teams: 100% stated that they provide response via phone and email guidance, while none passed on incidents.
- Distributed dedicated teams: 100% provide response by phone and email guidance; 66% also repair the systems themselves.
- Distributed part-time CSIRTs: 75% said they provide response via phone and email and by repairing and recovering systems themselves.

It makes sense that distributed teams would be involved in the actual recovery and repair of systems, as they are most likely located on-site, in comparison to centralized or coordinating teams who are not on-site and who provide more guidance and support functions. In the same

way, the combined and coordination centers seem to rely more on coordination of response and mitigation strategies. The centralized teams had no particular set of response options across the participating teams; they provide response across all categories of response options.

## 3.7.7.1 Who Rebuilds Systems?

When asked explicitly who rebuilds and recovers any affected systems, the participating CSIRTs provided the following information:

- 59% of participants stated that the IT department, not the CSIRT, recovers and rebuilds affected systems.
- All of the CSIRTs in the commercial sector said that the IT department recovers and rebuilds systems.
- Most of the other sectors stated that both the IT and CSIRT did recovery and rebuilding.

All of the teams identified as distributed dedicated teams said that only the IT department recovered and rebuilt systems. All other types had either IT or CSIRT or both. No matter where the CSIRT reported—to the IT department or security department, or if the CSIRT was its own department—there was no consistent answer to who recovered and repaired the systems; it was IT, CSIRT, or both.

# 3.7.8 Computer Forensics Activities

One area of incident analysis and response that is receiving a lot of attention is computer forensics or forensic evidence collection. More teams are learning this analysis technique and more tools are becoming widely available.

There is also growth in reference materials and training available concerning forensics. Many of the authors in the literature refer to investigating computer security incidents (events, attacks, other unauthorized activity) as "computer forensics" [Caloyannides 01, Kruse 02] or "cyber forensics" [Marcella 02].

In 2002 *Information Security* magazine conducted a review of selected books on the topic of forensics and highlighted what was covered in each.<sup>105</sup> This magazine also devoted much of their April 2002 issue to articles on computer forensics and a few case studies [Kessler 02]. Schultz devotes two chapters to an overview of forensics, describing approaches for several types of searches that can be performed, what to look for, how to conduct the investigation,

100 CMU/SEI-2003-TR-001

.

For a summary, see < <a href="http://www.infosecuritymag.com/2002/apr/pdfs/forensicscomparison.pdf">http://www.infosecuritymag.com/2002/apr/pdfs/forensicscomparison.pdf</a>>.

and some of the tools that are used (SafeBack, <sup>106</sup> EnCase, <sup>107</sup> The Coroner's Toolkit <sup>108</sup>) [Schultz 02].

A large portion of Mandia's *Incident Response* is devoted to forensics analyses ("Putting on the Gloves"). This publication includes very specific and detailed descriptions for investigative guidelines (conducting initial assessments to developing response strategies), handling evidence, trap and trace guidance, and surveillance techniques. The book also has sections that focus on specific platforms (Windows NT/2000, UNIX), other specific attacks, and how to investigate incident activity [Mandia 01].

The SANS *Incident Handling Step-by-Step* guide also highlights the importance of understanding and identifying every piece of evidence [SANS 03].

There are other books that focus solely on the issues of computer forensics [Caloyannides 01, Kruse 02, Marcella 02]. Caloyannides focuses on providing information to law enforcement professionals who need technical and procedural training to conduct forensic examinations that will be admissible in court or for business professionals who want to ensure their information is not stolen by anyone. It can also be used by the average reader to further their understanding of technical issues related to computer forensics.

Kruse has organized his publication to provide an introductory course in computer forensics. He suggests that the book can be used as a handbook. It covers evidence collection, tools, and utilities that can be used in the process of investigating incident activity. It also provides guidance on investigating activity involving Windows and UNIX computers.

Van Wyk [van Wyk 01] provides an overview of the "tools of the trade" that CSIRT incident handlers might need to support their investigation of incident activity. He describes not only the investigative tools used (network security monitoring tools) but also other communications "tools" that may be needed during response activity. These tools may include wireless or cellular access and other hardware/software needs, such as CD drives, tape drives, and other removable media.

There seems to be no standard group in an organization that provides forensic analysis. We have seen a wide variety of staff members perform this task. We have seen companies that train their CSIRT staff to perform this type of work. We have also seen organizations that outsource this capability, others that turn it over to law enforcement agencies, and others, particularly government agencies, that turn it over to their investigative units.

<sup>106 &</sup>lt;a href="http://www.forensics-intl.com/safeback.html">http://www.forensics-intl.com/safeback.html</a>

<sup>107 &</sup>lt;a href="http://www.guidancesoftware.com/products/EnCaseForensic/">http://www.guidancesoftware.com/products/EnCaseForensic/>

<sup>108 &</sup>lt;a href="http://www.porcupine.org/forensics/tct.html">http://www.porcupine.org/forensics/tct.html</a>

Whoever does this work must not only be trained in the technology but must also understand search and seizure and privacy rights laws, along with other relevant laws. Collecting evidence that may be used in court has legal and personnel issues as well. Anyone who does this kind of work must be prepared to stand up in court as an expert witness.

# 3.7.9 Answering the CSIRT Hotline

Not all teams manage or operate a help desk or hotline. <sup>109</sup> Some teams use an existing IT help desk phone system to report incidents and then pass the incidents on to the CSIRT. In response to the survey's questions about who staffs the CSIRT hotline and what hours the hotline operates, participants answered as follows:

- 66% said that the CSIRT staff manned the hotline or help desk during business hours.
- 34% said that the CSIRT answered the hotline after business hours.
- Others who answered after business hours were the IT staff (10%) and a message center (14%).
- 83% of the education CSIRTs, 75% of the information and communication CSIRTs, and 50% of the military CSIRTs stated that the CSIRT staff answered the hotline during business hours.

# 3.7.10 Hours of Operation

Depending on the type and number of staff in the CSIRT, there can be different types and hours of operation. Many who do not have full-time staff on site after hours still may be able to provide support through alternative approaches, such as the use of cell phones, pagers, or third-party answering services.

The CSIRTs participating in the survey had varying hours of operation:

- 59% have standard business hours, starting at 0700, 0800, or 0900 and ending by 1700 or 1800.
- Only 24% have 24x7x365 hours of operation.

A common complaint in the CSIRT community is that many teams do not provide after hours support, therefore, it is not always apparent who to contact in an emergency.

102 CMU/SEI-2003-TR-001

.

A hotline is a method for reporting computer security incidents to a CSIRT via a particular telephone number.

## 3.7.11 Types of Incidents

There does not seem to be a standard type of incident that is most frequently handled by CSIRTs. This was surprising, as we expected to see almost all teams handling virus and DoS attacks. In fact, for the 2003 CSI/FBI Computer Crime and Security Survey, these types of incidents were in the top five types of incidents reported [Richardson 03].

The types of incidents most frequently handled by survey respondents were, not surprisingly, probes and scans. Fifty-one percent of the participating CSIRTs said that they dealt with these incidents most frequently. The next most frequent types of incidents handled were viruses, worms, and Trojan horses (38%).

Sixty-six percent of the participating teams reported that they did not handle theft of data, unauthorized access to data, user compromises, and DoS events frequently.

Looking at the data based on the sector in which the CSIRT is located revealed the following:

- Educational CSIRTs primarily dealt with viruses, misuses of resources, and probes and scans.:
- Non-profit teams stated that the majority of the incidents they handled were viruses or probes and scans.

Other types of incidents mentioned that had not been itemized in the survey list were spamming (10%) and harassment (3%).

In the Information Security Breaches Survey 2002, a thousand telephone interviews were conducted with various information security professionals from different sectors in the United Kingdom (UK). Supplementing these interviews were face-to-face interviews and web-based "polls." An Executive Summary (and pointer to the full technical report) of the survey results are available from Potter [Potter 02]. Sectors included in the survey were finance, telecommunications, technology, travel/leisure/entertainment, utilities/energy/mining, manufacturing, retail/distribution, property/construction, government/health/education/volunteer services, and professional/other services. Fifty-two percent of the participants were in IT management functions.

The following categories of security incidents suffered by UK businesses during the time-frame covered in the survey included the following categories of incident activity:

- virus infections
- unauthorized access to confidential data
- systems failure or data corruption
- hacking attacks on web sites

- staff misuse of company system
- fraud or theft using computer systems
- deletion of files
- "others"

Seventy-seven percent of the UK businesses reported security incidents caused by premeditated or malicious intent. Virus incidents were listed as the worst incidents (33%). The survey also indicated an increase in the percentage of attacks from external sources (66%) [Potter 02].

The survey also indicated that the UK businesses were most focused on resuming normal business operations (73%), followed by preventing similar incidents (68%), and preventing damage to the organization's reputation (61%). Reporting to law enforcement tended to be the least important concern to UK businesses (41%).

The 2003 Australian Computer Crime and Security Survey reported that 80% of computer attacks were virus-related, followed by insider abuse of Internet access/email/computer system resources (62%) [Australia 02].

#### 3.7.12 Number of Incidents

The number of incidents handled varies greatly by team. Some handle one incident a day, some handle hundreds. Of the teams participating in the survey, most handle less than 10 incidents per day:

- 38% handle 1–3 incidents per day
- 18% handle 4–8 per day
- 18% handle more than 15 per day

The participating teams reported the following regarding incidents handled per year:

- 10% handle under 50 incidents per year
- 24% handle 100–500 incidents per year; 14% handle 600–1,000 incidents per year
- 10% handle over 8,000 incidents per year (these were all military, research network, or non-profit CSIRTs)
- All of the banking and finance CSIRTs handle over 450 incidents per year.
- Education CSIRTs, on the average, handle between 1,000 and 4,000 incidents per year.
- One of the non-profit CSIRTs handles over 8,000 incidents per year.

#### 3.7.13 Secure Communications Mechanisms Used

CSIRTs must protect confidential and sensitive data at all times. This often means that a secure method of communication must be established when this data needs to be collected from another source or shared with other appropriate entities.

There are a variety of secure communications mechanisms used by CSIRTs. These can include

- public key cryptography
- secure faxes and phones
- secure intranets or extranets

The majority of the teams participating in the survey stated that they used Pretty Good Privacy (PGP) for secure communications (75%). This could be influenced by the fact that many of the participating teams were FIRST members and FIRST requires use of PGP. Other reported information included the following:

- All of the participating banking and finance teams use PGP and digital certificates.
- All of the education, information and communication, and other commercial CSIRTs use PGP.
- 63% of the military CSIRTs use secure intranets or extranets.
- 66% of the participating non-profit CSIRTs use PGP.
- All of the combined teams use PGP.
- 80% of the centralized dedicated teams use PGP.
- 75% of the distributed part-time teams use PGP and digital certificates to communicate securely.
- The distributed dedicated teams use the most number of tools, with 66% using PGP, digital certificates, secure phones, and secure intranets and extranets.

# 3.7.14 Coordination and Information Sharing

With the global interconnectedness of the Internet, it is likely that a team will need to coordinate with other external entities at some point. How those interactions occur, with whom, and at what level, will depend on a number of factors (guidance or direction from the parent organization, potential for investigations to occur, the mission and goals of the team, and the services provided). In most cases, the CSIRT is a third-party to the activity—generally they are not the victim or the perpetrator. However, they can be the liaison between affected sites in their constituency and other CSIRTs, external sites, law enforcement, or the media.

Effective teams will have a plan in place for how such coordination and interaction occurs so that when an event happens, the team is positioned to quickly and efficiently orchestrate such activities. This could include having pre-determined contacts set up (names, phone numbers, email addresses, encryption keys) and/or tools to support disseminating information (tools to extract relevant log information, mailing lists and mail merge tools to automate contacting sites, automated tools to look up contact information from whois servers, etc.). There may be pre-arranged non-disclosure agreements that are signed between the CSIRT and other external contacts (for example, trusted experts who might assist in incident or vulnerability analysis).

Identifying the appropriate level of detail for what data is shared with others might be worked out or negotiated prior to an event, but it has also been the case that such arrangements may need to be made as an incident is unfolding and the incident is being analyzed. To the extent that it is possible to determine beforehand who the team will share information with, how to contact them, at what level of detail data is provided, and the method for dissemination or access to that data, the more the CSIRT will be able to undertake such information sharing efficiently and effectively. Some level of trust will also have to be discussed and agreed to. This will involve what will be done with shared information, how confidential information will be exchanged, and also with whom this information will be shared.

Van Wyk discusses pulling together the key players and having a Crisis Action Meeting to determine appropriate actions for coordination and communication with others [van Wyk 01]. Part of such activity will determine what needs to be done allowing the team to then prioritize those actions. Schultz also provides suggestions for establishing relationships with external entities similar to those mentioned above [Schultz 02].

Depending on the CSIRT constituency and parent or host organization, who the CSIRT shares information and data with and who a CSIRT coordinates response with can vary. We asked the CSIRTs who participated in the survey with whom they coordinated their response and with whom they shared data. Their responses are discussed in the following two sections.

#### 3.7.14.1 With Whom Does the CSIRT Coordinate Activities?

CSIRTs coordinate response activities with internal departments and externally with other CSIRTs, law enforcement agencies, and security experts. Of the CSIRTs that participated in the survey,

- 66% coordinate their response activities with their CIO, IT and telecommunications departments, or law enforcement
- 58% coordinate with other CSIRTs
- 41% coordinate with their legal department

Other areas not included on the survey list that were mentioned as coordination partners include government organizations, investigators, CEOs, and system owners.

Looking at this information by sector,

- All of the participating banking and finance CSIRTs coordinate with their CIO, physical security department, law enforcement and investigators.
- All of the information and communication CSIRTs coordinate their response activities
  with their CIO, legal department, and public relations department. 75% of the information and communication CSIRTs also stated that they coordinated with law enforcement
  and other CSIRTs.
- All of the other commercial CSIRTs coordinate with business managers, the legal department, the public relations department, and other CSIRTs.
- There were no specific trends for educational, military, or non-profit CSIRTs.

Looking at this information by CSIRT model,

- 75% of the ad hoc teams coordinate with other CSIRTs.
- 100% of the coordination centers coordinate with their CIO and law enforcement.
- 83% of the centralized teams coordinate with law enforcement. 60% coordinate with their CIO. 50% stated that they coordinate with the CERT/CC. 50% also coordinate with other CSIRTs and security experts.
- 80% of the combined teams coordinate with law enforcement, while 60% coordinate with their CIO and their legal department.
- 100% of the distributed dedicated teams coordinate with their CIO and public relations department. 66% coordinate with law enforcement, other CSIRTs, and with their legal departments.
- 75% of the distributed part-time teams coordinate with other CSIRTs; 50% coordinate with their CIO, business managers, human resources department, physical security, legal department, public relations department, and law enforcement.

#### 3.7.14.2 With Whom Does the CSIRT Share Information?

The majority of CSIRTs share information with the CIO (66%), the IT and telecommunications departments (58%), law enforcement (58%), and other CSIRTs (55%). Others that were mentioned and not included in the original survey list of options were investigators. An interesting question to ask in future surveys would be what type of information is shared.

Looking at this information by CSIRT sector,

• 100% of the banking and finance CSIRTs share information with their CIO, their audit department, law enforcement, and their IT and telecommunications departments.

- 83% of the education CSIRTs share information with their CIO; 66% share information with business mangers, their IT and telecommunications department, and their legal department.
- 75% of the information and communication CSIRTs share information with their CIO, other CSIRTs, and law enforcement.
- 63% of military CSIRTs share information with other military organizations, their IT and telecommunications department, and their CIO.
- 100% of other commercial CSIRTs share information with their CIO and with other CSIRTs.
- 75% of the participating non-profit CSIRTs share information with law enforcement and other CSIRTs.

Looking at this information by CSIRT model,

- 100% of identified coordination centers share information with the CIO, law enforcement, and the IT and telecommunications departments.
- 70% of the centralized CSIRTs share information with their CIO and IT and telecommunications departments; 80% share information with law enforcement.
- 80% of the combined teams share information with other CSIRTs and law enforcement.
- 100% of the distributed dedicated teams share information with the CIO; 75% share information with business managers, IT and telecommunications departments, and law enforcement.
- 75% of distributed part-time teams share information with other CSIRTs and the IT and telecommunications departments; 50% share information with the CIO, business managers, and the human resources department.

# 3.7.15 Documenting Policies and Procedures

Documenting policies and procedures is one of the most important activities a CSIRT must undertake to be successful over the long term. Oppenheimer et al., in a booklet for system administrators published by SAGE, state that "security policies are among the most crucial elements of a security infrastructure." They go on to discuss key elements to consider in the policy design and implementation phase:

- How specific should the policy be?
- How much control should the policy enforce?
- What is the appropriate security policy structure? [Oppenheimer 97]

While these questions relate to system administration and security policies, they are still valid key elements in the design of policies and, modified slightly to focus on incident response issues, can apply equally well in the CSIRT environment.

Mandia captures it very nicely: "Words that go together: Sonny and Cher, Donnie and Marie, and Policies and Procedures. You cannot talk about one without the other" [Mandia 01]. In the CERT CSIRT Development Team training courses, we define CSIRT policies as "what you want to do" and CSIRT procedures as "the step-by-step instructions for how you do it."

In the absence of well-defined policies and procedures, incident handling staff (and your constituency for that matter) will make up their own rules and guidelines. The lack of these documents can be detrimental to the success of the CSIRT.

The *Handbook for CSIRTs* provides an overview of policy attributes, listing management endorsement, clarity, need, usability, implementation, and enforcement [West-Brown 03]. Included in the description of each of these attributes are tips or sample statements to help the reader in developing such policies. Some of the typical policy content features are also identified, along with suggestions about how these might be defined in the policy.

In a recent *InfoSecurity News* magazine devoted to computer forensics articles, Rothke discusses having an incident response staff and comprehensive policies and procedures, and states, "If there are no policies and procedures in place, there is no way to ascertain that things are being done properly" [Rothke 02].

Symantec's white paper on planning for incident response discusses the need to establish policies and procedures. "Without policies and procedures, employees have no understanding about what is and is not acceptable" [Symantec 02].

# 3.8 Changes in Intruder Attacks and Tools

As time goes by, the types of computer security incidents and attacks, along with methods, tools, and techniques used by intruders, continue to evolve. During the 1980s, intruders primarily exploited passwords and known vulnerabilities to gain unauthorized access to computer systems. Later, intruders moved on to exploit protocol flaws, examine source code for new security flaws, install network sniffer programs, use IP source address spoofing in attacks, and conduct widespread, automated scanning of the Internet to identify additional targets. In each of these progressions, the more knowledgeable intruders have transferred their "expertise" to novices by creating easy-to-use exploitation scripts and increasingly sophisticated toolkits, while taking advantage of the currently available technologies.

Figure 14 demonstrates how the required intruder knowledge (curved line) has decreased over time in comparison to the increase in the sophistication of attacks and intruder tools (straight line). Today intruders with little knowledge can execute sophisticated attacks with the click of a button, as the intruder tools have combined and automated tools for finding and exploiting vulnerable systems.

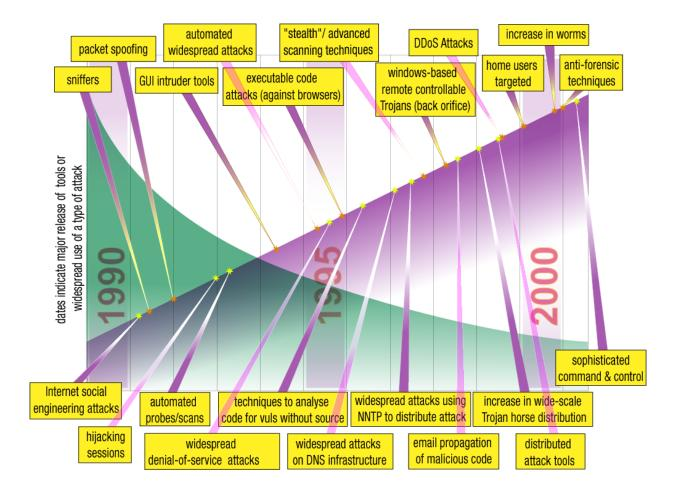


Figure 14: Attack Sophistication Versus Required Intruder Knowledge

In 2002, the CERT/CC published a short paper, "Overview of Attack Trends" [CERT 02b], which highlighted these major trends:

automation and speed of attack tools

The level of automation of attack tools continues to increase. Today's scanning tools use more advanced scanning patterns to maximize impact and speed. Some tools exploit identified vulnerabilities as part of the scanning activity, and others may self-initiate a new attack on those compromised systems, increasing the speed of propagation. Distributed attack tools have enabled attackers to manage and coordinate large numbers of deployed attack tools distributed across the Internet. These distributed attack tools can not only launch DoS attacks more efficiently, but also scan for other potential victims and compromise vulnerable systems, while taking advantage of readily available public communications protocols (such as Internet Relay Chat and instant messaging) to coordinate their functions.

• increasing sophistication of attack tools

Attack tools are more difficult to detect and discover, due to the anti-forensic nature, dynamic behavior, and modularity of these tools. Attack tool developers use techniques to hide the nature of their attack. Some tools can vary the patterns and behaviors at random, through predefined decision paths, or through direct intruder management. And the modularity of some tools can allow polymorphic tools to self-evolve, as well as tools that can run on multiple operating system platforms.

#### • faster discovery of vulnerabilities

The number of newly discovered vulnerabilities reported to the CERT/CC continues to double each year, making it more difficult for administrators to keep up to date with patches.

#### • increasing permeability of firewalls

Although firewalls are often relied upon to provide primary protection from intruders, technologies and protocols are being designed to bypass typical firewall configurations. Some of this also arises from increased demands for off-site access and more complex protocols being allowed through the firewall.

#### increasingly asymmetric threat

A single attacker can relatively easily employ a large number of distributed systems to launch devastating attacks against a single victim. Each Internet system's exposure to attack depends on the state of security of the rest of the systems attached to the global Internet.

#### increasing threat from infrastructure attacks

Attacks that affect key components of the Internet can broadly affect organizations and users who have increasing dependency on the Internet. Distributed DoS attacks, worms and viruses, attacks on the Internet Domain Name System (DNS)), and attacks against routers are among the infrastructure attacks that have the potential to disrupt day-to-day business. The impacts of these infrastructure attacks are denial of service, compromise of sensitive information, misinformation, and having time and resources diverted from other tasks.

These trends still hold true at the date of the publishing of this report. One trend that has actually continued to increase, creating a major impact on CSIRTs and their related constituencies, is the speed of attacks. With worms such as Slammer and Blaster, and mass email spreading viruses like Sobig.F, the time to respond to an incident has become drastically reduced. Because of this, CSIRTS and their constituencies need to be more prepared to take actions that previously might not have been acceptable, such as blocking certain types of traffic or shutting down certain services to stop the spread of activity. Some of the actions taken may cause undesirable affects. For example, when the Slammer worm hit in January 2003, many sites had to block SQL traffic, causing an impact on legitimate services running on non-infected systems, as part of a way to stop the worm from spreading. In cases such as these, CSIRT and IT staff have to take quick action; there may not be time for discussion with

service managers or customers. Such emergency situations need to be addressed in any response plans and in any authority given to the CSIRT.

The speed with which such malicious attacks spread have reinforced the need for a good incident response plan to be in place, including established channels of communication, identified response staff, notification lists, and established recovery policies and procedures. Involvement of the CSIRT in the configuration of the constituency infrastructure is also important, as the only response is often to stop the incident from happening at your site, by ensuring your site is not vulnerable or has good perimeter defenses and host configurations.

Other trends previously noted by the CERT/CC have warned of attacks against Windows-based targets, especially in DoS attacks, <sup>110</sup> as well as attackers increasingly targeting home users' systems because of their wide availability, high bandwidth, and relative lack of security. The CERT/CC has created a section on their web site for home users, <sup>111</sup> containing a number of articles, as well as a document titled "Home Network Security." <sup>112</sup>

These trends outlined by the CERT/CC indicate that organizations relying on the Internet face significant challenges to ensure that their networks operate safely and that their systems continue to provide critical services even in the face of attack.

## 3.8.1 Impact on Incident Response

The growing threats caused by intruder attack trends have affected the way in which CSIRT staff must respond. The sheer number of attacks that are detected and reported continues to rise, with many CSIRTs typically seeing a doubling (or more) in the rate of new incident reports with each passing year. Annual incident statistics posted by the CERT/CC<sup>113</sup> and the CSI/FBI Computer Crime and Security Surveys<sup>114</sup> are frequently cited as examples of the growing rate of incident reports.

112 CMU/SEI-2003-TR-001

٠

<sup>110 &</sup>quot;Trends in Denial of Service Attack Technology"

<sup>&</sup>lt;http://www.cert.org/archive/pdf/DoS\_trends.pdf>

<sup>111 &</sup>lt;http://www.cert.org/homeusers/>

<sup>&</sup>quot;Home Network Security" < http://www.cert.org/tech\_tips/home\_networks.html>

<sup>113 &</sup>lt;a href="http://www.cert.org/stats/cert">http://www.cert.org/stats/cert</a> stats.html>

<sup>114 &</sup>lt; http://www.gocsi.com/press/20030528.jhtml>

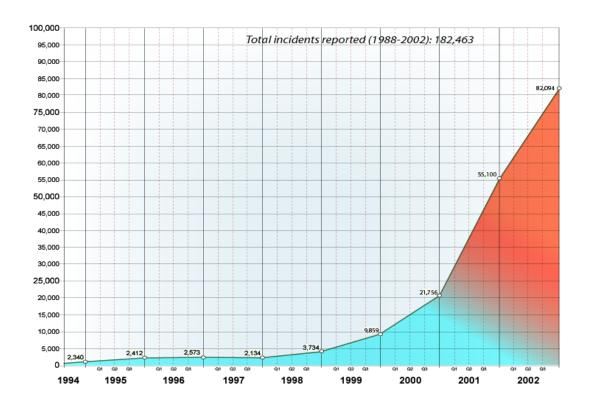


Figure 15: CERT/CC statistics on Incidents Reported from 1994 to 2002

In addition to the ever-increasing volume of incident reports, the rate at which new vulner-abilities are discovered also continues to increase.

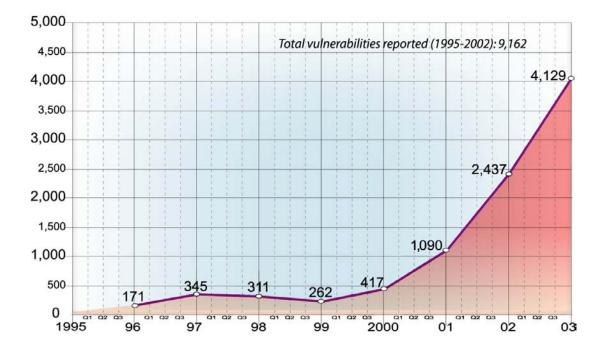


Figure 16: CERT/CC Statistics on Vulnerabilities Reported from 1995 to 2002

As the volume of incident and vulnerability reports continue to rise, <sup>115</sup> and the automation and speed of many attack tools continue to increase, CSIRT and information security staff members now have less time to react to new threats. For example, where the 1999 Melissa virus propagated around the Internet within days, the 2000 Love Letter worm circulated the globe in one day, the 2001 Code Red and Nimda worms reached global saturation in less than 18 hours, and the 2003 SQL/Slammer Worm reached saturation on vulnerable servers within in 10-18 minutes. Every passing minute of unprotected exposure or delayed response against an attack increases the likelihood that that attack may succeed or have some detrimental effects against the vulnerable target. The rapid spread of attacks points to the fact that reactive activities alone cannot sustain CSIRT work. CSIRTs must work with organizations to proactively protect systems and resources.

# 3.9 Legal Issues and Cyber Crime Laws

Although the analysis of computer security incidents often focuses on the technical issues of an incident (primarily the "what" and the "how"), there may be occasions when a CSIRT might need to become involved in the investigative process (the "who" and the "why"), or at least work closely with those who have such an investigative role. If there is any intention to report an incident to the appropriate law enforcement agencies, it will be important for CSIRT members to understand the legal issues involved and to have some familiarity with the relevant laws in the affected jurisdiction.

Generally, computer crimes include traditional crimes (such as theft and fraud) that are committed with the use of computers, and cyber crimes that are committed against computers (viruses, denial of service attacks). In addition to statutory laws that have been enacted by legislatures, there are also common laws or case laws that are the result of court decisions and judicial opinions. While the statutory computer crime laws continue their slow growth and evolution, new case laws are also developing on an ongoing basis.

It is important for CSIRT members to also be familiar with any privacy laws that provide protection to others, in order to avoid the possible suppression of any improperly gathered evidence that is intended to be presented in a court of law, as well as to avoid potential criminal or civil liability. (In many jurisdictions, for example, laws may prohibit the unlawful interception of, or access to, transmitted and stored data and communications; this may also include prohibiting access to that data by system administrators or incident handlers if certain conditions are not met.)

114 CMU/SEI-2003-TR-001

See <a href="http://www.cert.org/stats/cert\_stats.html">http://www.kb.cert.org/vuls></a>.

Furthermore, CSIRT members must be familiar with any laws or regulations that may affect their incident response and coordination efforts, such as requirements to notify others in the event of a security breach. (For example, a 2003 law in the state of California requires anyone who "conducts business" with any California resident to disclose any breach of security of a system involving the unauthorized acquisition of the resident's unencrypted personal information. Several specific laws and regulations will be mentioned in the next sections.

In recent years, guidelines and standards for obtaining and handling computer evidence have been developed by a number of sources. For example, the International Organization on Computer Evidence (IOCE)<sup>117</sup> developed a short set of principles for standardizing the recovery of computer-based evidence.<sup>118</sup> In the United States, the Department of Justice has published detailed manuals for "Searching and Seizing Computers and Obtaining Electronic Evidence in Criminal Investigations"<sup>119</sup> and the National Institute of Justice (NIJ) guide "Electronic Crime Scene Investigation: A Guide for First Responders."<sup>120</sup>

The U.S. Secret Service and the International Association of Chiefs of Police<sup>121</sup> have published "Best Practices for Seizing Electronic Evidence." And the Internet Society has published a Best Current Practice (BCP 55/RFC 3227) on "Guidelines for Evidence Collection and Archiving." <sup>123</sup>

As applicable laws may be varied and numerous, and the interpretation of some laws might not be obvious or straightforward, it is highly recommended to seek the guidance of knowledgeable legal counsel, as well as management, in determining the response to a computer security incident. Such legal guidance should be incorporated into all incident response policies and procedures. Because of this, it is often recommended that a team should look to establish a working relationship with local law enforcement and with their own legal counsel.

# 3.9.1 International Cyber Crime Laws

It is still the case that many nations do not yet have effective laws to address computer crimes. But recent efforts by a number of different countries and organizations are setting the stage for the harmonization of substantive and procedural laws among multiple nations, and

California Civil Code Section 1798.82 <a href="http://www.leginfo.ca.gov/">http://www.leginfo.ca.gov/</a>

<sup>117 &</sup>lt;a href="http://www.ioce.org/">http://www.ioce.org/</a>

<sup>118 &</sup>lt;a href="http://www.ioce.org/G8\_proposed\_principles">http://www.ioce.org/G8\_proposed\_principles</a> for forensic evidence.html>

<sup>119 &</sup>lt;a href="http://www.cybercrime.gov/s&smanual2002.htm">http://www.cybercrime.gov/s&smanual2002.htm</a>

<sup>120 &</sup>lt;a href="http://www.ojp.usdoj.gov/nij/pubs-sum/187736.htm">http://www.ojp.usdoj.gov/nij/pubs-sum/187736.htm</a>

<sup>121 &</sup>lt;a href="http://www.theiacp.org/">http://www.theiacp.org/>

<sup>122 &</sup>lt;a href="http://www.secretservice.gov/electronic">http://www.secretservice.gov/electronic</a> evidence.shtml>

<sup>123 &</sup>lt;ftp://ftp.rfc-editor.org/in-notes/rfc3227.txt>

enabling better cooperation and assistance between nations during the course of computer crime investigations involving systems in different jurisdictions.

On the international front, the Council of Europe<sup>124</sup> worked for over four years to draft a Convention on Cybercrime (ETS no. 185),<sup>125</sup> which was adopted by the Committee of Ministers of the Council of Europe and opened for signatures in 2001. Although this Convention has not yet entered into force as of this writing (it is still awaiting ratification in 2003), this is the first international treaty focused on computer crimes. The chapters in the Convention on Cybercrime include measures to be taken at the national level (by each party acceding to the treaty) on both substantive criminal law (defining certain criminal offenses, to allow national laws to be harmonized) and procedural law (defining investigation and criminal procedures to be brought more closely into line with each other). The criminal offenses defined in the Convention include

- offences against the confidentiality, integrity and availability of computer data and systems (illegal access; illegal interception; data interference; system interference; and misuse of devices)
- computer-related offences (computer-related forgery; and computer-related fraud)
- content-related offences (offences related to child pornography)
- offences related to infringements of copyright and related rights

The CoE Convention on Cybercrime also addresses principles relating to international cooperation and mutual assistance (including setting up a 24x7 point of contact for facilitating investigations of computer crimes). In 2003, the first Additional Protocol to the Convention on Cybercrime (ETS no. 189) <sup>126</sup> was opened for signatures, which would extend the Cybercrime Convention's scope to also criminalize acts of a racist or xenophobic nature committed through computer systems.

The European Union (EU<sup>127</sup>) has also taken steps to fight high-tech crime and illegal content on the Internet. <sup>128</sup> In 1999, the EU adopted a four-year funding program, the Safer Internet Action Plan, or IAP (Decision No. 276/1999/EC<sup>129</sup>) "on promoting safer use of the Internet by combating illegal and harmful content on global networks"; an amendment (Decision No.

116 CMU/SEI-2003-TR-001

.

<sup>124 &</sup>lt;a href="http://www.coe.int/">http://www.coe.int/>

<sup>&</sup>lt;a href="http://conventions.coe.int/Treaty/EN/WhatYouWant.asp?NT=185">http://conventions.coe.int/Treaty/EN/WhatYouWant.asp?NT=185</a>

<sup>&</sup>lt;a href="http://conventions.coe.int/Treaty/EN/WhatYouWant.asp?NT=189">http://conventions.coe.int/Treaty/EN/WhatYouWant.asp?NT=189</a>

<sup>127 &</sup>lt; <a href="http://europa.eu.int/">http://europa.eu.int/</a>>. The European Union's three primary decision-making bodies are the European Parliament, the Council of the European Union, and the European Commission. See The European Union at a glance <a href="http://europa.eu.int/abc-en.htm">http://europa.eu.int/inst-en.htm</a>>, and Institutions of the European Union <a href="http://europa.eu.int/inst-en.htm">http://europa.eu.int/inst-en.htm</a>>.

<sup>28 &</sup>lt;a href="http://europa.eu.int/information">http://europa.eu.int/information</a> society/topics/telecoms/internet/crime/text en.htm>

<sup>129 &</sup>lt;a href="http://europa.eu.int/eur-lex/pri/en/oj/dat/1999/1\_033/1\_03319990206en00010011.pdf">http://europa.eu.int/eur-lex/pri/en/oj/dat/1999/1\_033/1\_03319990206en00010011.pdf</a>

1151/2003/EC<sup>130</sup>) was adopted in 2003, calling for a two-year extension of the IAP (through 2004) and adapting its scope and implementation. The European Commission also adopted a proposal for a Council Framework Decision on attacks against information systems, <sup>131</sup> consistent with the CoE Convention on Cybercrime, to approximate criminal law for illegal access to and interference with information systems, and to ensure the greatest possible police and judicial cooperation in the area of criminal offences related to attacks against information systems. This proposal for a decision was amended and approved by the European Parliament, and is now (as of this writing) waiting final decision and signature to be enacted. The European Commission's Information Society Directorate-General has also commissioned and funded a CSIRT Handbook of Legislative Procedures, <sup>132</sup> to assist European CSIRTs with a guide that "matches technical descriptions of incidents to the legal framework of the country in question and details procedures for working with law enforcement to respond to incidents." <sup>133</sup> This handbook was published in paper form in September 2003.

The "Group of 8" (G8) major industrial democracies <sup>135</sup> has held summits, meetings, and workshops and has proposed recommendations for the fight against high-tech and Internet-based crimes, which may influence the standardization of other laws in the future. The G8 Lyon Group <sup>136</sup> (formerly the Senior Experts Group on Transnational Organized Crime) has worked on technical as well as legal issues (judicial cooperation, law enforcement projects, high-tech crime) to fight transnational organized crime, including the establishment of a network of 24-hour points of contact in many countries around the world. <sup>137</sup> Recent G8 meetings have focused on safety and confidence in cyber space, and on combating high-tech crime. <sup>138</sup>

In 2000, the United Nations (UN) General Assembly adopted the "United Nations Convention Against Transnational Organized Crime" to promote cooperation to prevent and combat transnational organized crime more effectively. Although not specifically focused on cyber crimes, the articles in the Convention will apply to high-tech criminal investigations, by providing the legal framework to harmonize different legal systems and to overcome traditional problems associated with international cooperation and mutual assistance.

<sup>&</sup>lt;sup>130</sup> <a href="http://europa.eu.int/eur-lex/pri/en/oj/dat/2003/1">http://europa.eu.int/eur-lex/pri/en/oj/dat/2003/1</a> 162/1 16220030701en00010004.pdf>

<sup>131 &</sup>lt;a href="http://europa.eu.int/eur-lex/en/com/pdf/2002/com2002">http://europa.eu.int/eur-lex/en/com/pdf/2002/com2002</a> 0173en01.pdf>

<sup>132 &</sup>lt;http://www.iaac.org.uk/csirt.htm>

<sup>&</sup>lt;a href="http://www.iaac.org.uk/csirt/CSIRT Handbook-v24.pdf">http://www.iaac.org.uk/csirt/CSIRT Handbook-v24.pdf</a>. "Handbook of Legislative Procedures of Computer and Network Misuse in EU Countries for assisting Computer Security Incident Response Teams (CSIRTs)"

The handbook can be obtained from RAND Europe at the following address: RAND Europe - Leiden, Newtonweg 1, 2333 CP Leiden, The Netherlands. Tel. +31 71 524 5151; Fax +31 71 524 5191.

<sup>&</sup>lt;a href="http://www.g8.utoronto.ca/">http://www.g8.utoronto.ca/</a>. The G8 countries consist of Canada, France, Germany, Italy, Japan, Russia, the United Kingdom, and the United States, plus representatives from the European Union.

<sup>136 &</sup>lt;a href="http://www.g8.utoronto.ca/crime/">http://www.g8.utoronto.ca/crime/</a>

<sup>137 &</sup>lt;a href="http://www.g8.utoronto.ca/adhoc/crime99.htm">http://www.g8.utoronto.ca/adhoc/crime99.htm</a>

<sup>138 &</sup>lt;a href="http://www.mofa.go.jp/policy/i\_crime/">http://www.mofa.go.jp/policy/i\_crime/</a>

<sup>139 &</sup>lt;http://www.odccp.org/crime\_cicp\_convention.html>

# 3.9.2 United States Cyber Crime Laws

In the United States, the Computer Fraud and Abuse Act (18 U.S.C. 1030<sup>140</sup>) has been one of the primary legal instruments for fighting computer intrusions. In addition to the offenses outlined in Section 1030, dealing with unauthorized access to computers, other sections of Title 18 of the United States Code describe other federal offences related to activity in connection with access devices, destruction and denial of service, and unlawful access to transmitted or stored communications. The U.S. Department of Justice, Computer Crime and Intellectual Property Section (CCIPS), has created a web site to provide information about computer crime and intellectual property crime laws, policies, cases, and other documents. (See list of laws and URLs in Appendix D.)

At the state level, individual states have also created their own legislation addressing computer crime activity within their jurisdictions. Most state laws are available online, and a number of sites that provide links to state computer crime laws are included in Appendix D.

In addition to the above federal and state statutory laws, some industries or sectors may also be subject to additional federal regulations or special requirements that relate to information security, data protection, and privacy issues in their particular industry or sector. For example, in the United States, health insurance and health care providers and the financial services industry (including banks and insurance companies) are required to protect consumer data and establish safeguards to protect the privacy and disclosure of nonpublic personal information, as outlined in the Health Insurance Portability and Accountability Act) (HIPAA)<sup>141</sup> and the Gramm-Leach-Bliley Act, <sup>142</sup> respectively. And U.S. federal government agencies are responsible for ensuring the information security of their systems, including performing annual independent evaluations, as outlined by the Federal Information Security Management Act (part of the E-Government Act of 2002). <sup>143</sup> Under FISMA, all U.S. federal agencies are also required to establish an incident response capability and procedures for detecting, reporting, and responding to security incidents.

# 3.10 Current Projects

Throughout the CSIRT and computer security community many interesting projects are being organized that may be of benefit to other CSIRTs. This benefit may range from the introduc-

118 CMU/SEI-2003-TR-001

-

Search the United States Code for a specific section at <a href="http://uscode.house.gov/usc.htm">http://uscode.house.gov/usc.htm</a>.

<sup>141 &</sup>lt;a href="http://frwebgate.access.gpo.gov/cgi-">http://frwebgate.access.gpo.gov/cgi-</a>

bin/getdoc.cgi?dbname=104 cong public laws&docid=f:publ191.104.pdf>

<sup>142 &</sup>lt;a href="http://frwebgate.access.gpo.gov/cgi-">http://frwebgate.access.gpo.gov/cgi-</a>

bin/getdoc.cgi?dbname=106 cong public laws&docid=f:publ102.106.pdf>

<sup>143 &</sup>lt;a href="http://frwebgate.access.gpo.gov/cgi-">http://frwebgate.access.gpo.gov/cgi-</a>

bin/getdoc.cgi?dbname=107\_cong\_public\_laws&docid=f:publ347.107.pdf>

tion of knowledge resources, tools, or standards that may help a CSIRT's day-to-day operations to organizational projects that try to facilitate coordination and collaboration between CSIRTs.

The projects below have been grouped into the following categories: Coordination and Collaboration, Standards, Incident Data Collection, Tools, Information Resources, and Research. It is a selection of known projects as of September 2003. This is not a comprehensive list; if you have suggestions for inclusions please send them to csirt-info@cert.org.

Note that these projects are mentioned here for information purposes only. Inclusion in this report does not constitute an endorsement by the CERT/CC.

#### 3.10.1 Coordination and Collaboration

There has been considerable discussion in the CSIRT community about efforts to establish communication and coordination mechanisms between CSIRTs in various geographical regions that have a need to work together due to their close proximity or shared issues. Methods being investigated include establishing operational incident coordination mechanisms and establishing forms or formats for exchanging incident data.

Reviewing and following these types of projects can provide CSIRTs with a resource for keeping up to date on trends, issues, and tools that are discussed. These projects can also provide ideas for other teams that plan to perform similar activities.

#### 3.10.1.1 CSIRT Task Force for European CSIRTs

As discussed in Section 2.3.3, this task force sponsored by TERENA helps coordinate incident response and prevention in the European Community. The TF meets three times a year, provides a mailing list, and is involved in numerous ongoing projects such as the Clearinghouse for Incident Handling Tools and the development of IODEF. The TF works to facilitate collaboration and information exchange between European CSIRTs. The web site for the TF-CSIRT includes meeting minutes and copies of various presentations and CSIRT overviews presented at the meetings [TERENA 03].

For more information see:

http://www.terena.nl/tech/task-forces/tf-csirt/

CMU/SEI-2003-TR-001 119

\_

Some projects may actually fall in more than one category, but are discussed in just one for ease of organization.

#### 3.10.1.2 Trusted Introducer for CSIRTs in Europe

As discussed in Section 2.3.3, this service was originally sponsored by TERENA to create a method for the validation and introduction of CSIRTs into the European CSIRT community. Besides providing a directory of all known CSIRTs in Europe, the Trusted Introducer (TI) provides an accreditation framework. CSIRTs that meet a set of requirements are designated as accredited teams. These criteria include publishing their contact information and cryptographic keys and key policies. Teams must also agree to support the TI process that ensures that the information available about a team is updated at regular intervals. Part of the information from accredited teams is published, while more internal information about policies is restricted to the community of accredited teams. When accredited status is achieved, teams can participate in additional services such as closed mailing lists and information exchange meetings.

The TI process has been in operation since September 2000 and is supervised by a TI Review Board elected from the accredited teams [TI 03].

For more information see:

http://www.ti.terena.nl/

#### 3.10.1.3 eCSIRT.net – The European CSIRT Network

eCSIRT.net is a project funded under the European Information Societies Technology program and started July 1, 2002.<sup>145</sup> The project focuses on the deployment of techniques to help meet the needs of existing teams for cooperating and exchanging incident-related data. The project will also look at methods for CSIRTs to collect shared data for statistical and knowledge-base purposes. The project states that it will serve the following goals [eCSIRT 03]:

- Establish a standardized and unambiguous exchange of incident-related information between the CSIRTs involved.
- Establish the collection of standardized and unambiguous incident statistics to serve the CSIRTs involved and, in a generalized fashion, serve the information needs of a wider audience.
- Establish the collection of standardized and unambiguous incident-related data, followed by intelligent generation of warnings and emergency alerts based on that integrated dataset, to serve the CSIRTs involved.

While there is the recognized need for more European CSIRTs, this project does not address the need for additional CSIRTs in particular, although its results will affect any CSIRT, whether existing or new, as the techniques that will be brought to fruition in the project will be shared with the rest of the European CSIRT community.

The project will first attempt to establish a "standardized and unambiguous" language for data exchange. The project will use and build on IODEF and IDMEF work done by the IETF and TF-CSIRT. eCSIRT.net aims at employing IODEF, IDMEF, and other relevant techniques in an operational setting between European national research network CSIRTs involving two commercial companies active in the CSIRT market.

The technical work is organized as follows:

- preparation phase ("defining a common language")
- usage phase ("using the common language between partners")
- clearinghouse function ("gathering incident statistics from partners using the common language")
- alert function ("gathering incident data from partners to derive early warnings and emergency alerts from, and spread these to partners securely")

More can be read at: http://www.ecsirt.net/

### 3.10.1.4 European Information Security Prevention Programme

According to its web site, "The European Information Security Promotion Programme (EISPP) is a project co-funded by the European Community under the Fifth Framework Programme. The EISPP project aims to develop a European framework, not only to share security knowledge but also to define the content and ways of disseminating security information to SMEs. <sup>146</sup> By providing European SMEs with the necessary IT security services, they will be encouraged to develop their trust and usage of e-commerce, leading to increased and better opportunities for new business....The project, started in June 2002 with an expected duration of 18 months, is run by a consortium of private sector organisations comprising CERTs, ISP/ASPs, and security professional organisations" [EISPP 03].

One of the objectives of the program is to "Set up a network of expertise among the European CERTs that will allow them to share and enhance their own preventative material and to 'open' it to the other CERTs and organisations involved in prevention" [EISPP 03].

For more information please see: <a href="http://www.eispp.org/">http://www.eispp.org/</a>

<sup>&</sup>quot;SME" stands for "small and medium enterprises."

### 3.10.1.5 Asia Pacific Computer Emergency Response Team (APCERT)

As discussed in Section 2.3.4, this coordination initiative was established to encourage and support cooperation between CSIRTs in the Asia Pacific region. The mission of the APCERT is to maintain a trusted contact network of computer security experts in the Asia Pacific region to improve the regions' awareness and competency in relation to computer security incidents.

For more information please see: http://www.apcert.org/

# 3.10.2 Standards for Sharing or Collecting Information

As mentioned earlier, there are no standard mechanisms adopted by all teams to share information, collect incident data, or develop CSIRT publications. There is much discussion today that some standards for performing these tasks would simplify the sharing of information and the synthesis of this information into a picture of overall incident activity around the globe.

A variety of standards for collecting and sharing data and information are currently being presented for review and comment in the CSIRT community. CSIRTs will want to follow these developments and the evolution of standards to determine if they are of benefit to their team. The standards may be able to be adopted as they are or adapted to fit the information exchange needs of the CSIRT. They can also be used to help determine fields and formats for incident tracking systems or be incorporated into other incident handling tools and products.

Teams can actively participate in the standards work by serving on working groups, reviewing and commenting on standards, or testing them in their environment. Some of the current standards work going on is described below.

## 3.10.2.1 IETF Incident Handling Working Group (INCH WG)

This working group was established to create a standard that will support a representation of common data needed in incident handling. The WG plans to do this by creating a data model that can be used for the exchange of incident or vulnerability data and information. The INCH WG will build on the work started by the IODEF<sup>147</sup> project in the TERENA TF-CSIRT community. This project looked for a structured method of exchanging data between CSIRTs using XML.

122 CMU/SEI-2003-TR-001

•

IODEF is the Incident Object Definition and Exchange Format. More information on this project can be found at <a href="http://www.ietf.org/rfc/rfc3067.txt">http://www.ietf.org/rfc/rfc3067.txt</a>>.

According to the INCH WG Charter and Scope, "The purpose of the Incident Handling Working Group is to define data formats for communication between

- a CSIRT and its constituency (e.g., users, customers, trusted reporters) which reports system misuse;
- a CSIRT and parties involved in an incident investigation (e.g., law enforcement, attacking site); and
- collaborating CSIRTs sharing information" [INCH 02].

Deliverables and outputs from the working group include:

- "A document describing the high-level functional requirements of a data format for collaboration between CSIRTs and parties involved when handling computer security incidents.
- A specification of the extensible, incident data language that describes the data formats that satisfy the requirements.
- Guidelines for implementing the WG data format (Output #2 of the WG).
- A set of sample incident reports and their associate representation in the incident data language" [INCH 02].

For more information see:

http://www.ietf.org/html.charters/inch-charter.html

## 3.10.2.2 IETF Intrusion Detection Working Group (IDWG)

According to the charter of this working group, "The purpose of the Intrusion Detection Working Group is to define data formats and exchange procedures for sharing information of interest to intrusion detection and response systems, and to management systems which may need to interact with them" [IDMEF 02].

The IDMEF data model and XML data definition document can be read at: <a href="http://www.ietf.org/internet-drafts/draft-ietf-idwg-requirements-10.txt">http://www.ietf.org/internet-drafts/draft-ietf-idwg-requirements-10.txt</a>

For more information see:

http://www.ietf.org/html.charters/idwg-charter.html

## 3.10.2.3 Common Advisory Interchange Format (CAIF)

The purpose of this project is to design a standardized structure and format for creating and exchanging security advisories [CAIF 02]. A subscriber mailing list and a description of the CAIF requirements are available from the project's web site.

For more information see:

http://cert.uni-stuttgart.de/projects/caif/

# 3.10.2.4 Guidelines for Evidence Collection and Archiving (RFC 3227, Best Practice)

This RFC provides high-level guidelines for collecting and archiving data related to an intrusion. It presents best practice recommendations for determining volatility of data, deciding what to collect, performing the collection, and determining how to store and document the data. It also brings up topics to consider concerning privacy and legal issues when collecting intrusion data.

For more information see:

http://www.ietf.org/rfc/rfc3227.txt

#### 3.10.2.5 Australian Standard for Managing IT Evidence (HB-171-2003)

This standard "provides guidance on the management of electronic records that may be used as evidence in judicial or administrative proceedings, whether as a plaintiff, defendant, or witness." It specifically deals with litigation in Australia, but is based on general best practices in forensic evidence collection and IT security [HB171].

For more information see:

http://www.standards.com.au/catalogue/script/Details.asp?DocN=AS342335504743

# 3.10.2.6 Expectations for Computer Security Incident Response (RFC 2350, Best Practice)

One of the older best practice documents that involved CSIRTs was the "Expectations for Computer Security Incident Response" RFC. This document provides guidance on the type of information that should be published to a CSIRT's constituency and to other CSIRTs. It discusses defining the CSIRT's mission, charter, constituency, services, policies, and procedures.

For more information see:

http://www.ietf.org/rfc/rfc2350.txt

#### 3.10.3 Incident Data Collection

New teams are always looking for tools to not only help them collect incident data but also to compare how their incident activity compares with other sites and organizations. During an incident, a team will often need to determine if what they are seeing is limited to their systems or is more widespread. Various organizations have been developing tools or mecha-

nisms for collecting, correlating, and synthesizing incident data. Some of these projects and tools are described below.

#### 3.10.3.1 AirCERT

The AirCERT (Automated Incident Reporting) is a development project by the CERT/CC to automate the reporting of incident data in a manner so that data can easily be summarized and queried to provide a view of network activity. It involves the placement of Internet-based security event sensors on the networks of various organizations attached to the Internet. These sensors will log locally selected information on detected security events and anomalies to both a local database and a central database located at the CERT/CC. The local organization can decide what, if any, data is passed to the CERT/CC and can sanitize the data as desired. The CERT/CC has developed a prototype of this system using open source and low-cost components. The current prototype is based on collecting data using Snort, an open source IDS. Future prototypes will look at collecting data from other IDS, including off-the-shelf products.

The following components are available for download and use:

- Snort XML plug-in
- Analysis Console for Intrusion Databases (ACID). ACID is a PHP-based analysis engine
  for searching and processing a database of security events generated by various IDSes,
  firewalls, and network monitoring tools.

For more information see:

http://www.cert.org/kb/aircert/

### 3.10.3.2 CERT/CC Current Activity

The CERT/CC Current Activity web page is a regularly updated summary of the most frequent, high-impact types of security incidents currently being reported to the CERT/CC. Any security incidents can be reported to the CERT/CC via their incident reporting form located at <a href="http://www.cert.org/reporting/incident">http://www.cert.org/reporting/incident</a> form.txt or via email to cert@cert.org.

CERT/CC also summarizes the scanning activity that is currently being reported to it. This information can be viewed at <a href="http://www.cert.org/current/scanning.html">http://www.cert.org/current/scanning.html</a>.

Anyone submitting logs and data should ensure that the information has been appropriately sanitized or is submitted in a secure manner.

For more information see:

http://www.cert.org/current/

http://www.cert.org/contact\_cert/

### 3.10.3.3 Distributed Intrusion Detection System (DShield.org)

DShield.org is an organization that facilitates information collection by providing a method for submitting firewall logs into a database where the information can be tracked and queried. The identities of destination IPs and hosts are protected and information is not shared with third parties. DShield.org allows this information to be summarized to produce various reports and summaries, such as the

- top 10 offending IPs or hosts
- top 10 most probed ports
- lists of ports that sites might want to block

Participants can register or can submit logs anonymously. Logs are submitted using prewritten programs available from the DShield.org site, by using third party programs that are configured to submit logs to DShield.org, or by using programs participants have written themselves. They can also be submitted via a web interface at the site or via email. DShield.org is sponsored by the SANS Institute [DShield 03].

Anyone submitting logs and data should ensure that the information has been appropriately sanitized or is submitted in a secure manner.

For more information see: http://www.dshield.org/

### 3.10.3.4 Incidents.org

Incidents.org is another organization sponsored by the SANS Institute. Their purpose, according to their web site, is to monitor the current threats to the Internet. This is done through the collection of intrusion detection and firewall data from volunteers around the globe. Instructions for participating are given at the site. Participants receive special client software to use to submit data. There is an analyst on duty who monitors the data for anomalies and threats. Other resources available are a mailing list and a "Handlers Diary" that analyzes the current data collected and provides security resources and technical tips [Incidents 03].

Anyone submitting logs and data should ensure that the information has been appropriately sanitized or is submitted in a secure manner.

For more information see: http://www.incidents.org/

http://www.incidents.org/faq/

### 3.10.4 Tools

There are really very few tools that have been specifically created for incident response and incident handling except for some of the products mentioned in the incident data collection section above and customized tools created by CSIRTs themselves.

Many of the tools that are used by CSIRTs are also tools used by system and network administrators. Various organizations have created tool archives that provide access to or review of security and incident response tools. One of those projects is described below.

### 3.10.4.1 Clearinghouse for Incident Handling Tools (CHIHT)

Through the TERENA TF-CSIRT, a project and site has been established to serve as a clear-inghouse for incident handling tools. The tools listed are based on the experience and usage of various European CSIRTs. The tools are listed for other teams to review and not as recommendations for use. The tools are categorized in the following manner [CHIHT 03]:

- evidence gathering tools
  - examining media
  - examining systems and processes
- evidence investigation tools
  - analyzing evidence
  - checking identities and contacts
- system recovery tools
- CSIRT procedures
  - incident tracking and reporting
  - incident archives
  - communications
- remote access tools
  - remote network access
  - secure dial-up access
  - secure tunnels
- proactive tools
  - network auditing
  - host auditing
  - security management
  - network monitoring and traffic analysis
  - network intrusion detection

For more information see:

http://chiht.dfn-cert.de/

### 3.10.5 Research

CSIRTs and security experts are always looking to understand the intruder community better to help teams and sites proactively protect their systems, networks, and critical assets. With the computer security and incident response discipline still being relatively new, there are different research projects currently in progress related to learning more about securing networks and systems and also about effective incident handling. The following is one project in progress.

### 3.10.5.1 The Honeynet Project

The Honeynet Project is a non-profit research group composed of volunteers from the security field who are interested in researching tools, techniques, and activities of the intruder community through the use of a Honeynet [Honeynet 03].

A Honeynet is essentially a network of systems deployed in a controlled environment that can be watched and monitored for attacks and intruder activity. By watching attacks and probes against the system or by monitoring how the system is compromised and used to attack others, the system owners can learn about the techniques and tools used by the intruder community. This information can then be used to improve the knowledge and understanding of other computer security professionals.

The Honeynet Project is now in the third of four phases. The first phase provided a proof of concept and provided the opportunity to capture and study attacks. The second phase was to improve the methodology for the implementation, infrastructure, and deployment of a Honeynet. The third phase, starting in 2003, is to develop a bootable CD that will allow participants to easily deploy a standardized Honeynet. The fourth phase will be to develop a system to automatically collect and synthesize data from the various Honeynet research projects. The main purposes of the project are to raise awareness, teach and inform, and do research.

For more information see:

http://www.honeynet.org/

### 3.11 Current Problems

Problems and challenges faced by CSIRTs that are commonly mentioned in classes, conferences, or other discussion venues include

- lack of funding
- lack of management support
- lack of trained incident handling staff

- lack of clearly defined mission and authority
- lack of coordination mechanisms

These issues were echoed by those participating in the CSIRT Organizational Survey when asked about what are the biggest challenges facing their CSIRT. There was not one specific challenge that was consistently listed or more frequently listed by the participating teams. There was also not one particular type of challenge seen more by CSIRTs in any one sector or any category or type of CSIRT. Survey results related to challenges faced by CSIRTs are shown in Table 14.

Table 14: Challenges Faced by CSIRTs

Challenge	Percentage of Respondents
rapid growth of incident volume and workloads (including massive virus and worm incidents)	14%
needing more budget and/or resources	14%
getting and retaining good staff	14%
management's and business managers' attitude about security, and the difficulty in convincing them of the need for secure practices and response procedures	10%
issues relating to the coordination and collaboration between units, CSIRTs, and sites	10%
getting more projects and work as they got better at their job was a challenge since the workload kept growing	7%
collection and dissemination of information and follow-up from sites	7%
defining the role or authority of the CSIRT	7%

### Other challenges cited included

- under-reporting and covering up of incidents by customers
- skill and knowledge at customer sites
- difficulty in prioritizing who gets what assistance
- difficulty in telling administrators what to do
- space issues
- setting up the CSIRT

### 3.12 Resources

### 3.12.1 Case Study Examples

Many of the books listed in our bibliography contain case studies. Some of the information provided by the authors is based on their own incident handling experiences or comes from discussions with victims who have reported or suffered computer security incidents.

In *Hacker's Challenge*, [Schiffman 01] the author devotes the entire book to analyzing 20 case study "war stories" that test a reader's incident response skills by providing a description of pertinent information relating to the case study. The book contains the solutions to each scenario, providing detailed descriptions of the analyses performed, excerpts of logs and screen captures, and suggestions on response/mitigation strategies.

Other books referenced in this report [Mandia 01, Schultz 02, van Wyk 01] also include example scenarios or case study reports, some containing examples of packet-level captures. Mandia devotes several chapters to specific investigative processes including forensics, tracking and tracing, network surveillance techniques, and response suggestions for platform-specific/application-specific analysis of attacks. Threaded throughout are anecdotes, tips and suggestions, and resources for additional information.

Many of the publications reviewed provide an overview of various tools that have been used in incident handling, including how they operate and what information is obtained by their use; some references include screen captures of the tools as well, illustrating what they look like.

It's also worth noting that some of the books published several years ago [Frisch 95, Garfinkel 91] (books that are probably still on some incident handlers' bookshelves) discuss techniques for investigating incidents or breaches and provide guidance on examining systems—even though they weren't discussed in terms of "forensics" investigations. Some of these techniques are still in use today in reviewing and analyzing data on systems.

# 3.12.2 Sample Templates, Checklists, Process Guides, Flowcharts

One of the benefits of seeing more information become available to the CSIRT community is the development of a variety of different templates, checklists, guidelines, and flowcharts that are available for review. Having access to such resources can help a new CSIRT in its planning and implementation, providing opportunities to leverage other work that has been successfully implemented as a best practice in parts of the CSIRT community. These types of resources can also provide a way for existing teams to benchmark their procedures and forms

against what others are doing. Appendix E contains copies of some incident reporting forms, which are included with the permission of the author or owner of the material.

As we reviewed the literature, we found that there are similarities in some of the forms and documents that have been developed. For example, as might be expected, the flowcharts illustrated in Mandia [Mandia 01, p. 18] and Nebraska [Nebraska 02] have many similar components, including pre-incident preparation, detection, and decision points for determining the next steps in the process (such as confirming an incident, formulating a response strategy, notifying and/or coordinating with contacts, documenting, and restoring operations). In addition, steps for investigative activities (forensics duplication, network monitoring, etc.) are steps included in the flow diagrams. Other forms and documents contain similarities in the type of information that is collected—what we refer to as the "critical information" that is needed regarding an event that has been reported to the CSIRT. This includes relevant contact information, hostnames, IP addresses, OS versions/patch levels, chronology documenting the activity, and actions for response and follow up.

In Section 3.7.2, "Having a Plan," we referred to the fact that many of the documents we reviewed in the literature search included a variety of different incident response processes or steps. For example, there are copies (or online versions of) incident reporting forms included in a number of publications [DHS 03, FCC 01, Kruse 02, Navy 96, Nebraska 02, SANS 03, USSS 01]. A variety of incident reporting and response flowcharts are referenced [Mandia 01, Kruse 02, Nebraska 02, Steele 02] and process guides or checklists available [Allen 01, Swanson 02, Vermont 01]. Descriptions of an incident response process or methodology are included in several sources [Allen 01, SANS 03, Schultz 02, Symantec 01, West-Brown 03]. More detailed guidance on response procedures 149 can be found in some [Allen 01, Mandia, 01, SANS 03, Schiffman 01].

CMU/SEI-2003-TR-001 131

\_

While the CERT Guide to System and Network Security Practices [Allen 01] and the NIST Contingency Planning Guide for Information Technology Systems [Swanson 02] are targeted at system and network administrators or other IT professionals, the processes and practices are applicable in many areas of CSIRT work and may be worth reviewing.

Response procedures are the specific steps recommended for protecting systems, detecting and responding to intrusions, and returning systems to normal operations.

### 4 Summary

Our examination of the literature identified a few broad-based observations that will be of interest to new and existing CSIRTs. This information can be used to further increase their overall knowledge and understanding of incident handling, team responsibilities, team composition, techniques and procedures, and policy issues.

- There is a growing base of anecdotal and case study information appearing in print about not only the formation and organization of CSIRTs, but also the general types of activities these teams undertake and how they perform them.
- More information is available about the management and costs related to building and operating incident response teams.
- There are some common functional processes for performing incident handling activities
  in a CSIRT. Even if these processes are grouped somewhat differently in the articles and
  publications discussed in this technical report, the basic processes revolve around the following tasks: prepare/protect, detect, respond, improve. See Section 3.7.7 for more detailed information.
- There are many similarities in CSIRT processes; however, in the day-to-day operations of a CSIRT, the way in which these processes are implemented and the depth and breadth of the services that are provided may be very different.

Based on (a) our collective experience, (b) the reviewed literature, web sites, and CSIRT project information, and (c) the collected survey data, we see the current state of the practice for CSIRTs as follows:

- All evidence points to a large growth in the number of incident response teams over the
  past four to five years. This growth has primarily taken place in the commercial sector.
  Growth in education and government teams has also continued. Others seeking to create
  CSIRTs include organizations in critical infrastructures such as the finance/banking and
  power/energy sectors. Globally we are seeing more interest in implementing CSIRTs, especially national and local government teams.:
- The reasons for the growth in teams include (a) the increase in the number of security incidents and the recognition of a need for a planned response, (b) new legal requirements, and (c) the current view that computer security must be proactive to be successful; being reactive is no longer sufficient.
- Incident handling and incident response teams are still relatively new areas in computer security, and incident response is still an immature field. Because of this there are few

- standards for incident handling methodologies or processes that are widely adopted, although there are many projects currently in progress that are attempting to gain acceptance and establish some standard mechanisms.
- Because of the newness of this field there is also no consistent structure or set of services
  for a CSIRT. The nature of incident response makes it imperative that a team match the
  goals and objectives of its constituency or parent organization. This means the services
  offered and the structure of the CSIRT must be set up to support those being served. The
  majority of teams do, however, offer some form of incident handling, development of security policies, and development of alerts and advisories.
- There is no commonly used taxonomy for incident response and computer security terminology. This can cause confusion when teams share data that has the same classification name, but which may represent different things.
- Employees who are trained and experienced in incident response techniques and practices are difficult to find.
- No established education path for CSIRT professionals exists as of today. Many incident
  handling activities have evolved out of traditional system, network, and security administration. Various training courses, as well as mentoring by experienced CSIRT members,
  is what is currently available today to help educate incident handling staff. There are also
  certification programs, but none has been adopted as a standard.
- There is a lack of publicly available sample templates for policies and procedures for use in the day-to-day operations of a CSIRT.
- Few tools such as tailored help desks or trouble ticket solutions addressing the specific needs of CSIRTs—authenticity and confidentiality, as well as workflows—are readily available.

It has also been observed that CSIRT best practices do not currently exist in the following areas:

- standards for interfaces—a team's location within the organization, with whom they interact (internally and externally), what is reported, how that occurs, etc.
- data management—how teams manage, access, archive, and share their CSIRT data
- professional standards—the formal or official specification for what a CSIRT comprises and the staff who perform the work

In the CSIRT community as a whole, there is general agreement that standards are needed and that some minimal support is needed for automating incident tracking, response, and analysis.<sup>150</sup>

There are various projects and discussions currently under way that address many of these issues. Critical and relevant discussions include

- incident data exchange: how to develop and utilize a common and easy-to-use mechanism to allow sharing of data between teams and synthesis of collected data
- trusted introducers: what type of mechanisms are needed to help identify and verify teams
- operational coordination: what types of mechanisms for incident handling coordination between various geographic areas and groups of CSIRTs in order to quickly control and contain incident activity, share expertise, analysis, and data, and then effect a coordinated response
- formalization of procedures and formats: what types of standards are appropriate and can
  be applied to teams. Various standards are currently being sought by the community in all
  areas, from common incident tracking systems to advisory preparation and data collection and exchange.
- requirements for establishing a CSIRT capability: Teams are looking for methods to evaluate their effectiveness. They want to baseline their operations and services against a set of basic requirements and best practices.
- vulnerability disclosure: How, when, and to what extent to disclose vulnerability information has been a highly volatile topic in the incident response and computer security community. Various discussions are underway to determine if there can be any agreed-upon standards or processes in this area.
- certification and training: What types of training and certification should a member of an incident handling team should be required to have? Many teams are struggling with these issues today, along with the fact that just finding skilled incident handlers is not an easy task.

As previously mentioned throughout this report, each of the above depends on a variety of factors, such as the mission or role of the CSIRT and its constituency, along with its organizational structure, funding, and staffing. Because of this, it may not be possible to set standards that every CSIRT would be able to follow. In a general sense, however, some "best practices" should be possible across many CSIRTs—even if the specific implementation for how the practice is performed is different. For example, from our observations and experience, we can generally agree that, to be effective, CSIRTs require the following:

An example of standards development is the IODEF activity in the IETF INCH Working Group, which strives to define a common data format for sharing incident handling data between different CSIRTs.

- management support and trust from their constituency
- a plan in place for handling incidents when they occur
- established relationships with a variety of others as appropriate (e.g., constituent members, other CSIRTs, management, law enforcement)
- capable staff who are well trained and knowledgeable in the activities being handled by the team to provide effective response
- a consistent and repeatable process for CSIRT operations in receiving, accessing, and archiving data (including sharing information as appropriate)

### 5 Future Work

Based on the information collected in this State of the Practice of CSIRTs report, we believe the following areas of work are prime candidates for future development:

- State of the practice survey—continue collection of data with a new and updated survey that can be used to feed information into CSIRT best practice development
- CSIRT best practices—development of a series of best practice recommendations on CSIRT operations based on the current information collected and continued research
- CSIRT criteria—for developing teams, determining staffing skills, and determining team effectiveness
- CSIRT process guidelines—for offering various services

As a starting point, included below is a list of suggested topic areas where we see the need for more discussion or for more specific resources and guidelines to be developed. In many of these areas, work has already begun, or a prototype may even exist that can be used as a basis for further development.

- a new taxonomy specifically for CSIRT processes, incident data, and incident activity
  that can be accepted throughout the CSIRT community, perhaps through the development
  of an RFC
- agreed-upon criteria for what constitutes a CSIRT, including different types of teams
- a mechanism or mechanisms to identify and validate teams
- more formalized resources to help new teams, including sample forms, checklists, and templates for CSIRT processes and operations
- tools customized specifically for incident response work
- models for estimating the cost and size of a CSIRT based on sector and services offered:
- guidelines on the services and processes needed for different CSIRT models and CSIRTs in different sectors
- guidelines and references to cyber crime laws and legal issues (on a country basis) for incident handlers
- use of certification criteria to develop new incident handler training and mentoring programs or enhance existing ones

We are seeking opportunities to collaborate with others in the CSIRT community who are interested in working on these types of issues with us. This collaboration can occur at a variety of different levels: provision of information, joint development of white papers and criteria, or even funding some of the needed research and resulting outputs related to these areas. If you are interested in collaborating with us, please contact csirt-info@cert.org.

### 6 Closing Remarks

This document discusses a wide variety of issues within the practice of establishing and operating a CSIRT. Although many topics were discussed, we realize that the first edition of this technical report could not be a comprehensive, inclusive look at that state of the practice of CSIRTs. But it is an initial attempt to begin to collect information on the history, practice, structure, services, and challenges of CSIRTs.

There is much more information other teams could have contributed to this body of work, but it was not possible to talk or interact with every team. To that end we would like to get your feedback on this technical document: did it meet your expectations, was it helpful, what was missing, and what was beneficial? We would welcome any data you have collected regarding the issues addressed in this document that you are able and willing to share. We would also welcome hearing about any best practices, case studies, success stories, or other experiences that you or your team may have in creating and operating a CSIRT and that we could incorporate into future editions.

Please feel free to contact us at csirt-info@cert.org.

If you are interested in reading more about CSIRT development and operations, a good place to start is the newly revised *Handbook for CSIRTs*, which is available on the CERT web site at <a href="http://www.cert.org/archive/pdf/csirt-handbook.pdf">http://www.cert.org/archive/pdf/csirt-handbook.pdf</a>. You can also find many interesting and helpful articles in the bibliography attached to this document.

If you are interested in learning more about CSIRTs and processes and best practices for incident handling, you may want to attend one of our CSIRT courses. You can find course information and schedules at <a href="http://www.cert.org/nav/index\_gold.html">http://www.cert.org/nav/index\_gold.html</a>.

Once again we would like to thank everyone who helped us in the creation and production of this document. Without your support, we would not have been able to publish this state of the practice.

# Appendix A CSIRT Organizational Survey

CSIRT Information:							
CSI	CSIRT Name:						
CSI	RT Parent Organization:						
CSI	RT Contact Phone Number:						
CSI	RT Contact Email:						
CSI	RT Address:						
Υοι	Your Contact Information:						
Name of person filling out survey:							
Pos	Position or title of person filling out survey:						
CS	IRT Background						
1.	How long has your CSIRT been in operation?						
2.	Does your CSIRT have a defined constituency?						
	a Yes						
	b No						

If y	/es, who is that constituency:
W	nat is the mission of your CSIRT:
W	nere is the CSIRT located within your organizational structure?
a.	Information Technology (IT) Department or Telecommunications Department
b.	Audit Department
c.	Security Department
d.	CSIRT is its own department
e.	Other:
f.	Not Applicable (the CSIRT is not within any department but a separate organization or coordination center)
То	whom does your CSIRT report?
a.	Chief Information Officer (CIO)
b.	Chief Security Officer (CSO)
c.	Manager of IT or Telecommunications
d.	CSIRT Manager is the top level of the organization
e.	Other:

7.	In what sector is your CSIRT located?
	a Military
	b Education
	c Information and Communication
	d Electric Power
	e Oil and Gas
	f Water Supply
	g Government Law Enforcement Services
	h Government Fire and Rescue Services
	i Government and Public Administration
	j Transportation
	k Banking and Finance
	I Public Health Services
	m Professional Services
	n Other Commercial Organization
	o Other Non-Profit Organization
	p Other:
8.	In what country is your CSIRT located?
9.	Do you have parts of your CSIRT in other countries?
	aYes
	b No
10.	If Yes, how many countries?
CS	SIRT Organization
11.	What categories best describe your CSIRT? (Check all that apply.)
	a. Ad hoc team (team is called together only when an incident occurs)

	b.		buted dedicated team (team is scattered across locations and performs T work 100%)
	c.		buted part-time team (team is scattered across locations and performs
	d.	Centi	ralized dedicated team (team is in one location and performs CSIRT work 100%)
	e.		ralized coordination center (team is in one location and coordinates informa- and incident response between other CSIRTs)
	f.	Coml	bined team (there is a central team and a distributed team)
	g.	Analy	ysis Center (team performs analysis of incident trends and patterns 100%)
	h.		lor team (team handles reports of vulnerabilities in their parent organization's rare or hardware products)
	i.		aged Security Services Provider/Incident Response Provider (team provides ent response as a for-fee service)
12.	Wh	at author	ity does your CSIRT have? (Check only one.)
	a.	No a	uthority (can influence only)
	b.	Full a	authority for our constituency (can issue mandates and take systems off the ork)
	C.		al authority (included in the constituency decision-making process regarding to respond to an incident)
	d.		ority is different for various services. Please provide some explanation for difces in authority:
13.	Ho	v is your	CSIRT funded? (Check all that apply.)
	a.	Gove	ernment funding
	b.	Each	service has a fee attached
	c.	Parei	nt organization funding

	a Subscriptions
	e Research consortium
	f Other:
14.	How many people work full-time (100% of their time) on your CSIRT?
15.	How many people work part-time (less than 100% of their time) on your CSIRT?
	For these part-time workers, please estimate the equivalent number of full-time staff that would account for their effort:
16.	Do you have a formal training or mentoring program for your CSIRT staff?
	aYes
	bNo
17.	What degrees or certifications, if any, do you require for CSIRT staff?
18.	What is your approximate CSIRT budget (including salary costs)?
	a Under \$50,000 USD
	b Between \$50,000 and \$100,000 USD
	c Between \$100,000 and \$500,000 USD
	d Between \$500,000 and \$1,000,000 USD
	e Between \$1,000,000 and \$2,500,000 USD
	f Between \$2,500,000 and \$5,000,000 USD
	g Above \$5,000,000 USD
CS	SIRT Operations
19.	What services does your CSIRT provide? (Check all that apply.)
	a incident handling/response
	b analyzing vulnerabilities in hardware and software
	c analyzing exploits, toolkits, intruder logs and files (artifacts)
	d handling virus reports/incidents

e.		answering hotline/help desk calls
f.		monitoring intrusion detection systems
g.		monitoring network and system logs such as firewalls, routers, mail servers, etc.
h.		monitoring public security information sites and mailing lists
i.		publishing advisories and alerts
j.		publishing technical documents
k.		penetration testing of constituent systems
I.		vulnerability scanning of constituent systems and networks
m.		vulnerability assessments of constituent systems and networks
n.		security policy development
О.		developing security product (creating your own patches, incident response or security tools)
p.		administering security configurations for constituent systems
q.		constituency training or security awareness
r.		computer forensics evidence collection
s.		tracking and tracing intruders
t.		pursuing legal or law enforcement investigations
Но	w d	o you record and track incident information? (Check all that apply.)
a.		Paper log book or forms
b.		Database
c.		Other:
lf y	ou i	use a database, what type of product does your CSIRT use?
a.		Off-the-shelf database. Product:
h		CSIRT created or customized database

20.

21.

22.	2. Do you provide incident reporting guidelines in hardcopy or electronic form to your constituency?			
	a. Yes			
	b.	No		
23.	Ho	w do you receive	inciden	t reports? (Check all that apply.)
	a.	Phone		
	b.	Email		
	c.	Paper Incide	nt Repo	rting Form
	d.	Web Inciden	t Report	ing Form
	e.	Intrusion Def	tection S	Systems
	f.	Walk-in		
	g.	Other:		
24.	4. How does your CSIRT provide incident response? (Check all that apply.)			
	a.	Provide reco	mmend	ations and guidelines only via phone or email
	b.	Repair and r	ecover a	affected systems and networks
	c.	Develop and	distribu	te technical documents and alerts
	d We do not provide a response; we pass incidents to another area to be handled			
		To whom are	they pa	ssed?
	e.	Other:		
25.	If y	ou have a CSIR1	Γ hotline	or help desk, who answers the phone?
		During	After	
		Business	Hours	
		Hours		00177 . "
	a.			CSIRT staff
	b.			IT help desk staff
	c.			Message center
	d.			Other:

26.	6. What are your business hours?					
27.	7. Who recovers and rebuilds systems involved in computer security incidents?					
	a The CSIRT					
	b.	IT Department/system and n	etwork adminis	trators		
	C.	Both				
	d.	Other:				<del></del>
28.	On	average, how many incidents do	es your team h	andle per day?		
29.	On	average, how many incidents do	es your team h	andle per year?	·	
30.	Ple	ase indicate how often you deal	with the followi	ng types of incid	dent reports:	
			Very	Somewhat	Not	
			Frequently	Frequently	Frequently	Never
	a.	Viruses, Worms, or Trojan Horse Programs				
	b.	Denial of Service				
	C.	Privileged compromise (root or administrator level compromise)				
	d.	User-level compromise				
	e.	Theft of data				
	f.	Unauthorized access to data				
	g.	Misuse of resources				
	h.	Probes and scans				
	i.	Other:				
31.		nat type of mechanisms does you uency? (Check all that apply.)	r CSIRT use to	communicate s	securely with you	ır con-
	a.	PGP				
	b.	Digital certificates				

	C.	Secure phones or fax
	d.	Secure intranet or extranet
	e.	Do not have secure communications capability
	f.	Other:
32.	Wi	th whom does your CSIRT coordinate their response activities? (Check all that apply.)
	a.	Chief Information Officer (CIO) or Chief Security Officer (CSO)
	b.	Internal business managers
	C.	Human Resources Department
	d.	Physical Security Department
	e.	Audit or Risk Management Department
	f.	IT or Telecommunications Department
	g.	Legal Department
	h.	Public Relations Department
	i.	Marketing Department
	j.	Law Enforcement
	k.	Other CSIRTs
	l.	CERT/CC
	m.	Other security experts
	n.	Others:
	0.	We do not coordinate with any other units or organizations.
33.	Wi	th whom does your CSIRT share information? (Check all that apply.)
	a.	Chief Information Officer (CIO) or Chief Security Officer (CSO)
	b.	Internal business managers
	C.	Human Resources Department
	d.	Physical Security Department

	e.	Audit or Risk Management Department
	f.	IT or Telecommunications Department
	g.	Legal Department
	h.	Public Relations Department
	i.	Marketing Department
	j.	Law Enforcement
	k.	Non-Military Government Organizations (City, State, Country, Region)
	I.	Military Organizations
	m.	Other CSIRTs
	n.	CERT/CC
	0.	Other security experts
	p.	Information Sharing Analysis Centers (ISACs)
	q.	Others:
	r.	We do not share information with any other units or organizations.
34.	Ma	y we call you if we need to follow-up on your answers in more detail?
	a.	Yes (Best time to call:)
	b.	No

THANK YOU FOR YOUR TIME AND EFFORT! - The CSIRT Development Team, CERT/CC

# Appendix B: Comparison of Incident Response Steps and Processes

Type and Title of Publication	Author(s)	Step or Process	Material Covered and/or Other Comments
Books			
CERT Guide to System and Network Security Practices	Julia Allen [Allen 01]	Analyze information Communicate Collect and protect information Contain Eliminate all means of intruder access Return systems to normal operations Implement lessons learned	For comparison with the other references in this table, the "response" steps have been identified.  This is a resource book for system/network administrators to harden/secure systems; prepare for, detect, and respond to security events and activity; and improve security configurations and procedures.
Computer Forensics, Incident Response Essentials	Warren G. Kruse II and Jay G. Heiser [Kruse 02]	Discovery and Report Incident Confirmation Investigation Recovery Lessons Learned/ Recommendations	Technical, focusing on the investigation process (not on the incident response issues team management perspective)
Incident Response	Kenneth R. van Wyk and Richard Forno [van Wyk 01]	Identification Coordination Mitigation Investigation Education	Written for management interested in building a team and issues that will need to be faced. Also focuses on responding to incidents and gives technical references/coverage of tools of the trade, typical attacks, etc.
Incident Re- sponse: A Strate- gic Guide to Han- dling System and Network Security Breaches	Eugene Schultz and Russell Shumway [Schultz 02]	Preparation Detection Containment Eradication Recovery Follow-up	Information relating to the forming, managing, and operating of a team. Good discussion of some of the issues that will be faced by team leads.
Incident Response: Investigating Computer	Kevin Mandia and Chris Prosise [Mandia 01]	Pre-incident preparation Detection Initial response	The primary focus of the book is on investigation and specific techniques that can be used for investi-

Type and Title of Publication	Author(s)	Step or Process	Material Covered and/or Other Comments
Crime		Response strategy formulation Duplication (forensic backup) Investigation Security measure implementation Network monitoring Recovery Reporting Follow-up	gating various types of incidents.
System Security: A Management Per- spective	David L. Oppenheimer, David A. Wagner, and Michele D. Crabb [Oppenheimer 97]	Isolate Identify Contain Terminate Eradicate Recover Perform follow-up	Short topics booklet that describes security issues at a high level for management
Articles/Guides/W Advance Planning for Incident Re- sponse and Foren- sics	Symantec Corp. [Symantec 01]	Identify vital assets Hire experienced staff Secure individual hosts Secure your network Monitor devices Establish a response strategy Establish policies and procedures	Overview of topic areas. Provides incident managing services
Computer Security Incident Handling Step by Step	The SANS Institute [SANS 03]	Preparation Identification Containment Eradication Recovery Follow-up	Good reference guide, covered at high level. Outlines the list of actions to be taken at each of the six steps listed.
Information Systems Security Incident Response	IA Newsletter, Gordon Steele [Steele 02]	References the SANS list	High-level overview of incident response, planning, and management (similar to work covered by SANS, Howard).

Type and Title of Publication	Author(s)	Step or Process	Material Covered and/or Other Comments
NIST Special Publication 800-34 Contingency Planning Guide for Information Technology Systems	Marianne Swanson, Amy Wohl, Lucinda Pope, Tim Grance, Joan Hash, Ray Thomas [Swanson 02]	Protect Sustain Recover/resume	Although focused at IT contingency planning, does contain some references to managing incidents.
Security Architecture and Incident Management for E-business	Internet Security Systems Marc S. Sokol and David A. Curry [Sokol 00]	Incident preparedness Alerting Report and notification Preliminary investigation Decision and resource Allocation Response Recovery Lesson learned	Provides a high-level overview of the IH process.
Securing Informa- tion Assets: Plan- ning, Prevention and Response	CIO Focus Guide, CXO Media [CXO 03]	Detect Analyze Contain/eradicate Provide workarounds/ fixes Prevent reinfection Log events Preserve evidence Conduct postmortem/ apply lessons learned	Provides examples of case studies, short reference guides, and checklists. Very high-level senior executive reading material.
Other Documents/	Presentations		
Computer Security Incident Response Planning	Internet Security Systems <sup>151</sup>	Alert Triage Response Recovery Maintenance	Describes "phases" of incident response, once an incident is declared.
Responding to Computer Security Incidents: Guide- lines for Incident Handling	E. Eugene Schultz, Jr., David S. Brown, Thomas A. Longstaff [Schultz 90]	Protection Identification Containment Eradication Recovery Follow-up	Although an early work (1990), contains similar information about incident handling issues. Also contains specific guidelines for responding to (these early) incidents, viruses, worm attacks. Some discussion of vulnerability issues (mostly focused on UNIX, VMS, etc.) and some information about early tools

Internet Security Systems. "Computer Security Incident Response Planning, Preparing for the Inevitable." Atlanta, GA, 2001.

Type and Title of Publication	Author(s)	Step or Process	Material Covered and/or Other Comments
			that were available to assist the incident handling process.
The Methodology of Incident Handling	Matthew McGlashan, Australian Computer Emergency Response Team [McGlashan 01]	Identify scope and assess damage Communicate Collect and protect Apply short-term solutions Eliminate intruder access Return to normal operations Identify and implement lessons learned	High level; slide presentation
Security Architecture and Incident Management for E-business	Internet Security Systems [Sokol 00]	Incident preparedness Alerting Report and notification Preliminary investigation Decision and resource allocation Response Recovery Lessons learned	Provides a high-level overview of best practices for the development of an incident response process.
Incident Response and Reporting Procedure for State Government	State of Nebraska [Nebraska 02]	Detect the incident Analyze the incident Contain or eradicate the problem Provide workarounds or fixes Prevent re-infection Log events Preserve evidence Conduct a postmortem/ apply lessons learned	A draft report summarizing the guidelines for CIO Cyberthreat Response and reporting (applicable to non-education state agencies, boards, and commissions receiving appropriation from the state Legislature, or state agencies that have direct connection to the state's network.
State of Vermont Incident Handling Procedure	State of Vermont [Vermont 01]	Protect Identify Contain Eradicate Recover Follow-up	An interim guideline for incident response within the State of Vermont.
RFC 2196 Site Security Hand- book	Barbara Fraser, Editor [Fraser 97]	Notification & exchange of information Protect evidence and activity logs Containment Eradication Recovery Follow-up	Revised version of RFC 1244. Provides practical guidance for administrators on developing computer security policies and procedures.

Type and Title of Publication	Author(s)	Step or Process	Material Covered and/or Other Comments
Computer Incident Response Guide- book	Naval Command, Control and Ocean Surveil- lance Center [Navy 96]	Preparation Identification Containment Eradication Recovery Follow-up	Training module for the INFOSEC, developed in 1996. Provides brief high-level guidance and procedures for responding to incidents.

## **Appendix C: Training Sources for CSIRTs**

The following list is a small sample of training sources for CSIRTs and incident handling. Many of these, and other sources, also provide training in related areas of computer forensics or information security. This is not a comprehensive list. Search the web, or follow the links from some of the sites below, to find other sources for relevant training for CSIRTs.

### **Incident Response Training**

@stake - <a href="http://www.atstake.com/">http://www.atstake.com/</a>

@stake Academy

http://www.atstake.com/services/education/

Lecture and lab courses, including Incident Response and Forensic Readiness

Backbone Security – <a href="http://www.backbonesecurity.com/">http://www.backbonesecurity.com/</a>

**Training** 

http://www.backbonesecurity.com/training/

Attack Postmortem

CERT Coordination Center – <a href="http://www.cert.org">http://www.cert.org</a>

**CERT Training** 

http://www.cert.org/nav/index\_gold.html

**CSIRT** Development

http://www.cert.org/csirts/

Courses include Creating a CSIRT, Overview of Managing CSIRTs,

Managing CSIRTs, Fundamentals of Incident Handling, and Advanced Incident Handling for Technical Staff

Computer Security Institute (CSI) – <a href="http://www.gocsi.com/">http://www.gocsi.com/</a>

**Annual Conference** 

http://www.gocsi.com/annual/

Conference sessions include Response Teams

**CSI Training** 

http://www.gocsi.com/training/

**CSI Information Security Seminars** 

http://www.gocsi.com/infosec/wkshop.html

Seminars include Intrusion Detection, Attacks, and Countermeasures and Practical Forensics: How to Manage IT Investigations

Forum of Incident Response and Security Teams (FIRST) –  $\underline{\text{http://www.first.org/}}$ 

FIRST Conferences

http://www.first.org/conference/

Foundstone – http://www.foundstone.com/

Education

http://www.foundstone.com/education/

Courses include Ultimate Hacking, Ultimate Web Hacking, and Ultimate Hacking: Incident Response/Forensics

Global Knowledge – <a href="http://www.globalknowledge.com/">http://www.globalknowledge.com/</a>

Course Catalog

http://www.globalknowledge.com/training/training.asp

Includes classroom learning, virtual classroom e-learning, and self-paced e-learning

Course Catalog – Security

http://www.globalknowledge.com/training/category.asp?catid=191

Courses include Intrusion Detection and Forensics, Network Security, Wireless Security, and others

Free Web Seminars

http://www.globalknowledge.com/training/category.asp?catid=248

Various topics

LionTech IT Ltd. – <a href="http://www.liontech-it.com/">http://www.liontech-it.com/</a>

IT Training

http://www.liontech-it.com/training/

Courses and seminars, including Ethical Hacking/Penetrating Testing

Megamind, Institute for Advanced Technology Training – <a href="http://www.megamind.org/">http://www.megamind.org/</a>

**Security Training** 

http://www.megamind.org/INFO/ptrain.html#ir

Courses include Incident Response and Intrusion Detection

MIS Training Institute – http://www.misti.com/

InfoSecurity Seminars, Conferences, Symposia, Briefings

http://www.misti.com/northamerica.asp?page=1&subpage=0

**Incident Response** 

http://www.misti.com/northamerica.asp?disp=evfnd&srch=incident%20response

MIS Training Institute Online

http://www.misti-online.com/

Courses include Information Security courses

New Technologies Inc. (NTI) – <a href="http://www.forensics-intl.com/">http://www.forensics-intl.com/</a>

Computer Forensics and Security Training

http://www.forensics-intl.com/training.html

PRESECURE – http://www.pre-secure.com/

Incident Response Teams Development and Training

http://www.pre-secure.com/ir/courses/

Red Siren – <a href="http://www.redsiren.com/">http://www.redsiren.com/</a>

Information Security University

http://www.redsiren.com/infosecu/

Online learning courses, including Incident Response and Introduction to Computer Investigations

SysAdmin, Audit, Network, Security (SANS) Institute - <a href="http://www.sans.org/">http://www.sans.org/</a>

Computer Security Education and Information Security Training

**SANS** Online Training

http://www.sans.org/onlinetraining/

Courses include Hacker Techniques, Exploits, and Incident Handling

**SANS** Webcasts

http://www.sans.org/webcasts/

various topics

TheTrainingCo. – <a href="http://www.thetrainingco.com/">http://www.thetrainingco.com/</a>

**Techno-Security Seminars** 

http://www.thetrainingco.com/html/TechnoBriefings.html

Training of Network Security Incident Teams Staff (TRANSITS) – <a href="http://www.ist-transits.org/">http://www.ist-transits.org/</a>
TRANSITS is a three-year European project to provide Training of Network Security Incident Teams Staff. Organized by TERENA<sup>152</sup> and UKERNA, and funded by the European Commission, TRANSITS will provide public domain CSIRT training course materials and will present CSIRT training workshops over various regions in Europe.

CMU/SEI-2003-TR-001 159

-

Trans-European Research and Education Networking Association (TERENA) - <a href="http://www.terena.nl/">http://www.terena.nl/</a>>

United Kingdom Education & Research Networking Association (UKERNA) - <a href="http://www.ukerna.ac.uk/">http://www.ukerna.ac.uk/</a>>

TRANSITS Training Workshop

http://www.ist-transits.org/events.php

Participation is limited, accepting only selected applicants.

### General Information Security/Assurance

### **Higher Education - Colleges and Universities**

National Security Agency (NSA) - National INFOSEC Education & Training Program – <a href="http://www.nsa.gov/isso/programs/nietp/index.htm">http://www.nsa.gov/isso/programs/nietp/index.htm</a>

Centers of Academic Excellence in Information Assurance Education -

http://www.nsa.gov/isso/programs/coeiae/index.htm

Announcement – <a href="http://www.nsa.gov/isso/programs/nietp/newspg1.htm">http://www.nsa.gov/isso/programs/nietp/newspg1.htm</a>

NSA Designates Centers of Academic Excellence in Information Assurance Education.

Fifty universities have been designated as Centers of Academic Excellence in Information Assurance under the program:

Universities in the United States noted for their information security programs

Air Force Institute of Technology – http://www.afit.edu/

Auburn University – http://www.eng.auburn.edu/users/hamilton/security/

Capitol College – <a href="http://www.capitol-college.edu/academics/grad/msns2.html">http://www.capitol-college.edu/academics/grad/msns2.html</a>

Carnegie Mellon University – http://www.heinz.cmu.edu/infosecurity/

Drexel University – <a href="http://www.ece.drexel.edu/">http://www.ece.drexel.edu/</a>

East Stroudsburg University – http://www.esu.edu/cpsc/courses/scsebs\_req.htm

Florida State University – http://www.cs.fsu.edu/infosec/

George Mason University – http://www.isse.gmu.edu/~csis/

George Washington University - <a href="http://www.seas.gwu.edu/~infosec/">http://www.seas.gwu.edu/~infosec/</a>

Georgia Institute of Technology – <a href="http://www.cc.gatech.edu/">http://www.cc.gatech.edu/</a>

Idaho State University – http://security.isu.edu/

Indiana University of Pennsylvania – http://www.iup.edu/

Information Resources Management College of the National Defense University –

http://www.ndu.edu/irmc/

Iowa State University – <a href="http://www.issl.org/">http://www.issl.org/</a>

James Madison University – <a href="http://www.infosec.jmu.edu/">http://www.infosec.jmu.edu/</a>

John Hopkins University – http://www.jhuisi.jhu.edu/

Mississippi State University – <a href="http://www.cs.msstate.edu/~security/">http://www.cs.msstate.edu/~security/</a>

Naval Postgraduate School – http://cisr.nps.navy.mil/

New Jersey Institute of Technology – http://www.it.njit.edu/BSIT.htm

New Mexico Tech – http://www.cs.nmt.edu/

North Carolina State University – <a href="http://ecommerce.ncsu.edu/infosec/">http://ecommerce.ncsu.edu/infosec/</a>

Northeastern University – <a href="http://www.northeastern.edu/">http://www.northeastern.edu/</a>

Norwich University – http://www.norwich.edu/biz/cs/

Pennsylvania State University – <a href="http://net1.ist.psu.edu/">http://net1.ist.psu.edu/</a>

Polytechnic – <a href="http://www.poly.edu/">http://www.poly.edu/</a>

Portland State University – http://www.cs.pdx.edu/

Purdue University – http://www.cerias.purdue.edu/

Stanford University – http://crypto.stanford.edu/seclab/

State University of New York, Buffalo – <a href="http://www.cse.buffalo.edu/caeiae/">http://www.cse.buffalo.edu/caeiae/</a>

State University of New York, Stony Brook – <a href="http://www.sunysb.edu/">http://www.sunysb.edu/</a>

Stevens Institute of Technology – http://www.cs.stevens-tech.edu/

Syracuse University – <a href="http://www.csa.syr.edu/">http://www.csa.syr.edu/</a>

Texas A&M University - <a href="http://cias.tamu.edu/">http://cias.tamu.edu/</a>

Towson University – <a href="http://www.towson.edu/cait/">http://www.towson.edu/cait/</a>

University of California at Davis – <a href="http://seclab.cs.ucdavis.edu/">http://seclab.cs.ucdavis.edu/</a>

University of Dallas – http://gsmweb.udallas.edu/info\_assurance/

University of Idaho – <a href="http://www.csds.uidaho.edu/">http://www.csds.uidaho.edu/</a>

University of Illinois at Urbana-Champaign – http://ciae.cs.uiuc.edu/

University of Maryland, Baltimore County – <a href="http://www.cisa.umbc.edu/">http://www.cisa.umbc.edu/</a>

University of Maryland, University College – <a href="http://www.umuc.edu/">http://www.umuc.edu/</a>

University of Massachusetts, Amherst – <a href="http://www.cs.umass.edu/">http://www.cs.umass.edu/</a>

University of Nebraska at Omaha – http://nucia.ist.unomaha.edu/

University of North Carolina, Charlotte – http://www.sis.uncc.edu/LIISP/

University of Pennsylvania – <a href="http://www.upenn.edu/programs/">http://www.upenn.edu/programs/</a>

University of Texas, San Antonio – <a href="http://www.utsa.edu/">http://www.utsa.edu/</a>

University of Tulsa – http://www.cis.utulsa.edu/

University of Virginia – http://www.seas.virginia.edu/

Walsh College – <a href="http://www.walshcollege.edu/pages/432.asp">http://www.walshcollege.edu/pages/432.asp</a>

U.S. Military Academy, West Point – <a href="http://www.itoc.usma.edu/">http://www.itoc.usma.edu/</a>

West Virginia University – <a href="http://www.lcsee.cemr.wvu.edu/">http://www.lcsee.cemr.wvu.edu/</a>

National Institute of Standards and Technology (NIST) – Computer Security Resource Center (CSRC) – <a href="http://csrc.nist.gov/">http://csrc.nist.gov/</a>

Training & Education

http://csrc.nist.gov/ATE/te full.html

Academia Training and Education Programs

List includes most of the Centers of Academic Excellence in Information Assurance Education (above), plus other universities in other countries:

Queensland University of Technology (Australia) – Information Security Research Centre – <a href="http://www.isrc.qut.edu.au/">http://www.isrc.qut.edu.au/</a>

Stockholm University (Sweden) – SecLab - <a href="http://www.dsv.su.se/research/seclab/">http://www.dsv.su.se/research/seclab/</a>

University of Cambridge (UK) - Computer Security Group -

http://www.cl.cam.ac.uk/Research/Security/

University of London (UK) – Royal Holloway – Information Security Group - <a href="http://www.isg.rhbnc.ac.uk/">http://www.isg.rhbnc.ac.uk/</a>

# **Certification Organizations**

Currently, there are few certification programs for CSIRTs. GIAC provides a certification for GIAC Certified Incident Handler (GIAH). Other certifications are available for Certified Information Systems Security Professional (CISSP) and Systems Security Certified Practitioner (SSCP). Technical certifications in other specific areas are widely available through various vendors (e.g., CISCO, Microsoft).

CERT Coordination Center – <a href="http://www.cert.org/">http://www.cert.org/</a> CERT®-Certified Computer Security Incident Handler <a href="http://www.cert.org/certification/">http://www.cert.org/certification/</a>

Global Information Assurance Certification (GIAC) – <a href="http://www.giac.org/">http://www.giac.org/</a>

GIAC Certified Incident Handler (GCIH)

http://www.giac.org/GCIH.php

http://www.giac.org/subject\_certs.php#GCIH

## **Other Security Certifications**

CompTIA – <a href="http://www.comptia.org/">http://www.comptia.org/</a>
CompTIA Security+ Certification
<a href="http://www.comptia.org/certification/security/">http://www.comptia.org/certification/security/</a>

Global Information Assurance Certification (GIAC) - http://www.giac.org/

Overview of Certifications – <a href="http://www.giac.org/certifications.php">http://www.giac.org/certifications.php</a> Individual certifications include GIAC Security Essentials Certification (GSEC), GIAC Certified Intrusion Analyst (GCIA), GIAC Certified Forensic Analyst (GCFA), and more.

GIAC Security Expert (GSE)
<a href="http://www.giac.org/GSE.php">http://www.giac.org/GSE.php</a>
<a href="http://www.giac.org/track\_cert.php">http://www.giac.org/track\_cert.php</a>

International Information Systems Security Certifications Consortium, Inc. (ISC)<sup>2</sup> – http://www.isc2.org/

Certification

http://www.isc2.org/cgi/content.cgi?category=3

Certified Information Systems Security Professional (CISSP) and Systems Security Certified Practitioner (SSCP)

## TruSecure

TruSecure ICSA Practitioner Certification

http://www.trusecure.com/solutions/certifications/ticsa/

TruSecure ICSA Certified Security Associate (TICSA)

# **Other Technical Training Resources**

Learning Tree International – <a href="http://www.learningtree.com/">http://www.learningtree.com/</a>

Security

http://www.learningtree.com/direct/ilt12.htm

Web-based training courses

MIS Training Institute - <a href="http://www.misti.com/">http://www.misti.com/</a>

Seminars, Conferences, Symposia

"MIS offers seminars, conferences, and symposia in the areas of Information Security, Internal/IT Auditing, Networks, E-Commerce Applications, Operating Environments, and Enterprise Applications."

MIS Training Institute Online

http://www.misti-online.com/

# Other Resources and Readings

National Institute of Standards and Technology (NIST)

Computer Security Resource Center (CSRC) – <a href="http://csrc.nist.gov/">http://csrc.nist.gov/</a>

Training & Education

http://csrc.nist.gov/ATE/te\_full.html

Links to various training programs and providers

SC Magazine – http://www.scmagazine.com/

"Shaping Up for INFOSEC TRAINING" – July 2002 cover story

http://www.scmagazine.com/scmagazine/2002\_07/cover/cover.html

# **Appendix D: Cyber Crime Law Resources**

# **International Cyber Crime Laws**

Council of Europe - <a href="http://www.coe.int/">http://www.coe.int/</a>

Council of Europe – Legal Affairs – Treaty Office – <a href="http://conventions.coe.int/">http://conventions.coe.int/</a>

Data Protection/Privacy

Convention for the Protection of Individuals with regard to Automatic Processing of Personal Data (ETS<sup>154</sup> no. 108)

http://conventions.coe.int/treaty/en/whatyouwant.asp?nt=108

[Entry into force 1985-10-01]

Additional Protocol to the Convention for the Protection of Individuals with regard to Automatic Processing of Personal Data, regarding supervisory authorities and transborder data flows (ETS no. 181)

http://conventions.coe.int/treaty/en/whatyouwant.asp?nt=181

## Cyber Crime

http://www.coe.int/t/e/legal\_affairs/legal\_co-operation/combating\_economic\_crime/cybercrime/

Convention on Cybercrime (ETS no. 185)

http://conventions.coe.int/treaty/en/whatyouwant.asp?nt=185

This Convention defines nine offenses in four categories:

Title 1 – Offences against the confidentiality, integrity, and availability of computer data and systems

Article 2 – Illegal access

Article 3 – Illegal interception

Article 4 – Data interference

Article 5 – System interference

Article 6 – Misuse of devices

Title 2 – Computer-related offences

Article 7 – Computer-related forgery

Article 8 – Computer-related fraud

Title 3 – Content-related offences

Article 9 – Offences related to child pornography

Title 4 – Offences related to infringements of copyright and related rights

European Treaty Series

Article 10 – Offences related to infringements of copyright and related rights

Additional Protocol to the Convention on Cybercrime, concerning the criminalisation of acts of a racist and xenophobic nature committed through computer systems (ETS no. 189)

http://conventions.coe.int/treaty/en/whatyouwant.asp?nt=189

This Protocol expands the scope of the Convention on Cybercrime (ETS no. 185) to also criminalise acts of a racist and xenophobic nature committed through computer systems:

Article 3 – Dissemination of racist and xenophobic material through computer systems

Article 4 – Racist and xenophobic motivated threat

Article 5 – Racist and xenophobic motivated insult

Article 6 – Denial, gross minimisation, approval or justification of genocide or crimes against humanity

## **European Union** – http://europa.eu.int/

NOTE: It is useful to understand the "institutional triangle" of the European Union and how decision making and legislation work

The European Union at a glance – http://europa.eu.int/abc-en.htm

Institutions of the European Union – http://europa.eu.int/inst-en.htm

European Parliament (EP) – http://www.europarl.eu.int/

626 members, elected by citizens

shares with the Council the power to legislate

exercises supervision over the Commission (approves nomination of Commissioners) and all institutions

Council of the European Union – <a href="http://ue.eu.int/">http://ue.eu.int/</a>

one representative from each member state

decision-making role

European Commission – http://europa.eu.int/comm/

20 members, appointed by member states after approval by EP draft legislation and proposals to EP and Council responsible for implementing legislation adopted guardian of Treaties and ensures that Community law is applied represents the Union internationally and negotiates international agreements

EUR-Lex – The portal to European Union Law

http://www.europa.eu.int/eur-lex/

EUR-Lex – Legislation In Force

http://www.europa.eu.int/eur-lex/en/search/search\_lif.html

Analytical structure/register index for

13.20.60 Information technology, telecommunications, and data processing http://europa.eu.int/eur-lex/en/lif/reg/en\_register\_132060.html

Directive 95/46/EC – on the protection of individuals with regard to the processing of personal data and on the free movement of such data

http://www.europa.eu.int/servlet/portail/RenderServlet?search=DocNumber&lg=en&nb\_docs>=25&domain=Legislation&coll=&in\_force=NO&an\_doc=1995&nu\_doc=46&type\_doc=Directive

Directive 97/66/EC – concerning the processing of personal data and the protection of privacy in the telecommunications sector

http://www.europa.eu.int/servlet/portail/RenderServlet?search=DocNumber&lg=en&nb\_docs=25&domain=Legislation&coll=&in\_force=NO&an\_doc=1997&nu\_doc=66&doc=Directive

Directive 98/84/EC – on the legal protection of services based on, or consisting of, conditional access

http://www.europa.eu.int/servlet/portail/RenderServlet?search=DocNumber&lg=en&nb\_docs=25&domain=Legislation&coll=&in\_force=NO&an\_doc=1998&nu\_doc=84&type\_doc=Directive

Directive 2000/31/EC – on certain legal aspects of information society services, in particular electronic commerce, in the Internal Market ("Directive on electronic commerce")

http://www.europa.eu.int/servlet/portail/RenderServlet?search=DocNumber&lg=en&nb\_docs=25&domain=Legislation&coll=&in\_force=NO&an\_doc=2000&nu\_doc=31&type\_doc=Directive

Decision No 276/1999/EC – adopting a multiannual community action plan on promoting safer use of the Internet by combating illegal and harmful content on global networks

http://www.europa.eu.int/servlet/portail/RenderServlet?search=DocNumber&lg=en&nb\_docs=25&domain=Legislation&coll=&in\_force=NO&an\_doc=1999&nu\_doc=276&type\_doc=Decision

Safer Internet Action Plan (IAP)

http://europa.eu.int/information\_society/programmes/iap/index\_en.htm http://www.saferinternet.org/

IAP Action Lines include

creating a safer environment

creating a European network of hotlines encouraging self-regulation and codes of conduct

developing filtering and rating systems

demonstrating the benefits of filtering and rating facilitating international agreement on rating systems

encouraging awareness actions

preparing the ground for awareness actions encouraging implementation of full-scale awareness actions support actions

accessing legal implications coordination with similar international initiatives evaluating the impact of community measures

**Information Society** 

http://europa.eu.int/information\_society/index\_en.htm http://europa.eu.int/pol/infso/index\_en.htm

#### EUR-Lex – Official Journal

http://www.europa.eu.int/eur-lex/en/search/search\_oj.html

OJ 2000/C 124 – The Prevention and Control of Organised Crime: A European Union Strategy for the beginning of the new Millennium

http://www.europa.eu.int/servlet/portail/RenderServlet?search=RefPub&lg=en&nb\_d ocs=25&domain=Legislation&in\_force=NO&year=2000&month=5&day=&coll=JOC&nu\_jo=124

OJ 2002/C 203

http://www.europa.eu.int/servlet/portail/RenderServlet?search=RefPub&lg=en&nb\_d ocs=25&domain=&in\_force=NO&year=2002&month=8&day=27&coll=JOC&nu\_jo=203&page=109

Communication COM/2002/0173 final – CNS 2002/0086 – Proposal for a Council Framework Decision on attacks against information systems

http://www.europa.eu.int/servlet/portail/RenderServlet?search=DocNumber&lg=en&nb\_docs=25&domain=Preparatory&in\_force=NO&type\_doc=COMfinal&an\_doc=2002&nu\_doc=173

## EUR-Lex – Documents of Public Interest

http://www.europa.eu.int/eur-lex/en/search/search\_dpi.html

Communication COM/2000/0890 final – Creating a Safer Information Society by Improving the Security of Information Infrastructures and Combating Computer-related Crime (eEurope 2002)

http://www.europa.eu.int/servlet/portail/RenderServlet?search=DocNumber&lg=en&nb\_docs=25&domain=Preparatory&in\_force=NO&type\_doc=COMfinal&an\_doc=2000&nu\_doc=890

 $Communication \ COM/2001/0298 \ final-Network \ and \ Information \ Security: Proposal for \ A \ European \ Policy \ Approach$ 

http://www.europa.eu.int/servlet/portail/RenderServlet?search=DocNumber&lg=en&nb\_docs=25&domain=Preparatory&in\_force=NO&type\_doc=COMfinal&an\_doc=201&nu\_doc=298

#### **G8** – G8 Information Centre http://www.g8.utoronto.ca/

The Birmingham Summit (1998)

"G8 and International Crime"

http://birmingham.g8summit.gov.uk/crime/

G8 Lyon Group - links

http://www.g8.utoronto.ca/crime/

http://www.auswaertiges-amt.de/www/en/aussenpolitik/vn/lyon\_group\_html

http://www.g8j-i.ca/english/experts.html

http://www.usdoj.gov/criminal/cybercrime/G8experts.htm

## United Nations - <a href="http://www.un.org/">http://www.un.org/</a>

United Nations Office for Drugs and Crime (UNODC)

http://www.unodc.org/

**UNODC** Crime Programme

http://www.unodc.org/unodc/crime\_cicp.html

United Nations Crime and Justice Information Network (UNCJIN)

http://www.unodc.org/unodc/en/uncjin.html

http://www.uncjin.org/ (previous site)

United Nations Convention Against Transnational Organized Crime

http://www.unodc.org/unodc/crime\_cicp\_convention.html

## Organization of American States - <a href="http://www.oas.org/">http://www.oas.org/</a>

Cyber Crime

http://www.oas.org/juridico/english/cyber.htm

Resolutions of the General Assembly of the OAS Related to Cyber Crime

http://www.oas.org/juridico/english/cyber\_reso.htm

# Best Practices (not necessarily law/legislation)

Organisation for Economic Co-operation and Development (OECD) – http://www.oecd.org/

Information Security and Privacy

http://www.oecd.org/sti/security-privacy

OECD Guidelines for the Security of Information Systems and Networks

http://www.oecd.org/dataoecd/59/0/1946946.pdf

http://www.oecd.org/dataoecd/27/6/2494779.pdf

## **United States Federal Laws**

U.S. House of Representatives – Office of the Law Revision Counsel

http://uscode.house.gov/

United States Code (U.S.C.) – a consolidation and codification by subject matter of the general and permanent laws of the United States

Search the United States Code for a specific section at <a href="http://uscode.house.gov/usc.htm">http://uscode.house.gov/usc.htm</a>

U.S. Library of Congress – THOMAS, Legislative Information on the Internet

## http://thomas.loc.gov/

Bills, Public Laws, and other legislation

U.S. Department of Justice – Computer Crime and Intellectual Property Section (CCIPS) <a href="http://www.cybercrime.gov/">http://www.cybercrime.gov/</a>

# U.S. Department of Justice - Federal Computer Intrusion Laws

http://www.cybercrime.gov/cclaws.html

Federal criminal code related to computer crime

Title 18 - Crimes and Criminal Procedure

Chapter 47 – Fraud and False Statements

18 U.S.C. § 1029\* – Fraud and related activity in connection with access devices

http://www.cybercrime.gov/usc1029.htm

18 U.S.C. § 1030\* – Fraud and related activity in connection with computers

http://www.cybercrime.gov/1030\_new.html

Chapter 65 – Malicious Mischief

18 U.S.C. § 1362\* – Communication lines, stations or systems

http://www.cybercrime.gov/usc1362.htm

Chapter 119 – Wire and Electronic Communications Interception and Interception of Oral Communications

18 U.S.C. § 2511\* – Interception and disclosure of wire, oral, or electronic communications prohibited

http://www.cybercrime.gov/usc2511.htm

Chapter 121 – Stored Wire and Electronic Communications and Transactional Records Access

18 U.S.C. § 2701\* – Unlawful access to stored communications

http://www.cybercrime.gov/usc2701.htm

18 U.S.C. § 2702\* – Disclosure of contents

http://www.cybercrime.gov/usc2702.htm

18 U.S.C. § 2703\* – Requirements for governmental access

http://www.cybercrime.gov/usc2703.htm

\* USA Patriot Act – Public Law 107-56 (H.R. 3162)

Uniting and Strengthening America by Providing Appropriate Tools Required to Intercept and Obstruct Terrorism (USA PATRIOT ACT) Act of 2001

http://frwebgate.access.gpo.gov/cgi-

bin/getdoc.cgi?dbname=107\_cong\_public\_laws&docid=f:publ056.107.pdf

Amends 18 U.S.C. § 1029, 1030, 1362, 2511, 2702, 2703

## U.S. Department of Justice - Criminal Intellectual Property Laws

http://www.cybercrime.gov/iplaws.htm

Federal Statutes Protecting Intellectual Property Rights

Copyright Offenses

Title 17 – Copyrights

Chapter 5 – Copyright Infringement and Remedies

17 U.S.C. § 506 – Criminal offenses

http://www.cybercrime.gov/17usc506.htm

Title 18 – Crimes and Criminal Procedure

Chapter 113 – Stolen Property

18 U.S.C. § 2318 – Trafficking in counterfeit labels for phonorecords, copies of computer programs or computer program documentation or packaging, and copies of motion pictures or other audio visual works, and trafficking in counterfeit computer program documentation or packaging

http://www.cybercrime.gov/18usc2318.htm

18 U.S.C. § 2319 – Criminal infringement of a copyright

http://www.cybercrime.gov/18usc2319.htm

Copyright Management Offenses – Digital Millennium Copyright Act (DMCA)

# Title 17 - Copyrights

# **Chapter 12 – Copyright Protection and Management Systems**

17 U.S.C. § 1201 – Circumvention of copyright protection systems

http://www.cybercrime.gov/17usc1201.htm

17 U.S.C. § 1202 – Integrity of copyright management information

http://www.cybercrime.gov/17usc1202.htm

17 U.S.C. § 1203 – Civil remedies

http://www.cybercrime.gov/17usc1203.htm

17 U.S.C. § 1204 – Criminal offenses and penalties

http://www.cybercrime.gov/17usc1204.htm

17 U.S.C. § 1205 – Savings clause

http://www.cybercrime.gov/17usc1205.htm

## **Bootlegging Offenses**

#### Title 18 - Crimes and Criminal Procedure

#### Chapter 113 – Stolen Property

 $18~U.S.C.~\S~2319A-Unauthorized fixation of and trafficking in sound recordings and music videos of live musical performances$ 

http://www.cybercrime.gov/18usc2319A.htm

## **Trademark Offenses**

## Title 18 - Crimes and Criminal Procedure

#### **Chapter 113 – Stolen Property**

18 U.S.C. § 2320 – Trafficking in counterfeit goods or services

http://www.cybercrime.gov/18usc2320.htm

Amended by Pub. L. 107-140, sec. 1, 116 Stat. 12.

#### Trade Secret Offenses

#### Title 18 - Crimes and Criminal Procedure

# **Chapter 90 – Protection of Trade Secrets**

18 U.S.C. § 1831 – Economic espionage

http://www.cybercrime.gov/18usc1831.htm

18 U.S.C. § 1832 – Theft of trade secrets

http://www.cybercrime.gov/18usc1832.htm

18 U.S.C. § 1833 – Exceptions to prohibitions

http://www.cybercrime.gov/18usc1833.htm

18 U.S.C. § 1834 – Criminal forfeiture

http://www.cybercrime.gov/18usc1834.htm

18 U.S.C. § 1835 – Orders to preserve confidentiality

http://www.cybercrime.gov/18usc1835.htm

18 U.S.C. § 1836 – Civil proceedings to enjoin violations

http://www.cybercrime.gov/18usc1836.htm

18 U.S.C. § 1837 – Applicability to conduct outside the United States

http://www.cybercrime.gov/18usc1837.htm

18 U.S.C. § 1838 – Construction with other laws

http://www.cybercrime.gov/18usc1838.htm

18 U.S.C. § 1839 – Definitions

http://www.cybercrime.gov/18usc1839.htm

## Offenses Relating to the Integrity of Intellectual Property Systems

# Title 17 - Copyrights

Chapter 5 – Copyright Infringement and Remedies

17 U.S.C. § 506(c) – Criminal offenses – Fraudulent Copyright Notice

http://www.cybercrime.gov/17usc506\_c-d.htm

17 U.S.C. § 506(d) – Criminal offenses – Fraudulent Removal of Copyright Notice

http://www.cybercrime.gov/17usc506\_c-d.htm

17 U.S.C. § 506(e) – Criminal offenses – False Representation

http://www.cybercrime.gov/17usc506 e.htm

#### Title 18 - Crimes and Criminal Procedure

## **Chapter 25 – Counterfeiting and Forgery**

18 U.S.C. § 497 – Letters patent

http://www.cybercrime.gov/18usc497.htm

## Title 35 - Patents

# Chapter 29 - Remedies for Infringement of Patent, and Other Actions

35 U.S.C. § 292 – False marking

http://www.cybercrime.gov/35usc292.htm

#### Offenses Relating to the Misuse of Dissemination Systems

## Title 18 - Crimes and Criminal Procedure

#### **Chapter 41 – Extortion and Threats**

18 U.S.C. § 875 – Interstate communications

# Chapter 63 – Mail Fraud

18 U.S.C. § 1341 – Frauds and swindles

http://www.cybercrime.gov/18usc1341.htm

Amended by Pub. L. 107-204, sec. 903(a), 116 Stat. 805.

New note added by Pub. L. 107-204, sec. 901, 116 Stat. 804.

18 U.S.C. § 1343 – Fraud by wire, radio, or television

http://www.cybercrime.gov/18usc1343.htm

Amended by Pub. L. 107-204, sec. 903(b), 116 Stat. 805.

Chapter 119 – Wire and Electronic Communications Interception and Interception of Oral Communications

18 U.S.C. § 2512 – Manufacture, distribution, possession, and advertising of wire, oral, or electronic communication intercepting devices prohibited <a href="http://www.cybercrime.gov/18usc2512.htm">http://www.cybercrime.gov/18usc2512.htm</a>

# Title 47 - Telegraphs, Telephones, and Radiotelegraphs

# **Chapter 5 – Wire or Radio Communication**

47 U.S.C. § 553 – Unauthorized reception of cable service

http://www.cybercrime.gov/47usc553.htm

47 U.S.C. § 605 – Unauthorized publication or use of communications http://www.cybercrime.gov/47usc605.htm

## Other U.S. Privacy Laws

# United States Constitution – 4<sup>th</sup> Amendment – Unreasonable Search and Seizure <a href="http://www.archives.gov/exhibit\_hall/charters\_of\_freedom/bill\_of\_rights">http://www.archives.gov/exhibit\_hall/charters\_of\_freedom/bill\_of\_rights</a> /amendments 1-10.html

#### **Title 5 – Government Organization And Employees**

**Chapter 5 – Administrative Procedure** 

5 U.S.C. § 552A – Records maintained on individuals

#### Title 42 – The Public Health And Welfare

**Chapter 21a – Privacy Protection** 

42 U.S.C. § 2000AA – Searches and seizures by government officers and employees in connection with investigation or prosecution of criminal offenses

## Other U.S. Federal Laws, Regulations, and Requirements

**Presidential Decision Directive 63** (PDD 63) – Critical Infrastructure Protection [1998] White paper – http://csrc.nist.gov/policies/paper598.pdf

Requires federal agencies to protect critical infrastructure, especially cyber-based systems; and creates four new organizations: NIPC, ISACs, NICA, and CIAO. Also assigns lead agencies for sector liaisons.

Public Law 104-106 – National Defense Authorization Act for Fiscal Year 1996 [S. 1124] Includes the **Clinger Cohen Act** (formerly known as the "Information Technology Management Reform Act of 1996") in Division E

Requires the head of each federal executive agency to ensure that information security policies, procedures, and practices are adequate.

http://frwebgate.access.gpo.gov/cgi-

bin/getdoc.cgi?dbname=104\_cong\_public\_laws&docid=f:publ106.104.pdf

Public Law 106-102 – Gramm-Leach-Bliley Act [S. 900] 1999

(aka Financial Services Modernization Act)

Obliges financial institutions to protect the privacy of customers' nonpublic personal information and to implement safeguards; criminalizes fraudulent access to financial information. http://frwebgate.access.gpo.gov/cgi-

bin/getdoc.cgi?dbname=106 cong public laws&docid=f:publ102.106.pdf

15 U.S.C. § 6801-6810 Disclosure of Nonpublic Personal Information

15 U.S.C. § 6821-6827 Fraudulent Access to Financial Information

See also <a href="http://www.ftc.gov/privacy/glbact/">http://www.ftc.gov/privacy/glbact/</a>

Public Law 107-296 – Homeland Security Act of 2002 [H.R. 5005]

Includes FISMA in Title X – Information Security

(superseded by P.L. 107-347 Title III)

http://frwebgate.access.gpo.gov/cgi-

bin/getdoc.cgi?dbname=107\_cong\_public\_laws&docid=f:publ296.107.pdf

Public Law 107-347 – E-Government Act of 2002 [H.R. 2458]

Includes amended version of FISMA in Title III – Information Security

(supersedes Title X in P.L. 107-296)

http://frwebgate.access.gpo.gov/cgi-

bin/getdoc.cgi?dbname=107 cong public laws&docid=f:publ347.107.pdf

## Federal Information Security Management Act of 2002

Requires each federal government agency to implement programs and procedures for detecting, reporting, and responding to security incidents, consistent with published standards and guidelines

# U.S. Department of Defense (DoD) Information Technology Security Certification and Accreditation Process (DITSCAP)

http://iase.disa.mil/ditscap/

DoD Instruction 5200.40 – Implements policy, assigns responsibilities, and prescribes procedures for certification and accreditation of information technology (information systems, networks, and sites) in the Department of Defense

#### U.S. Office of Management and Budget (OMB) – http://www.whitehouse.gov/omb/

Circular No. A-130 (Revised) – Management of Federal Information Resources

http://www.whitehouse.gov/omb/circulars/a130/a130trans4.html

Establishes policy for the management of Federal information resources

Executive Order 13231 – Critical Infrastructure Protection in the Information Age Authorizes protection program to secure information systems for critical infrastructure <a href="http://frwebgate.access.gpo.gov/cgi-bin/getdoc.cgi?dbname=2001\_register&docid=fr18oc01-139.pdf">http://frwebgate.access.gpo.gov/cgi-bin/getdoc.cgi?dbname=2001\_register&docid=fr18oc01-139.pdf</a>

#### **Federal Trade Commission**

16 CFR Part 314 – Standards for Safeguarding Customer Information

http://www.ftc.gov/os/2002/05/67fr36585.pdf

Implements sections of the Gramm-Leach-Bliley Act and "sets forth standards for developing, implementing, and maintaining reasonable administrative, technical, and physical safeguards to protect the security, confidentiality, and integrity of customer information." Financial institutions must implement an information security program.

#### Other Lists of U.S. IT Laws

Chief Information Officers Council (CIOC) Documents – IT Related Laws and Legislation <a href="http://cio.gov/index.cfm?function=documents&section=it related laws and regulations">http://cio.gov/index.cfm?function=documents&section=it related laws and regulations</a>

FedCIRC - Library - Legislation

http://www.fedcirc.gov/library/legislation/

GSA Office of Electronic Government and Strategy – <a href="http://www.estrategy.gov/">http://www.estrategy.gov/</a>

E-Government Laws, Regulations, and Policies

http://www.estrategy.gov/it\_policy\_documents.cfm

Key E-Government Related Laws – http://www.estrategy.gov/elaws.cfm

All E-Government Related Laws Chronological By Congress –

http://www.estrategy.gov/lawscongress.cfm

GSA – Policies, Guidelines, Regulations, and Best Practices

http://www.gsa.gov/Portal/policies.jsp

NIST - CSRC - Policies - Federal Requirements

http://csrc.nist.gov/policies/

U.S. Department of Education – Office of the Chief Information Officer – Legislation and Guidelines

http://www.ed.gov/print/about/offices/list/ocio/legislation.html

## Other U.S. Industry Standards

American Institute of Certified Public Accountants (AICPA) – http://www.aicpa.org/

Statement on Auditing Standards (SAS) No. 70, Service Organizations

Audit guide for reports on a service organization's controls, and for financial statements of entities that use service organizations

http://www.sas70.com/

# **United States State Laws**

National Security Institute – Computer Crime Laws by State <a href="http://nsi.org/Library/Compsec/computerlaw/statelaws.html">http://nsi.org/Library/Compsec/computerlaw/statelaws.html</a>

SecurityFocus Online – Library

Computer Crime

http://online.securityfocus.com/library/category/9

U.S. Laws

http://online.securityfocus.com/library/category/67

American Law Sources On-Line

http://www.lawsource.com/also/

Library of Congress – State and Local Governments

http://lcweb.loc.gov/global/state/stategov.html

# **Law Enforcement Agencies/Organizations**

Interpol – <a href="http://www.interpol.int/">http://www.interpol.int/</a>

Europol – <a href="http://www.europol.eu.int/">http://www.europol.eu.int/</a>

List of international law enforcement links –

http://www.europol.eu.int/index.asp?page=links

World Customs Organization – http://www.wcoomd.org/

Officer.Com: Law Enforcement Resource Site <a href="http://search.officer.com/agencysearch/">http://search.officer.com/agencysearch/</a>

International Police Association – <a href="http://www.ipa-iac.org/">http://www.ipa-iac.org/</a>

#### Australia

Australian Federal Police – <a href="http://www.afp.gov.au/">http://www.afp.gov.au/</a>

#### Canada

Royal Canadian Mounted Police – <a href="http://www.rcmp-grc.gc.ca/">http://www.rcmp-grc.gc.ca/</a>

#### **United Kingdom**

Metropolitan Police Service – <a href="http://www.met.police.uk/">http://www.met.police.uk/</a>

Internet Crime Forum – <a href="http://www.internetcrimeforum.org.uk/">http://www.internetcrimeforum.org.uk/</a>

#### **United States**

U.S. Department of Homeland Security (DHS) – <a href="http://www.dhs.gov/">http://www.dhs.gov/</a>

U.S. Secret Service (USSS) – <a href="http://www.secretservice.gov/">http://www.secretservice.gov/</a>

U.S. Bureau of Customs and Border Protection (CBP) – <a href="http://www.cbp.gov/">http://www.cbp.gov/</a>

National Infrastructure Protection Center (NIPC) – <a href="http://www.nipc.gov/">http://www.nipc.gov/</a>

U.S. Department of Justice (DOJ) – <a href="http://www.usdoj.gov/">http://www.usdoj.gov/</a>

http://www.usdoj.gov/criminal/cybercrime/

http://www.cybercrime.gov/

Bureau of Alcohol, Tobacco, Firearms and Explosives – http://www.atf.gov/

Federal Bureau of Investigations (FBI) – <a href="http://www.fbi.gov/">http://www.fbi.gov/</a>

Internet Fraud Complaint Center – <a href="http://www.ifccfbi.gov/">http://www.ifccfbi.gov/</a>

Internal Revenue Service – http://www.irs.gov/

Defense Criminal Investigative Service – <a href="http://www.dodig.osd.mil/INV/DCIS/">http://www.dodig.osd.mil/INV/DCIS/</a>

U.S. Postal Inspection Service – <a href="http://www.usps.com/postalinspectors/">http://www.usps.com/postalinspectors/</a>

# Law Resources

Australasian Legal Information Institute – <a href="http://www.austlii.edu.au/">http://www.austlii.edu.au/</a>

Baker & McKenzie – Global Information Security Law

http://www.bmck.com/ecommerce/articles-s.htm

Cornell Law School – Legal Information Institute – <a href="http://www.law.cornell.edu/">http://www.law.cornell.edu/</a>

Includes U.S. codes, court opinions, national and international laws

FindLaw – <a href="http://www.findlaw.com">http://www.findlaw.com</a>

Internet Law Library (formerly the U.S. House of Representatives Internet Law Library)

The U.S. House of Representatives has discontinued hosting the library, but several other sites continue to carry it, including:

http://www.priweb.com/internetlawlib/

http://www.lawguru.com/ilawlib/

http://www.lectlaw.com/inll/

http://www.phillylawyer.com/1/1.HTM

LawResearch (Membership website) – <a href="http://www.lawresearch.com/">http://www.lawresearch.com/</a>

Internet Law Library; International Law; United States Law

Organization of American States – http://www.oas.org/

Cyber Crime Links – <a href="http://www.oas.org/juridico/english/cyber\_links\_list.htm">http://www.oas.org/juridico/english/cyber\_links\_list.htm</a>

U.S. Department of Justice – Computer Crime and Intellectual Property Section (CCIPS)

http://www.cybercrime.gov/

http://www.usdoj.gov/criminal/cybercrime/

"How to Report Internet-Related Crime" – <a href="http://www.cybercrime.gov/reporting.htm">http://www.cybercrime.gov/reporting.htm</a>

U.S. Federal Regulations – <a href="http://www.regulations.gov/">http://www.regulations.gov/</a>

U.S. Government FIRSTGOV.gov – <a href="http://www.firstgov.gov/">http://www.firstgov.gov/</a>

Citizen's Public Safety and Law -

http://www.firstgov.gov/Citizen/Topics/PublicSafety.shtml

Government-to-Government Public Safety and Law -

http://www.firstgov.gov/Government/State\_Local/Safety.shtml

Businesses - <a href="http://www.businesslaw.gov/">http://www.businesslaw.gov/</a>

U.S. Government Printing Office – National Archives and Records Administration

GPO Access – <a href="http://www.gpoaccess.gov/">http://www.gpoaccess.gov/</a>

Code of Federal Regulations (CRF) – http://www.gpoaccess.gov/cfr/

Public and Private Laws – <a href="http://www.gpoaccess.gov/plaws/">http://www.gpoaccess.gov/plaws/</a>

U.S. House of Representatives – Office of the Law Revision Counsel – <a href="http://uscode.house.gov/">http://uscode.house.gov/</a>

U.S. Library of Congress

Global Legal Information Network – <a href="http://www.loc.gov/law/glin/">http://www.loc.gov/law/glin/</a>
THOMAS Legislative Information on the Internet – <a href="http://thomas.loc.gov/">http://thomas.loc.gov/</a>

# **Resources on Collecting Evidence**

International Organization on Computer Evidence (IOCE) – <a href="http://www.ioce.org/">http://www.ioce.org/</a>
"G8 Proposed Principles For The Procedures Relating To Digital Evidence" (2000)
<a href="http://www.ioce.org/G8\_proposed\_principles\_for\_forensic\_evidence.html">http://www.ioce.org/G8\_proposed\_principles\_for\_forensic\_evidence.html</a>

U.S. Department of Justice – Computer Crime and Intellectual Property Section (CCIPS)

http://www.cybercrime.gov/

http://www.usdoj.gov/criminal/cybercrime/

"Searching and Seizing Computers and Obtaining Electronic Evidence in Criminal Investigations" (2002)

http://www.cybercrime.gov/searching.html#A

http://www.cybercrime.gov/s&smanual2002.htm

Office of Justice Programs - National Institute of Justice

"Electronic Crime Scene Investigation: A Guide for First Responders" (2001)

http://www.ojp.usdoj.gov/nij/pubs-sum/187736.htm

U.S. Secret Service and International Association of Chiefs of Police

"Best Practices for Seizing Electronic Evidence" (2001)

http://www.secretservice.gov/electronic\_evidence.shtml

http://www.theiacp.org/documents/index.cfm?fuseaction=document&document\_id=97

RFC 3227/BCP 55 – "Guidelines for Evidence Collection and Archiving" (2002)

ftp://ftp.rfc-editor.org/in-notes/rfc3227.txt

SC Magazine August 2002

"Crime Issue" – articles on computer forensics, collecting evidence, "The Judiciary and the Digital World"

http://www.scmagazine.com/scmagazine/2002\_08/main.html

Standards Australia – http://www.standards.com.au/

HB 171-2003: "Guidelines for the management of IT evidence" (2003)

http://www.standards.com.au/catalogue/script/Details.asp?DocN=AS342335504743

Earlier Draft: http://www.auscert.org.au/render.html?it=3117&cid=1920

# Appendix E: Sample Incident Reporting Forms and Flowcharts

This appendix includes several guidelines, procedures, and templates related to the incident handling function. Those for which we obtained reprint permission from the author or publisher are reproduced in full as part of this appendix. Others for which we had not received permission as of the publication date are listed with references to their materials and/or a link to online information at the end of the appendix. We encourage our readers to peruse these examples as additional resources that are of interest to CSIRT staff.

# **CERT Coordination Center**

The CERT/CC has both a text-based reporting form and an automated incident reporting form. The text-based form has been included here.

Both forms are available from <a href="http://www.cert.org/nav/index\_red.html">http://www.cert.org/nav/index\_red.html</a> (see the "Communicate With Us" box on the right-hand side of the page).

```
version 5.2, April 2000
                                        CERT(R) Coordination Center
                                            Incident Reporting Form
CERT/CC has developed the following form in an effort to gather incident information.
If you believe you are involved in an incident, we would appreciate your completing
the form below. If you do not believe you are involved in an incident, but have a
question, send email to:
     cert@cert.org
Note that our policy is to keep any information specific to your site confidential
unless we receive your permission to release that information.
We would appreciate any feedback or comments you have on this Incident Reporting Form.
Please send your comments to:
     cert@cert.org
Submit this form to: cert@cert.org
If you are unable to send email, fax this form to: +1 412 268 6989
Your contact and organizational information
1. name....:
2. organization name....:
3. sector type (such as banking, education, energy
     or public safety)....:
4. email address....:
5. telephone number....:
6. other....:
Affected Machine(s)
(duplicate for each host)
7. hostname and IP....:
8. timezone....:
9. purpose or function of the host (please be as specific
     as possible)....:
Source(s) of the Attack
(duplicate for each host)
10. hostname or IP....:
11. timezone....:
12. been in contact?...:
13. Estimated cost of handling incident
        (if known)....:
14. Description of the incident (include dates, methods of intrusion, intruder tools
       involved, software versions and patch levels, intruder tool output, details of
       vulnerabilities exploited, source of attack, or any other relevant information):
Copyright 2003 Carnegie Mellon University
----BEGIN PGP SIGNATURE----
Version: GnuPG v1.0.6 (GNU/Linux)
Comment: For info see http://www.gnupg.org
\verb|iQCVAwUBP410w5Z2NNT/dVAVAQGlCgP/WZ1EvbsNW04pRytLssVMEPd4RT7qshxss|tdp5IDFAA4RUnC2UxLGI|
\label{thm:hcyqihGawK45XUafD26fulh0yPISxg3Ev5b+4u7lM1GKjVcjtA0jtbW7UfQwBpkaPCJuVyhE0MMLRuWNCUF3IdA0jtbW7UfQwBpkaPCJuVyhE0MMLRuWNCUF3IdA0jtbW7UfQwBpkaPCJuVyhE0MMLRuWNCUF3IdA0jtbW7UfQwBpkaPCJuVyhE0MMLRuWNCUF3IdA0jtbW7UfQwBpkaPCJuVyhE0MMLRuWNCUF3IdA0jtbW7UfQwBpkaPCJuVyhE0MMLRuWNCUF3IdA0jtbW7UfQwBpkaPCJuVyhE0MMLRuWNCUF3IdA0jtbW7UfQwBpkaPCJuVyhE0MMLRuWNCUF3IdA0jtbW7UfQwBpkaPCJuVyhE0MMLRuWNCUF3IdA0jtbW7UfQwBpkaPCJuVyhE0MMLRuWNCUF3IdA0jtbW7UfQwBpkaPCJuVyhE0MMLRuWNCUF3IdA0jtbW7UfQwBpkaPCJuVyhE0MMLRuWNCUF3IdA0jtbW7UfQwBpkaPCJuVyhE0MMLRuWNCUF3IdA0jtbW7UfQwBpkaPCJuVyhE0MMLRuWNCUF3IdA0jtbW7UfQwBpkaPCJuVyhE0MMLRuWNCUF3IdA0jtbW7UfQwBpkaPCJuVyhE0MMLRuWNCUF3IdA0jtbW7UfQwBpkaPCJuVyhE0MMLRuWNCUF3IdA0jtbW7UfQwBpkaPCJuVyhE0MMLRuWNCUF3IdA0jtbW7UfQwBpkaPCJuVyhE0MMLRuWNCUF3IdA0jtbW7UfQwBpkaPCJuVyhE0MMLRuWNCUF3IdA0jtbW7UfQwBpkaPCJuVyhE0MMLRuWNCUF3IdA0jtbW7UfQwBpkaPCJuVyhE0MMLRuWNCUF3IdA0jtbW7UfQwBpkaPCJuVyhE0MMLRuWNCUF3IdA0jtbW7UfQwBpkaPCJuVyhE0MMLRuWNCUF3IdA0jtbW7UfQwBpkaPCJuVyhE0MMLRuWNCUF3IdA0jtbW7UfQwBpkaPCJuVyhE0MMLRuWNCUF3IdA0jtbW7UfQwBpkaPCJuVyhE0MMLRuWNCUF3IdA0jtbW7UfQwBpkaPCJuVyhE0MMLRuWNCUF3IdA0jtbW7UfQwBpkaPCJuVyhE0MMLRuWNCUF3IdA0jtbW7UfQwBpkaPCJuVyhE0MMLRuWNCUF3IdA0jtbW7UfQwBpkaPCJuVyhE0MMLRuWNCUF3IdA0jtbW7UfQwBpkaPCJuVyhE0MMLRuWNCUF3IdA0jtbW7UfQwBpkaPCJuVyhE0MMLRuWNCUF3IdA0jtbW7UfQwBpkaPCJuVyhE0MMLRuWNCUF3IdA0jtbW7UfQwBpkaPCJuVyhE0MMLRuWNCUF3IdA0jtbW7UfQwBpkaPCJuVyhE0MMLRuWNCUF3IdA0jtbW7UfQwBpkaPCJuVyhE0MMLRuWNCUF3IdA0jtbW7UfQwBpkaPCJuVyhE0MMLRuWNCUF3IdA0jtbW7UfQwBpkaPCJuVyhE0MMLRuWNCUF3IdA0jtbW7UfQwBpkaPCJuVyhE0MMLRuWNCUF3IdA0jtbW7UfQwBpkaPCJuVyhE0MMLRuWNCUF3IdA0jtbW7UfQwBphapWphaPUfQwBphapWphapWphapWphApQfupA0jtbW7UfQwBphapWphapWphApQfupA0jtbW7UfQwBphapWphApQfupA0jtbW7UfQwBphapWphApQfupA0jtbW7UfQwBphapWphApQfupA0jtbW7UfQwBphapWphapWphapWphApQfupA0jtbW7UfQwBphapWphapWphapWphApQfupA0jtbW7UfQwBphapWphapWphapWphapWphApQfupA0jtbW7UfQwBphapWphapWphApQfupA0jtbW7UfQwBphapWphapWphApQfupA0jtbW7UfQwBphapWphApQfupA0jtbW7UfQwBphapWphApQfupA0jtbW7UfQwBphapWphApQfupA0jtbW7UfQwBphApQfupA0jtbW7UfQwBphApQfupA0jtbW7UfQwBphApQfupA0jtbW7U
FoJfuoFrcQ0tTJ26pUkA
MXrIR2S011U=
=xOHt
----END PGP SIGNATURE----
Reprinted with permission from the CERT® Coordination Center. Available at <a href="http://www.cert.org/reporting/incident_form.txt">http://www.cert.org/reporting/incident_form.txt</a>.
```

----BEGIN PGP SIGNED MESSAGE----

# CIO/FBI/USSS

These are the CIO Cyberthreat Response and Reporting Guidelines, published by CIO in conjunction with the FBI and the USSS [CIO 02]. The document provides, in addition to the guidelines, a number of law enforcement contact information, FBI-USSS field contact information, other cyber-threat resources, and a cyber-threat reporting form.

The document is available from <a href="http://www.cio.com/research/security/incident\_response.pdf">http://www.cio.com/research/security/incident\_response.pdf</a>.







# CIO CYBERTHREAT RESPONSE & REPORTING GUIDELINES

## **COMPONENTS**

- Background and Scope of Project
- CIO Cyberthreat Response & Reporting Guidelines
- Who to Contact: Law Enforcement
- Who to Contact: Reporting Bodies & Resources for Cyberthreat Response
- FBI and USSS Field Office contact list
- Report Form—short, standard, first-alert form
- Contributors

# CIO CYBERTHREAT RESPONSE & REPORTING PROJECT

A collaboration among industry professionals, law enforcement and CIO Magazine to develop guidelines for reporting computer security incidents to law enforcement

At the CIO Perspectives conference in Palm Springs in October 2001, audience members (chief information officers and other executives) were encouraged by the U.S. Attorney for Los Angeles to report cybersecurity breaches to law enforcement as part of the war against terrorism. But, as one CIO asked: "We get hit thousands of times a month; do you want us to report all of these incidents? And exactly who do we contact?" Other audience members expressed similar bewilderment, and that's what prompted this initiative.

**Goal** This project has a modest goal: to provide a basic understanding of what is required for cyberthreat incident response and to make it as easy as possible to report such incidents to law enforcement (including whom to call and what to tell them). For this effort, we restricted our recommendations to reporting incidents that are an attack on information systems or data (computer and/or Internet security). We did not attempt to address other types of cybercrime such as Internet fraud or pornography.

A Complex Issue Creating and maintaining a secure information environment is difficult, expensive and complicated. Risk assessment; control selection and deployment; monitoring/detection; incident response and continuous improvement must all be considered together. Prevention is, of course, the primary objective.

Incident response is itself a complex subject, including the sometimes difficult decision of whether to share any information at all. There are many excellent resources available to help CIOs and CISOs (chief information security officers) understand and address these challenges; you'll find some of them listed at the end of this document under "Resources."

Why You Should Report Cybercrime Only by sharing information with law enforcement and appropriate industry groups will we be able to identify and prosecute cybercriminals, identify new cybersecurity threats and prevent successful attacks on our critical infrastructures and economy. Law enforcement's ability to identify coordinated threats is directly tied to the amount of reporting that takes place.

We understand that you might be reluctant to share information regarding the impact to your business and the sensitivity of the data involved. While we will not make the case here for trusting various agencies or organizations, we encourage you to learn more about how law enforcement and other reporting bodies approach these issues in terms of the likely impact of their investigation on your business and how they handle sensitive information.

CIO CYBERTHREAT RESPONSE & REPORTING GUIDELINES

Reprinted through the courtesy of CIO. Copyright @ 2003 CXO Media, Inc. ALL RIGHTS RESERVED.

# CIO CYBERTHREAT RESPONSE & REPORTING GUIDELINES

An organization must respond in some way to a computer security breach—whether it is an intrusion/hack, the implantation of malicious code such as a virus or worm, or a denial of service attack. The better prepared the organization is to respond quickly and effectively, the better chance it will have to minimize the damage. These guidelines are intended to provide a framework and starting point for developing a cyberthreat response and reporting capability.

#### PLANNING

- Develop an incident response plan and designate people to carry it out. The plan should include details for how you will:
  - detect the incident
  - analyze the incident
  - contain or eradicate the problem
  - provide workarounds or fixes
  - prevent re-infection
  - log events
  - preserve evidence
  - conduct a post-mortem and apply lessons learned
- Educate users to raise security awareness and promote security policies.
- Build a centralized incident reporting system.
- Establish escalation procedures that lay out actions the company should take if an attack turns out to be protracted or especially damaging.
- Make sure your service-level agreements include provisions for security compliance, and spell out reporting requirements and maintenance of systems (including contingency plans) in the event of a cyberattack.
- Decide in advance under what circumstances you'd call the authorities
- Plan how and when employees, customers and strategic partners will be informed of the problem.
- Establish communication procedures should this become a media event.

#### PEOPLE

- Have a single contact to whom employees should report suspicious events and who will track changes in contacts or procedures.
- Have a single contact who will report incidents to

outside agencies, including law enforcement, regulatory bodies and information sharing organizations such as InfraGard and the industry Information Sharing and Analysis Centers (ISACs).

- Keep a list of the incident response team members' names, titles and 24/7 contact information, along with their role in a security breach.
- Have contact information for vendors contracted to help during a security emergency, as well as ISPs and other relevant technology providers.
- Have contact information for major customers and clients who might be affected.
- In advance, establish contacts at the relevant lawenforcement agencies: typically, the national infrastructure protection and computer intrusion squad at the local FBI field office; the electronic crimes investigator at the local Secret Service field office; and the electronic crimes investigator at your local police. Have their contact information easily accessible.

#### **PROCESS**

- Perform a risk analysis on your plan.
- Test/rehearse procedures periodically.
- Develop contingency plans in case your response infrastructure is attacked.

#### WHAT TO REPORT

You should report cybersecurity events that have a real impact on your organization (when damage is done, access is achieved by the intruder, loss occurs, malicious code is implanted) or when you detect something noteworthy or unusual (new traffic pattern, new type of malicious code, specific IP as source of persistent attacks).

At this time, we do not recommend that you report routine probes, port scans or other common events. Neither law enforcement nor the ISACs are prepared to receive or analyze the enormous volume of data this would entail. While such detailed "hit" data has potential value in identifying and defining trends, and facilities like the Internet Storm Center (at the SANS Institute) or the NIPC may eventually get set up to collect detailed event logs, right now it is generally not useful.

Consequently, the form we recommend is designed to report significant, unusual or noteworthy incidents.

#### WHEN AND HOW TO REPORT AN INCIDENT

If an attack is under way, you'll want to pick up the phone and call your previously established lawenforcement contact immediately and communicate the

CIO CYBERTHREAT RESPONSE & REPORTING GUIDELINES

Reprinted through the courtesy of CIO. Copyright © 2003 CXO Media, Inc. ALL RIGHTS RESERVED.

basic information that is included in the CIO Cyberthreat Response Form. There is additional information that will be required to effectively conduct the investigation (see bullet points below), but the form is a good place to start.

Sometimes you will report an incident to law enforcement after the fact—you have detected that something happened, but your systems are functioning normally and whatever damage is likely has already been done. In this case, you will want to gather as much information as possible for the law enforcement agents before you make the call.

Here is some additional information that will help law enforcement agents in their investigation:

- What are the primary systems involved?
- How was the attack carried out?
- What steps have you taken to mitigate or remediate?
- Does a suspect exist? If so, is it a current or former employee/contractor?
- What evidence is available to assist in the investigation (e.g., log files, physical evidence, etc.?)
  To track the status of your case once you've filed a report, contact the field office that is conducting the investigation.

CIO CYBERTHREAT RESPONSE & REPORTING GUIDELINES

Reprinted through the courtesy of CIO. Copyright @ 2003 CXO Media, Inc. ALL RIGHTS RESERVED.

# WHO TO CONTACT

## LAW ENFORCEMENT

There is no single answer for which law enforcement agency to contact in the event of a cyber-security breach. The FBI and U.S. Secret Service share jurisdiction for computer crimes that cross state lines. However, most law enforcement agencies, including the FBI and USSS, encourage people to a) preestablish contact with someone in law enforcement who is trained in and responsible for dealing with computer crime, and b) work with the person or people you have the best relationship with, regardless of agency.

#### FEDERAL AGENCIES, LOCAL CONTACTS

**FBI Field Office** Call the national infrastructure protection and computer intrusion squad at the local field office.\*

**U.S. Secret Service Field Office** Contact the electronic crimes investigator at the local field office.\*

\*A list of local field offices follows Page 6.

# FEDERAL AGENCIES, WASHINGTON FBI/National Infrastructure Protection Center (NIPC)

J. Edgar Hoover Building 935 Pennsylvania Avenue, NW Washington, DC 20535-0001

phone: (202) 323-3205; 888-585-9078

fax: (202) 323-2079 e-mail: nipc.watch@fbi.gov website: www.nipc.gov

reporting: www.nipc.gov/incident/cirr.htm

# Electronic Crimes Branch of the U.S. Secret Service Headquarters

950 H Street, NW Washington, DC 20223 phone: (202) 406-5850 fax: (202) 406-5031

website & reporting: www.treas.gov/usss

#### STATE & LOCAL AGENCIES

**State Attorney General's Office** The website for the National Attorney Generals' Association provides a list with contact information by state.

www.naag.org/issues/20010724-cc\_list.cfm

Local Police: The CrisNet website offers a list of local

law enforcement agencies organized by state.

www.crisnet.com/locallaw/locallaw.html

# OTHER REPORTING BODIES & RESOURCES FOR CYBERTHREAT SUPPORT

Most of the following organizations not only serve as coordination points for reporting incidents, but they also offer lots of useful information for network security and incident response.

#### National Infrastructure Protection Center (NIPC)

Focal point for threat assessment, warning, investigation and response for threats or attacks against United States critical infrastructures.

www.nipc.gov

#### InfraGard

Public/private information-sharing effort led by the FBI and the NIPC. Local chapters across the United States. Great place to develop appropriate contacts with law enforcement.

www.infragard.net

#### **Electronic Crimes Task Force**

Public/private info-sharing effort led by the U.S. Secret Service. Regional task forces located across the United States, and a great place to develop computer-crime law-enforcement contacts.

www.ectaskforce.org/Regional\_Locations.htm

#### Information Sharing & Analysis Centers (ISACs)

Industry specific information sharing for critical infrastructure sectors.

## Forum of Incident Response and Security Teams

A network of computer security incident response teams and info sharing designed for the private sector. www.first.org

CIO CYBERTHREAT RESPONSE & REPORTING GUIDELINES

Reprinted through the courtesy of CIO. Copyright © 2003 CXO Media, Inc. ALL RIGHTS RESERVED.

# **Department of Justice Computer Crime & Intellectual Property Section**

Legal analysis and resources related to computer crime, a how-to-report section and a comprehensive list of cybercrime cases pending and resolved.

www.cybercrime.gov

#### **CERT Coordination Center at Carnegie Mellon**

Federally funded research center provides training, incident handling, R&D, advisories. Lots of good information resources available to the public. www.cert.org

#### **SANS Institute**

Cooperative research organization offers alerts, training and certification; operates Incidents.org and the Internet Storm Center. Like CERT, has lots of good information resources on its website. www.sans.org www.incidents.org

## ADDITIONAL RESOURCES

#### CIO Magazine Security and Privacy Research Center

A collection of articles, guidelines and links for information security issues from an executive perspective. www.cio.com/research/security

## **Specific Documents**

Practices for Protecting Information Resources Assets Texas Dept. of Information Resources www.dir.state.tx.us/IRAPC/practices/index.html

# Handbook for Computer Security Incident Response Teams

Carnegie Mellon University
www.sei.cmu.edu/pub/documents/98.reports/pdf/98h
b001.ndf

# Minimizing Your Potential Vulnerability and Enhancing Effective Response

NIPC

www.nipc.gov/incident/incident3.htm

## Sample Incident Handling Procedure

www.csirt.ws/docs/incident.handling.pro.doc

#### Best Practices for Seizing Electronic Evidence

A Joint Project of the International Association of Chiefs of Police and the U.S. Secret Service www.treas.gov/usss/electronic\_evidence.htm

CIO CYBERTHREAT RESPONSE & REPORTING GUIDELINES

Reprinted through the courtesy of CIO. Copyright @ 2003 CXO Media, Inc. ALL RIGHTS RESERVED.

#### ALABAMA-ILLINOIS

#### TELEPHONE/FAX **ADDRESS**

#### ALABAMA

#### Birmingham

FBI 205.326.6166/205.715.0232 2121 8th Avenue N. Birmingham, AL 35203-2396 USSS 205.731.1144/205.731.0007 Daniel Building 15 South 20th Street, Suite 1125 Birmingham, AL 35233

FBI 334.438.3674/251.415.3235 One St. Louis Centre 1 St. Louis Street, 3rd Floor Mobile, AL 36602-3930 USSS 334.441.5851/334.441.5250 Parkview Office Building 182 St. Francis Street Mobile Al 36602

Montgomery USSS 334.223.7601/334.223.7523 Colonial Financial Center 1 Commerce Street, Suite 605 Montgomery, AL 36104

#### ALASKA

**Anchorage** FBI 907.276.4441/907.265.9599 101 East Sixth Avenue Anchorage, AK 99501-2524 USSS 907.271.5148/907.271.3727 Federal Building & U.S. Courthouse 222 West 7th Avenue, Room 559 Anchorage, AK 99513

#### ARIZONA

#### Phoenix

FBI 602.279.5511/602.650.3024 201 East Indianola Avenue, Suite 400 Phoenix, AZ 85012-2080 USSS 602.640.5580/602.640.5505 3200 North Central Avenue, Suite 1450 Phoenix, AZ 85012

#### Tucson

USSS 520.670.4730/520.670.4826 300 West Congress Street, Room 4-V Tucson, AZ 85701

#### **ARKANSAS**

#### Little Rock

FBI 501.221.9100/501.228.8509 24 Shackleford West Boulevard Little Rock, AR 72211-3755 USSS 501.324.6241/501.324.6097 111 Center Street, Suite 1700 Little Rock, AR 72201-4419

#### CALIFORNIA

#### Fresno

usss 209.487.5204/559.487.5013 5200 North Palm Avenue, Suite 207 Fresno, CA 93704

Los Angeles FBI 310.477.6565/310.996.3359 Federal Office Building 11000 Wilshire Boulevard, Suite 1700 Los Angeles, CA 90024-3672 USSS 213.894.4830 213.894.2948 Roybal Federal Building 255 Fast Temple Street 17th Floor Los Angeles, CA 90012

#### Riverside

USSS 909.276.6781/909.276.6637 4371 Latham Street, Suite 203 Riverside, CA 92501

#### Sacramento

FBI 916.481.9110/916.977.2300 4500 Orange Grove Avenue Sacramento, CA 95841-4205 USSS 916 930 2130/916 930 2140 501 | Street, Suite 9500 Sacramento, CA 95814-2322

# **San Diego** FBI 858.565.1255/858.499.7991

Federal Office Building 9797 Aero Drive San Diego, CA 92123-1800 USSS 619.557.5640/619.557.6658 550 West C Street, Suite 660 San Diego, CA 92101

#### San Francisco

FBI 415.553.7400/415.553 7674 450 Golden Gate Avenue, 13th Floor San Francisco, CA 94102-9523 USSS 415.744.9026/415.744.9051 345 Spear Street San Francisco, CA 94105

#### San Jose

USSS 408.535.5288/408.535.5292 U.S. Courthouse & Federal Building 280 S. First Street, Suite 2050 San Jose CA 95113

#### Santa Ana

USSS 714.246.8257/714.246.8261 200 W. Santa Ana Boulevard. Suite 500 Santa Ana. CA 92701-4164

#### Ventura

USSS 805.339.9180/805.339.0015 5500 Telegraph Road, Suite 161 Ventura, CA 93003

#### COLORADO

#### Colorado Springs

USSS 719.632.3325/719.632.3341 212 N. Wahsatch, Room 204 Colorado Springs, CO 80903

#### Denver

FBI 303.629.7171/303.628.3085 1961 Stout Street, 18th Floor Denver, CO 80294-1823 usss 303 866 1010/303 866 1934 1660 Lincoln Street Denver, CO 80264

#### CONNECTICUT

#### New Haven

FBI 203.777.6311/203.503.5098 600 State Street New Haven, CT 06511-6505 USSS 203.865.2449/203.865.2525 265 Church Street, Suite 1201 New Haven, CT 06510

#### DELAWARE

Wilmington USSS 302.573.6188/302.573.6190 One Rodney Square 920 King Street, Suite 414 Wilmington, DE 19801

# DISTRICT OF COLUMBIA

# Washington, D.C.

FBI (HDQRS.) 202.278.2000/202.278.2478 601 4th Street NW Washington, D.C. 20535-0002 USSS 202.406.8000/202.406.8803 1100 L Street NW, Suite 6000 Washington, D.C. 20005

## USSS (HDQRS.) 202.406.5850/202.406.5031 950 H Street NW

## Washington, D.C. 20223

#### FLORIDA Jacksonville

FBI 904.721.1211/904.727.6242 7820 Arlington Expressway Jacksonville FL 32211-7499 USSS 904.296.0133/904.296.0188 7820 Arlington Expressway, Suite 500

#### Jacksonville, FL 32211 Miami

FBI 305.944.9101/305.787.6538 16320 NW Second Avenue North Miami Beach, FL 33169-6508 USSS 305.629.1800/305.629.1830 8375 NW 53rd Street Miami, FL 33166

Orlando USSS 407.648.6333/407.648.6606 135 West Central Boulevard, Suite 670 Orlando, FL 32801

Tallahassee USSS 850.942.9523/850.942.9526 Building F 325 John Knox Road Tallahassee, FL 32303

**Tampa** FBI 813.273.4566/813.272.8019 Federal Office Building 500 Zack Street, Room 610 Tampa, FL 33602-3917 USSS 813 228 2636/813 228 2618 501 East Polk Street, Room 1101 Tampa, FL 33602

#### West Palm Beach

USSS 561.659.0184/561.655.8484 505 South Flagler Drive West Palm Beach, FL 33401

#### GEORGIA

#### Albany

USSS 229.430.8442/229.430.8441 Albany Tower 235 Roosevelt Avenue, Suite 221 Albany, GA 31702

#### Atlanta

FBI 404.679.9000/404.679.6289 2635 Century Parkway Northeast, Suite 400 Atlanta GA 30345-3112

USSS 404.331.6111/404.331.5058 401 West Peachtree Street, Suite 2906 Atlanta, GA 31702

USSS 912 652 4401/912 652 4062 33 Bull Street Savannah, GA 31401

#### HAWAII

#### Honolulu

FBI 808.566.4300/808.566.4470 Kalanianaole Federal Office Building 300 Ala Moana Boulevard, Room 4-230 Honolulu, HI 96850-0053 USSS 808.541.1912/808.545.4490 Kalanianaole Federal Office Building 300 Ala Moana Boulevard, Room 6-210 Honolulu, HI 96850

# IDAHO

#### Boise

USSS 208.334.1403/208.334.1289 Federal Building - U.S. Courthouse 550 West Fort Street Room 730 Boise, ID 83724-0001

#### ILLINOIS

#### Chicago

FBI 312.421.4310/312.786.2525 E.M. Dirksen Federal Office Building 219 South Dearborn Street, Room 905 Chicago II 60604-1702 USSS 312.353.5431/312.353.1225 Gateway IV Building 300 S. Riverside Plaza, Suite 1200 North Chicago, IL 60606

#### Springfield

FBI 217.522.9675/217.535.4440 400 West Monroe Street, Suite 400 Springfield, IL 62704-1800 USSS 217 492 4033/217 492 4680 400 West Monroe Street, Suite 301 Springfield, IL 62704

CIO CYBERTHREAT RESPONSE & REPORTING GUIDELINES

Reprinted through the courtesy of CIO. Copyright © 2003 CXO Media, Inc. ALL RIGHTS RESERVED. 189

#### INDIANA-NEW MEXICO

#### TELEPHONE/FAX **ADDRESS**

#### INDIANA

#### Evansville

USSS 812.985.9502/812.985.9504 P.O. Box 530 Newburgh, IN 47630

#### Indianapolis

FBI 317.639.3301/317.321.6193 Federal Office Building 575 N. Pennsylvania Street, Room 679 Indianapolis, IN 46204-1585 USSS 317.226.6444/317.226.5494 Federal Office Building 575 N. Pennsylvania Street

Suite 211 Indianapolis IN 46204-1585 South Bend

USSS 219.273.3140/219.271.9301 P.O. Box 477 South Bend, IN 46625

#### Des Moines

USSS 515 284 4565/515 284 4566 210 Walnut Street, Suite 637 Des Moines, IA 50309-2107

#### KANSAS

#### Wichita

USSS 316.269.6694/316.269.6154 Epic Center 301 N. Main Street, Suite 275 Wichita, KS 67202

## KENTUCKY

Lexington
USSS 859.223.2358/859.223.1819 3141 Beaumont Centre Circle Lexington, KY 40513

#### Louisville FBI 502.583.3941/502.569.3869

Federal Building

600 Martin Luther King Jr. Place, Room 500 Louisville, KY 40202-2231 USSS 502.582.5171/502.582.6329 Federal Building 600 Martin Luther King Jr. Place. Room 377 Louisville, KY 40202-2231

#### LOUISIANA

#### **Baton Rouge**

USSS 225.389.0763/225.389.0325 One American Place, Suite 1502 Baton Rouge, LA 70825

#### New Orleans

FBI 504.816.3000/504.816.3306 2901 Leon C. Simon Drive New Orleans, LA 70126 USSS 504.589.4041/504.589.6013 Hale Boggs Federal Building 501 Magazine Street New Orleans, LA 70130

#### Shreveport

USSS 318.676.3500/318.676.3502 401 Edwards Street Shreveport, LA 71101

#### MAINE

# Portland

USSS 207.780.3493/207.780.3301 100 Middle Street West Tower, 2nd Floor Portland, ME 04101

#### MARYLAND

#### **Baltimore**

FBI 410.265.8080/410.281.0339 7142 Ambassador Road Baltimore, MD 21244-2754 USSS 410.962.2200/410.962.0840 100 S. Charles Street, 11th Floor Baltimore MD 21201

Eastern Shore USSS 410.268.7286/410.268.7903 U.S. Naval Academy Police Dept., Headquarters Building 257, Room 221 Annapolis, MD 21402

#### Frederick

USSS 301.293.6434/301.694.8078 Rowley Training Center 9200 Powder Mill Road, Route 2 Laurel, MD 20708

#### MASSACHUSETTS

#### **Boston**

FBI 617.742.5533/617.223.6327 One Center Plaza, Suite 600 Boston, MA 02108 usss 617 565 5640/617 565 5659 Thomas P. O'Neill Jr. Federal Building 10 Causeway Street Boston, MA 02222

#### **MICHIGAN** Detroit

# FBI 313.965.2323/313.237.4009 Patrick V. McNamara Building 477 Michigan Avenue, 26th Floor

Detroit MI 48226 USSS 313.226.6400/313.226.3952 Patrick V. McNamara Building 477 Michigan Avenue Detroit, MI 48226

#### Grand Rapids

USSS 616.454.4671/616.454.5816 330 Ionia Avenue NW. Suite 302 Grand Rapids, MI 490503-2350

#### Saginaw

USSS 989.752.8076/989.752.8048 301 E. Genesee, Suite 200 Saginaw, MI 48607

#### MINNESOTA

FBI 612.376.3200/612.376.3249 111 Washington Avenue South, Suite 1100 Minneapolis, MN 55401-2176 USSS 612.348.1800/612.348.1807 U.S. Courthouse 300 South 4th Street, Suite 750 Minneapolis, MN 55415

#### MISSISSIPPI

Jackson FBI 601.948.5000/601.360.7550 Federal Building 100 West Capitol Street Jackson, MS 39269-1601 USSS 601.965.4436/601.965.4012 Federal Building 100 West Capitol Street, Suite 840 Jackson, MS 39269

#### MISSOURI

#### Kansas City

FBI 816.512.8200/816.512.8545 1300 Summit Kansas City, MO 64105-1362 usss 816 460 0600/816 283 0321 1150 Grand Avenue, Suite 510 Kansas City, MO 64106

#### Springfield

USSS 417.864.8340/417.864.8676 901 St. Louis Street, Suite 306 Springfield, MO 65806

#### St. Louis FBI 314 231 4324/314 589 2636

222 Market Street St. Louis, MO 63103-2516 USSS 314.539.2238/314.539.2567 Thomas F. Eagleton U.S. Courthouse 111 S. 10th Street, Suite 11.346 St. Louis, MO 63102

#### MONTANA

## **Great Falls**

USSS 406.452.8515/406.761.2316 11 Third Street North Great Falls, MT 59401

#### NEBRASKA

#### Omaha

FBI 402.493.8688/402.492.3799 10755 Burt Street Omaha, NE 68114-2000 USSS 402.965.9670/402.445.9638 2707 North 108 Street, Suite 301 Omaha, NE 68164

# NEVADA

#### Las Vegas

FBI 702.385.1281/702.385.1281 John Lawrence Bailey Building 700 East Charleston Boulevard Las Vegas, NV 89104-1545 USSS 702.388.6571/702.388.6668 600 Las Vegas Boulevard South, Suite 600

Las Vegas, NV 89101

USSS 775.784.5354/775.784.5991 100 West Liberty Street, Suite 850 Reno, NV 89501

#### NEW HAMPSHIRE

#### Manchester

USSS 603.626.5631/603.626.5653 1750 Elm Street, Suite 802 Manchester, NH 03104

#### **NEW JERSEY**

#### Atlantic City

USSS 609 487 1300/609 487 1491 Ventnor Professional Campus 6601 Ventnor Avenue Ventnor City, NJ 08406

# Newark

FBI 973.792.3000/973.792.3035 1 Gateway Center, 22nd Floor Newark N.I 07102-9889 USSS 973.656.4500/973.984.5822 Headquarters Plaza, West Towers Speedwell Avenue, Suite 700 Morristown, NJ 07960

#### Trenton

USSS 609.989.2008/609.989.2174 402 East State Street, Suite 3000 Trenton, NJ 08608

## NEW MEXICO

# Albuquerque

FBI 505.224.2000/505.224.2276 415 Silver Avenue SW, Suite 300 Albuquerque, NM 87102 USSS 505.248.5290/505.248.5296 505 Marquette Street NW Albuquerque NM 87102

CIO CYBERTHREAT RESPONSE & REPORTING GUIDELINES

Reprinted through the courtesy of CIO. Copyright © 2003 CXO Media, Inc. ALL RIGHTS RESERVED.

#### **NEW YORK-TENNESSEE**

#### TELEPHONE/FAX **ADDRESS**

#### NEW YORK

**Albany** FBI 518.465.7551/518.431.7463 200 McCarty Avenue Albany, NY 12209 USSS 518.436.9600/518.436.9635 39 North Pearl Street, 2nd Floor Albany, NY 12207

#### Buffalo

FBI 716.856.780/716.843.5288 One FBI Plaza Buffalo, NY 14202-2698 USSS 716.551.4401/716.551.5075 610 Main Street, Suite 300 Buffalo, NY 14202

#### JFK

USSS 718.553.0911/718.553.7626 John F. Kennedy Int'l. Airport Building 75, Room 246 Jamaica, NY 11430

Melville USSS 631.249.0404/631.249.0991

# 35 Pinelawn Road Melville, NY 11747

New York FBI 212.384.1000/212.384.2745 or 2746 26 Federal Plaza, 23rd Floor New York, NY 10278-0004 USSS 212.637.4500/212.637.4687 335 Adams Street, 32nd Floor Brooklyn, NY 11201

#### Rochester

USSS 716.263.6830/716.454.2753 Federal Building 100 State Street, Room 606 Rochester, NY 14614

USSS 315 448 0304/315 448 0302 James Hanley Federal Building 100 S. Clinton Street. Room 1371 Syracuse, NY 13261

#### White Plains

USSS 914 682 6300/914 682 6182 140 Grand Street, Suite 300 White Plains, NY 10601

# NORTH CAROLINA

**Charlotte** FBI 704.377.9200/704.331.4595 Wachovia Building 400 South Tyron Street, Suite 900 Charlotte, NC 28285-0001 USSS 704.442.8370/704.442.8369 One Fairview Center 6302 Fairview Road Charlotte, NC 28210

**Greensboro**USSS 336.547.4180/336.547.4185 4905 Koger Boulevard, Suite 220 Greensboro, NC 27407

#### Raleigh

USSS 919.790.2834/919.790.2832 4407 Bland Road, Suite 210 Raleigh, NC 27609

#### Wilmington

USSS 910.815.4511/910.815.4521 One Rodney Square 920 King Street, Suite 414 Wilmington, DE 19801

#### NORTH DAKOTA

Fargo USSS 701.239.5070/701.239.5071 657 2nd Avenue North, Suite 302A Fargo, ND 58102

#### оню

Cincinnati FBI 513.421.4310/513.562.5650 John Weld Peck Federal Building 550 Main Street, Room 9000 Cincinnati OH 45202-8501 USSS 513.684.3585/513.684.3436 John Weld Peck Federal Building 550 Main Street

#### Cincinnati, OH 45202 Cleveland

FBI 216.522.1400/216.622.6717 Federal Office Building 1240 East 9th Street, Room 3005 Cleveland, OH 44199-9912 USSS 216.706.4365/216.706.4445 6100 Rockside Woods Boulevard Suite 440 Cleveland, OH 44131-2334

**Columbus** USSS 614.469.7370/614.469.2049 500 South Front Street, Suite 800 Columbus, OH 43215

#### Davton

USSS 937.225.2900/937.225.2724 Federal Building 200 West Second Street, Room 811 Dayton, OH 45402

#### Toledo

USSS 419.259.6434/419.259.6437 4 Seagate Center, Suite 702 Toledo, OH 43604

#### OKLAHOMA

#### Oklahoma City FRI 405 290 7770/405 290 3885

3301 West Memorial Drive Oklahoma City, OK 73134 USSS 405.810.3000/405.810.3098 Lakepoint Towers 4013 NW Expressway, Suite 650 Oklahoma City, OK 73116

#### Tulsa

USSS 918.581.7272 Pratt Tower 125 West 15th Street, Suite 400 Tulsa, OK 74119

#### OREGON

#### **Portland**

FBI 503.224.4181/503.552.5400 Crown Plaza Building 1500 SW 1st Avenue, Suite 400 Portland, OR 97201-5828 USSS 503.326.2162/503.326.3258 1001 SW 5th Avenue, Suite 1020 Portland, OR 97204

#### PENNSLYVANIA

#### Philadelphia

FBI 215.418.4000/215.418.4232 William J. Green Jr. Federal Office Building 600 Arch Street 8th Floor Philadelphia, PA 19106 USSS 215.861.3300/215.861.3311 7236 Federal Building 600 Arch Street Philadelphia, PA 19106

## Pittsburgh

FBI 412.471.2000/412.432.4188 U.S. Post Office Building 700 Grant Street, Suite 300 Pittsburgh, PA 15219-1906 USSS 412.395.6484/412.395.6349 1000 Liberty Avenue Pittsburgh, PA 15222

Scranton USSS 570.346.5781/570.346.3003 235 N. Washington Avenue, Suite 247 Scranton, PA 18501

#### RHODE ISLAND

#### Providence

USSS 401.331.6456/401.528.4394 The Federal Center 380 Westminster Street, Suite 343 Providence, RI 02903

#### SOUTH CAROLINA

#### Charleston

USSS 843.747.7242/843.747.7787 5900 Core Avenue, Suite 500 North Charleston, SC 29406

#### Columbia

FBI 803 551 4200/803 551 4324 151 Westpark Boulevard Columbia, SC 29210-3857 USSS 803.765.5446/803.765.5445 1835 Assembly Street, Suite 1425 Columbia, SC 29201

#### Greenville

USSS 864.233.1490/864.235.6237 NCNB Plaza 7 Laurens Street, Suite 508 Greenville, SC 29601

#### SOUTH DAKOTA

#### Sioux Falls

USSS 605.330.4565/605.330.4523 230 South Phillips Avenue, Suite 405 Sioux Falls, SD 57104

Chattanooga, TN 37402

TENNESSEE

Chattanooga

Knoxville FBI 865.544.0751/865.544.3590 John J. Duncan Federal Office Building 710 Locust Street, Suite 600 Knoxville, TN 37902-2537 USSS 865.545.4627/865.545.4633

USSS 423.752.5125/423.752.5130

Post Office Building 900 Georgia Avenue, Room 204

John J. Duncan Federal Office Building 710 Locust Street, Room 517 Knoxville, TN 37902

**Memphis** FBI 901.747.4300/901.747.9621 Eagle Crest Building 225 North Humphreys Boulevard, Suite 3000

Memphis, TN 38120-2107 USSS 901.544.0333/901.544.0342 5350 Poplar Avenue, Suite 204 Memphis, TN 38119

#### Nashville

USSS 615.736.5841/615.736.5848 658 U.S. Courthouse 801 Broadway Street Nashville, TN 37203

191

CIO CYBERTHREAT RESPONSE & REPORTING GUIDELINES

Reprinted through the courtesy of CIO. Copyright © 2003 CXO Media, Inc. ALL RIGHTS RESERVED.

#### **TEXAS-WYOMING**

#### TELEPHONE/FAX **ADDRESS**

## TEXAS

#### Austin

USSS 512.916.5103/512.916.5365 Federal Office Building 300 E. 8th Street Austin, TX 78701

#### Dallas

FBI 214.720.2200/214.922.7459 1801 North Lamar, Suite 300 Dallas, TX 75202-1795 USSS 972.868.3200/972.868.3232 125 East John W. Carpenter Freeway, Suite 300 Irving, TX 75062

# El Paso

FBI 915.832.5000/915.832.5259 660 S. Mesa Hills Drive El Paso, TX 79912 usss 915 533 6950/915 533 8646 Mesa One Building 4849 North Mesa, Suite 210 El Paso, TX 79912

#### Houston

FBI 713.693.5000/713.693.3999 2500 East TC Jester Houston, TX 77008-1300 USSS 713.868.2299/713.868.5093 602 Sawyer Street, Suite 500 Houston, TX 77007

#### Lubbock

USSS 806.472.7347/806.472.7542 1205 Texas Avenue, Room 813 Lubbock, TX 79401

#### McAllen

USSS 956.630.5811/956.630.5838 200 S. 10th Street, Suite 1107 McAllen, TX 78501

#### San Antonio

FBI 210 225 6741/210 978 5380 U.S. Post Office Building 615 East Houston Street, Suite 200 San Antonio, TX 78205-9998 USSS 210.472.6175/210.472.6185 727 East Durango Boulevard, Suite B410 San Antonio, TX 78206-1265

#### Tyler

USSS 903.534.2933 903.581.9569 6101 South Broadway, Suite 395 Tyler, TX 75703

#### UTAH

#### Salt Lake City

FBI 801.579.1400/801.579.4500 257 Towers Building 257 East 200 South, Suite 1200 Salt Lake City, UT 84111-2048 USSS 801.524.5910/801.524.6216 57 West 200 South Street, Suite 450 Salt Lake City, UT 84101

#### VERMONT

FBI 518.465.7551/518.431.7463 Contact field office located in Albany, NY

USSS 617.565.5640/617.565.5659 Contact field office located in Boston, MA

#### VIRGINIA

Norfolk FBI 757.455.0100/757.455.2647 150 Corporate Boulevard Norfolk, VA 23502-4999 USSS 757.441.3200/757.441.3811 Federal Building 200 Granby Street, Suite 640 Norfolk, VA 23510

#### Richmond

FBI 804.261.1044/804.627.4494 1970 East Parham Road Richmond, VA 23228 USSS 804.771.2274/804.771.2076 600 East Main Street, Suite 1910 Richmond, VA 23219

Roanoke USSS 540.345.4301/540.857.2151 105 Franklin Road SW, Suite 2 Roanoke, VA 24011

#### WASHINGTON

#### Seattle

FBI 206.622.0460/206.262.2587 1110 Third Avenue Seattle, WA 98101

USSS 206.220.6800/206.220.6479 890 Federal Building 915 Second Avenue Seattle, WA 98174

USSS 509.353.2532/509.353.2871 601 W. Riverside Avenue, Suite 1340 Spokane, WA 99201

#### WEST VIRGINIA

## Charleston

USSS 304.347.5188/304.347.5187 5900 Core Avenue, Suite 500 North Charleston, SC 29406

#### WISCONSIN

#### Madison

USSS 608.264.5191/608.264.5592 131 W. Wilson Street, Suite 303 Madison, WI 53703

Milwaukee FBI 414.276.4684/414.276.6560 330 East Kilbourn Avenue Milwaukee, WI 53202 USSS 414.297.3587/414.297.3595 572 Courthouse 517 E. Wisconsin Avenue Milwaukee, WI 53202

#### WYOMING

#### Cheyenne

USSS 307.772.2380/307.772.2387 2120 Capitol Avenue, Suite 3026 Cheyenne, WY 82001

The U.S. Secret Service notes that the Electronic Crimes Branch of the USSS Headquarters in Washington, D.C., is ready to field questions and/or accept computer intrusion reports. Tel (202) 406-5850. Fax: (202) 406-5031. Online: www.treas.gov/usss.

The FBI notes computer intrusion reports may also be submitted to the National Infrastructure Protection Center. Tel: (202) 323-3205; (888) 585-9078. Fax: (202) 323-2079. Email: nipc.watch@fbi.gov. Online: www.nipc.gov/incident/cirr.htm

Additional investigative programs may exist within your local law enforce ment community (i.e., city, county or state police, district attorney investigative units, and/or state attorney gener als' offices).

CIO CYBERTHREAT RESPONSE & REPORTING GUIDELINES

Reprinted through the courtesy of CIO. Copyright © 2003 CXO Media, Inc. ALL RIGHTS RESERVED.







# CIO CYBERTHREAT REPORT FORM

This form outlines the basic information law enforcement needs on a first call. You can use it as an internal worksheet or fill it out and e-mail or fax it to law enforcement. Additional data that will help agents in their investigation is outlined in the CIO Cyberthreat Response & Reporting Guidelines, but the best way to determine what will be most helpful to investigators in the event of an attack is to ask.

☐ Site Under Attack	☐ Past Incident	☐ Repeated Incidents, unresolved	
CONTACT INFORMATION			
Name	Title_		
Organization			
Direct-Dial Phone	E-mai	E-mail	
Legal Contact Name		Phone	
Street Address			
		IP	
' The second sec			
ISP Contact Information			
INCIDENT DESCRIPTION			
☐ Denial of Service	☐ Unauthor	ized Electronic Monitoring (sniffers)	
☐ Distributed Denial of Service		f Systems (internal or external)	
☐ Malicious Code (virus, worm)	☐ Website [		
☐ Intrusion/Hack	☐ Probe/Sc	can	
Other (specify)			
DATE/TIME OF INCIDENT DISCOV	'ERY		
Date	Time		
Duration of Attack			
IMPACT OF ATTACK  ☐ Loss/Compromise of Data ☐ System Downtime ☐ Damage to Systems			
<ul><li>☐ Financial Loss (estimated amour</li><li>☐ Damage to the Integrity or Delive</li><li>☐ Other Organizations' Systems Af</li></ul>	ery of Critical Goods, Services or	Information	
*	·	JCTURE, PR IMPACT IF MADE PUBLIC Low Unknown	
SENSITIVITY OF DATA  High	Medium □	Low Unknown	
How did you detect this?			
Have you contacted law enforcement Has the incident been resolved? Ex		o & when?	

Reprinted through the courtesy of CIO. Copyright © 2003 CXO Media, Inc. ALL RIGHTS RESERVED.

# **CONTRIBUTORS**

#### **INDUSTRY**

Manager, ISAC Operations Special Operations Group, X-Force Internet Security Systems, Inc.

#### Bruce Moulton

Past Chairman & Current Advisor Financial Services ISAC

#### John Puckett

VP and General Manager, Wireless and Internet Technologies Polaroid Corp.

#### **Howard Schmidt**

Vice Chair

President's Critical Infrastructure Board and former Chief Security Officer Microsoft Corp

#### Alan Sonnenberg

Senior Director/Engineering and Security, Wireless and Internet Technologies Polaroid Corp.

#### Michael Young

Principal & Chief Information Security Officer State Street Global Advisors

#### UNITED STATES LAW **ENFORCEMENT**

#### Steven Chabinsky

Principal Legal Advisor, National Infrastructure Protection Center & Assistant General Counsel, Office of the General Counsel, FBI

#### Steve Colo

Assistant Director U.S. Secret Service

#### Ronald L. Dick

Director, National Infrastructure Protection Center & Deputy Assistant Director, Counterterrorism Division, FBI

Assistant Director for Government and Public Affairs

## U.S. Secret Service

James Savage Deputy Special Agent in Charge U.S. Secret Service Financial Crimes Division

#### Bruce A. Townsend

Special Agent in Charge U.S. Secret Service Financial Crimes Division

#### **CXO MEDIA**

Abbie Lundberg

Editor in Chief, CIO Magazine

#### Lori Piscatelli

News & Information Assistant

#### Susan Watson

VP, News & Information

## ADDITIONAL REVIEWERS

Steven Agnoli CIO Kirkpatrick &

Lockhart LLP William Crowell

#### Former CIO Meredith Corp.

Patrick Gray Manager, Internet Threat Intelligence Center

Special Operations Group, X-Force Internet Security Systems, Inc.

Scott Hicar CIO

Maxtor Corp.

Paul Ingevaldson

SVP, Technology and International Operations Ace Hardware

Scott Kelly VP of IT Svmtx

Frank O'Connor

CIO ECom Systems, Inc. Steven

Steinbrecher CIO

Contra Costa County

#### Glenn West

Vice President, IT Services Long John Silvers

Marc West CIO

Electronic Arts Ed Winfield

CIO

FX Coughlin Co.

CIO CYBERTHREAT RESPONSE & REPORTING GUIDELINES

Reprinted through the courtesy of CIO. Copyright © 2003 CXO Media, Inc. ALL RIGHTS RESERVED.

# Kruse and Heiser

In their book *Computer Forensics, Incident Response Essentials*, Kruse and Heiser have included an appendix that provides details on "Internet Data Incident Response Guidelines" [Kruse 02]. They cover the goals of incident response, roles and responsibilities of staff involved in incident response, an incident severity chart, and information on incident handling processes. They have provided several process flow charts for handling different types of incident activity (Figures A-10, A-11, and A-12, pages 347, 348, and 349), a few of which have been reproduced here. Appendix B provides an Incident Response Form template (pages 353-361), which has also been included here.

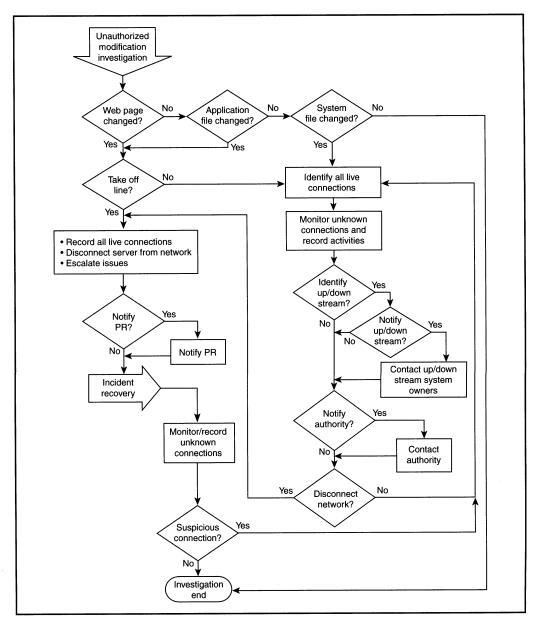


Figure A-10 Process for handling unauthorized modification

Because probing by itself does not pose any direct threat to the target machine and can be easily filtered, no special action is needed to prevent this type of incident. However, it is a good practice to record all detected probing incidents to develop some recognizable patterns as a baseline.

Reprinted with permission of the author (Kruse). Copyright © 2001. For more information, see <a href="http://www.awl.com/cseng">http://www.awl.com/cseng</a>.

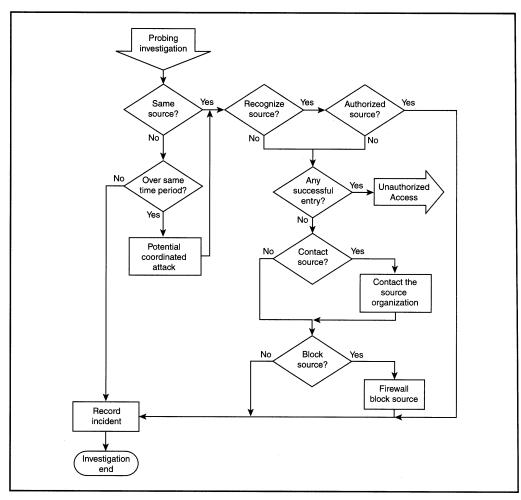


Figure A-11 Process for handling network probing

#### Recovery

At the recovery stage, the security incident investigation is completed. The flowchart in Figure A-12 depicts the process.

#### **Lessons Learned and Recommendations**

The ERCT is responsible for conducting a post mortem session after the system is back to normal to collect the lessons learned. The session should identify weaknesses in the process and suggest areas of improvement. Participants are not limited to the ERCT members, and the meeting is led by the SI.

Reprinted with permission of the author (Kruse). Copyright © 2001. For more information, see <a href="http://www.awl.com/cseng">http://www.awl.com/cseng</a>.

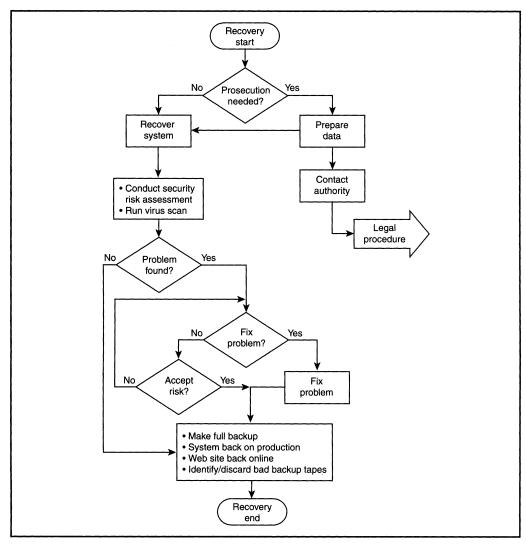


Figure A-12 Process for completing incident recovery

## Conclusion

Security incidents will occur regardless of how much effort is devoted to preventing them. When an incident happens, the first priority is to limit the additional damage. The best way to achieve that goal is by preparing for incidents. This guideline must be understood and followed by all personnel involved in all data center applications and servers.

Reprinted with permission of the author (Kruse). Copyright © 2001. For more information, see <a href="http://www.awl.com/cseng">http://www.awl.com/cseng</a>.

## **Appendix**

# B

## Incident Response Form

General Data Requested for All Incident Types
<ul><li>□ Site under attack</li><li>□ Incident investigation in progress</li><li>□ Incident closed</li></ul>
What assistance do you require:
☐ Immediate call
□ None needed at this time
☐ Follow-up on all affected sites
☐ Contact the "hacking" sites
Site involved (name and acronym):
Point of contact for incident:
Name
Email address
• 7x24 contact information
Alternative point of contact for incident:
Name
Email address
• 7x24 contact information
Type of incident (provide additional details on the appropriate form):
☐ Malicious code: virus, Trojan horse, worm
Probes/scans (nonmalicious data gathering—recurring, massive, unusual)

Reprinted with permission of the author (Kruse). Copyright © 2001. For more information, see <a href="http://www.awl.com/cseng">http://www.awl.com/cseng</a>.

INCIDENT RESPONSE FORM
<ul> <li>□ Attack (successful/unsuccessful intrusions including scanning with attack packets)</li> <li>□ Denial-of-service event</li> <li>□ High embarrassment factor</li> <li>□ Deemed significant by site</li> </ul>
Date and time incident occurred (specify time zone):
A summary of what occurred:
Type of service, information, or project compromised (please provide specifics):  □ Sensitive unclassified such as privacy, proprietary, or source selection
□ Other unclassified
Damage done:
Numbers of systems affected
Nature of loss, if any
System down time
• Cost of incident (for example, unknown, none, $<$ \$10K, $$$ 10K $-$ \$50K, $>$ \$50K)
Name of other sites contacted:
Law enforcement
Other
Details for Malicious Code
Apparent source:  Diskette, CD, etc. Email attachment Software download
Primary system or network involved:

Reprinted with permission of the author (Kruse).

• IP addresses or subnet addresses \_\_\_\_\_ • OS versions \_\_\_\_\_

Copyright © 2001. For more information, see <a href="http://www.awl.com/cseng">http://www.awl.com/cseng</a>. 200

Other affected systems or networks (IPs and OSs):	NOS versions	_
Type of malicious code (include name if known):    Virus	• Other	_
□ Virus □ Trojan horse □ Worm □ Joke program □ Other □ Copy sent to:  • □ Type—macro, boot, memory resident, polymorphic, self-encrypting, stealt □ Payload □ Software infected □ Files erased, modified, deleted, encrypted—any special significance to thes □ Self-propagating via email □ Detectable changes □ Other features  Details: □	Other affected systems or networks (IPs and OSs):	
□ Virus □ Trojan horse □ Worm □ Joke program □ Other □ Copy sent to:  • □ Type—macro, boot, memory resident, polymorphic, self-encrypting, stealt □ Payload □ Software infected □ Files erased, modified, deleted, encrypted—any special significance to thes □ Self-propagating via email □ Detectable changes □ Other features  Details: □		
□ Trojan horse	Type of malicious code (include name if known):	
□ Worm Use program	□ Virus	
□ Joke program □ Other □ Copy sent to:  • □ □ Other • □ Method of operation (for new malicious code): □ Type—macro, boot, memory resident, polymorphic, self-encrypting, stealt □ Payload □ Software infected □ Files erased, modified, deleted, encrypted—any special significance to thes □ Self-propagating via email □ Detectable changes □ Other features  Details: □	☐ Trojan horse	
□ Joke program □ Other □ Copy sent to:  • □ □ Other • □ Method of operation (for new malicious code): □ Type—macro, boot, memory resident, polymorphic, self-encrypting, stealt □ Payload □ Software infected □ Files erased, modified, deleted, encrypted—any special significance to thes □ Self-propagating via email □ Detectable changes □ Other features  Details: □ □	□ Worm	
□ Other □ Copy sent to:  • • •  Method of operation (for new malicious code): □ Type—macro, boot, memory resident, polymorphic, self-encrypting, stealt □ Payload □ Software infected □ Files erased, modified, deleted, encrypted—any special significance to thes □ Self-propagating via email □ Detectable changes □ Other features  Details:		
Method of operation (for new malicious code):  Type—macro, boot, memory resident, polymorphic, self-encrypting, stealt Payload Software infected Files erased, modified, deleted, encrypted—any special significance to thes Self-propagating via email Detectable changes Other features  Details:	□ Other	_
Method of operation (for new malicious code):  Type—macro, boot, memory resident, polymorphic, self-encrypting, stealt Payload Software infected Files erased, modified, deleted, encrypted—any special significance to thes Self-propagating via email Detectable changes Other features  Details:	□ Copy sent to:	
<ul> <li>Method of operation (for new malicious code):</li> <li>Type—macro, boot, memory resident, polymorphic, self-encrypting, stealt</li> <li>Payload</li> <li>Software infected</li> <li>Files erased, modified, deleted, encrypted—any special significance to thes</li> <li>Self-propagating via email</li> <li>Detectable changes</li> <li>Other features</li> </ul> Details:		
Method of operation (for new malicious code):  Type—macro, boot, memory resident, polymorphic, self-encrypting, stealt Payload Software infected Files erased, modified, deleted, encrypted—any special significance to thes Self-propagating via email Detectable changes Other features  Details:		
□ Type—macro, boot, memory resident, polymorphic, self-encrypting, stealt □ Payload □ Software infected □ Files erased, modified, deleted, encrypted—any special significance to thes □ Self-propagating via email □ Detectable changes □ Other features  Details:		
□ Payload □ Software infected □ Files erased, modified, deleted, encrypted—any special significance to thes □ Self-propagating via email □ Detectable changes □ Other features  Details:		
□ Software infected □ Files erased, modified, deleted, encrypted—any special significance to thes □ Self-propagating via email □ Detectable changes □ Other features  Details:		encrypting, stealt
□ Files erased, modified, deleted, encrypted—any special significance to thes □ Self-propagating via email □ Detectable changes □ Other features  Details:	· · · · · · · · · · · · · · · · · · ·	
☐ Detectable changes ☐ Other features  Details:		gnificance to these
□ Other features  Details:	☐ Self-propagating via email	
Details:		
	☐ Other features	
	Details:	
How detected:		
How detected:		
	How detected:	
	ted with permission of the author (Kruse).	

CMU/SEI-2003-TR-001 201

Copyright © 2001. For more information, see <a href="http://www.awl.com/cseng">http://www.awl.com/cseng</a>.

#### INCIDENT RESPONSE FORM

Remediation (actions taken to return the systems to trusted operation):
<ul> <li>□ Antivirus product obtained, updated, or installed for automatic operation</li> <li>□ New policy established on use of email attachments</li> </ul>
☐ Firewall, routers, or email servers updated to detect and scan attachments
Details:
Additional comments:
Details for Probes and Scans
Apparent source:
• IP address
• Host name
• Location of attacking host: ☐ Domestic
□ Foreign □ Insider
Primary systems/networks involved:
IP addresses or subnet addresses
• OS versions
NOS versions
Other affected systems or networks (IPs and OSs):
Method of operation:
<ul> <li>Ports probed/scanned</li> <li>Order of ports or IP addresses scanned</li> </ul>
□ Probing tool
☐ Anything that makes this probe unique
Reprinted with permission of the author (Kruse).
Copyright © 2001. For more information, see <a href="http://www.awl.com/cseng">http://www.awl.com/cseng</a> .

#### INCIDENT RESPONSE FORM

Details:	
How detected:  Another site	
<ul><li>Incident response team</li><li>Log files</li><li>Packet sniffer</li></ul>	
<ul><li>☐ Intrusion detection system</li><li>☐ Anomalous behavior</li><li>☐ User</li></ul>	
Details:	
Log file excerpts:	
Additional Comments:	
Details for Unauthorized Access	
Apparent source:  IP address  Location of host: Domestic Foreign Insider	
Primary systems involved:	
• IP addresses or subnet addresses	
• OS versions	
NOS versions	

Reprinted with permission of the author (Kruse). Copyright © 2001. For more information, see <a href="http://www.awl.com/cseng">http://www.awl.com/cseng</a>.

## INCIDENT RESPONSE FORM Other affected systems or networks (IPs and OSs): Avenue of attack: ☐ Sniffed/guessed/cracked password ☐ Trusted host access □ Vulnerability exploited ☐ Hacker tool used ☐ Utility or port targeted □ Social engineering Details: ☐ Level of access gained—root/administrator, user Method of operation of the attack (more detailed description of actions taken): ☐ Ports or protocols attacked ☐ Attack tools used, if known ☐ Installed hacker tools such as rootkit, sniffers, L0phtCrack, zap ☐ Sites hacker used to download tools ☐ Hacker tools installed ☐ Established a service such as IRC ☐ Looked at who is logged on ☐ Trojanned, listed, examined, deleted, modified, created, or copied files ☐ Left a back door ☐ Names of accounts created and passwords used ☐ Left unusual or unauthorized processes running ☐ Launched attacks on other systems or sites ☐ Other

204 CMU/SEI-2003-TR-001

Reprinted with permission of the author (Kruse).

Copyright © 2001. For more information, see <a href="http://www.awl.com/cseng">http://www.awl.com/cseng</a>.

How detected:	
□ Another site	
☐ Incident response team	
□ Log files	
□ Packet sniffer	
☐ Intrusion detection software	
☐ Anomalous behavior	
□ User	
□ Alarm tripped	
□ TCP Wrapper	
☐ Tripwire	
□ Other	
Details:	
<del></del>	
Log file excerpts:	
Remediation (actions taken to return the systems to trusted operation):	
☐ Patches applied	
☐ Scanners run	
☐ Security software installed	
☐ Unneeded services and applications removed	
□ OS reloaded	
☐ System restored from backup	
☐ Application moved to another system	
☐ Memory or disk space increased	
☐ System placed behind a filtering router or firewall	
☐ Hidden files detected and removed	
☐ Trojan software detected and removed	
☐ System left unchanged to monitor hacker behavior	
□ Other	
Details:	

Reprinted with permission of the author (Kruse).

Copyright © 2001. For more information, see <a href="http://www.awl.com/cseng">http://www.awl.com/cseng</a>.

INCIDENT RESPONSE FORM	
Additional Comments:	
Details for Denial-of-Service Incident	
Apparent source:	
• IP address	
<ul> <li>Location of host:</li> <li>Domestic</li> <li>Foreign</li> <li>Insider</li> </ul>	
Primary systems involved:	
IP addresses or subnet address	
• OS versions	
NOS versions	
Other affected systems or networks (IPs and OSs):	
Method of operation:	
☐ Tool used	
☐ Packet flood	
☐ Malicious packet	
☐ IP spoofing	
□ Ports attacked	
☐ Anything that makes this event unique	
Details:	
Remediation (actions taken to protect the systems):  Application moved to another system  Memory or disk space increased  Shadow server installed	
Reprinted with permission of the author (Kruse).  Copyright © 2001. For more information, see <a href="http://www.awl.com/cseng">http://www.awl.com/cseng</a> .	

#### INCIDENT RESPONSE FORM

☐ System moved behind a filtering Other	ng router or firewall	
Details:		 
Log file excerpts:		 
Additional comments:		

Reprinted with permission of the author (Kruse). Copyright © 2001. For more information, see <a href="http://www.awl.com/cseng">http://www.awl.com/cseng</a>.

## **Nebraska Information Technology Commission**

The Nebraska Information Technology Commission (NITC) has developed a set of procedures for reporting security breaches involving Nebraska state agencies. We have reproduced the procedures document in this appendix.

These incident response procedures also include both a short and long form for reporting incidents:

- Computer Incident Reporting Short Form
- State of Nebraska Information Systems Administrator's Incident Reporting Form

The document and forms are available from <a href="http://www.nitc.state.ne.us/standards/">http://www.nitc.state.ne.us/standards/</a> (see the links for the "Security Architecture" section) [Nebraska 02].

Title	Incident Response and Reporting Procedure for State Government
Category	Security Architecture
Date Adopted	June 18, 2002
Date of Last Revision	April 5, 2002
Date of Next Review	June 2004

State Agencies shall prepare procedures for reporting security breaches and incidents. Documentation on security incidents shall be filed with the Chief Information Officer for the State of Nebraska.

#### Explanation / Key Points

Security is a growing problem. Effective response and collective action are required to counteract security violations and activities that lead to security breaches. Agency management, law enforcement, and others must know the extent of security problems in order to make proper decisions pertaining to policies, programs and allocation of resources. Responding to security alerts will help to prevent incidents from occurring. Quick reporting of some incidents, such as new viruses, is essential to stopping them from spreading and impacting other systems. Reporting computer crimes is the only way for law enforcement to deter and apprehend violators.

These guidelines incorporate most of the "CIO Cyberthreat Response and Reporting Guidelines" jointly sanctioned by the FBI and U.S. Secret Service. A copy of those guidelines is available at: <a href="http://www.cio.com/research/security/incident\_response.pdf">http://www.cio.com/research/security/incident\_response.pdf</a>, <a href="http://www.usss.treas.gov/net\_intrusion.shtml">http://www.usss.treas.gov/net\_intrusion.shtml</a>, or <a href="http://www.fbi.gov/pressrel/pressrel02/cyberguidelines.htm">http://www.fbi.gov/pressrel/pressrel02/cyberguidelines.htm</a>.

Effective response to security incidents requires quick recognition of problems and fast mobilization of skilled staff to return systems to normal. This requires prior documentation of procedures and responsibilities of everyone with a role in responding to the emergency. Continuous improvement by eliminating points of vulnerability and applying lessons learned is an essential component of incident response.

Centralized reporting serves the goal of increasing awareness of vulnerabilities and threats to state government as a whole. In particular, centralized reporting is necessary to discern patterns, identify areas of vulnerability, allocate resources, and develop statewide solutions. Centralized reporting does not substitute for internal reporting to management, reporting to law enforcement, or mobilizing a computer security incident response team (CSiRT). Agencies should develop procedures for internal and external

Reprinted through the courtesy of the State of Nebraska. Available from <a href="http://www.nitc.state.ne.us/standards/">http://www.nitc.state.ne.us/standards/</a>>.

reporting that will meet the needs of centralized reporting with little or no additional work. The centralized reporting is designed to mesh with the postmortem analysis that should follow each incident.

Security incident response should never include retaliation. Defending a system should emphasize preventing security breaches. If there is an intrusion, a defensive response should focus on containing and eradicating the problem, plugging the security hole and getting back to business. Security incident response should never include striking back against attackers. The appropriate law enforcement authorities should handle all punitive actions.

### **Applicability**

These guidelines apply to all non-education state agencies, boards, and commissions, which receive a direct appropriation from the Legislature or any state agency that has a direct connection to the state's network. Educational institutions and other entities are encouraged to develop their own security incident and centralized reporting procedures.

#### Planning and Preparation

Develop an incident response plan and designate people to carry it out. The plan should include details for how you will:

- 1. Detect the incident
- 2. Analyze the incident
- 3. Contain or eradicate the problem
- 4. Provide workarounds or fixes
- 5. Prevent re-infection
- 6. Log events
- 7. Preserve evidence
- 8. Conduct a post-mortem and apply lessons learned

Educate users to raise security awareness and promote security policies. Build a centralized incident reporting system. Establish escalation procedures that lay out actions the agency should take if an attack turns out to be protracted or especially damaging. Make sure your service-level agreements include provisions for security compliance, and spell out reporting requirements and maintenance of systems (including contingency plans) in the event of a cyberattack. Decide in advance under what circumstances you would call the authorities. Plan how and when employees, customers and strategic partners will be informed of the problem. Establish communication procedures, if the media become involved.

Have a single contact to whom employees should report suspicious events and who will track changes in contacts or procedures. Have a single contact that will report incidents to outside agencies, including law enforcement, regulatory bodies and information sharing organizations such as InfraGard.

Reprinted through the courtesy of the State of Nebraska. Available from <a href="http://www.nitc.state.ne.us/standards/">http://www.nitc.state.ne.us/standards/</a>>.

Keep a list of the incident response team members' names, titles and 24/7 contact information, along with their role in a security breach. Have contact information for vendors contracted to help during a security emergency, as well as ISPs and other relevant technology providers. Have contact information for major customers and clients who might be affected. In advance, establish contacts at the relevant law enforcement agencies: typically, the national infrastructure protection and computer intrusion squad at the local FBI field office; the electronic crimes investigator at the local Secret Service field office; and the electronic crimes investigator at the Nebraska State Patrol. Have their contact information easily accessible.

Perform a risk analysis on your plan. Test and rehearse procedures periodically. Develop contingency Plans in case your response infrastructure is attacked.

#### What to Report

The ultimate goal of security incident response and centralized reporting is to protect data and prevent obstruction of government operations. It is important to distinguish between problems that stem from mistakes or miscommunications and true security incidents that involve either malicious intent or intent to circumvent security measures. Security incident reporting should be used only for true security incidents. You should report events that have a real impact on your organization (such as when damage is done, access is achieved by the intruder, loss occurs, web pages are defaced, malicious code is implanted) or when you detect something noteworthy or unusual (new traffic pattern, new type of malicious code, specific IP as source of persistent attacks). Do not report routine probes, port scans, or other common events.

A security incident includes, but is not limited to the following events, regardless of platform or computer environment:

- 1. Evidence of tampering with data;
- 2. Denial of service attack on the agency;
- 3. Web site defacement:
- 4. Unauthorized access or repeated attempts at unauthorized access (from either internal or external sources);
- 5. Social engineering incidents;
- 6. Virus attacks which adversely affect servers or multiple workstations;
- 7. Other incidents that could undermine confidence and trust in the state's information technology systems.

#### When and How to Report an Incident

If an attack is under way, you should call your previously established law enforcement contact immediately and communicate the basic information that is included in the Computer Incident Reporting Short Form. There is additional information that will be required to effectively conduct the investigation (see bullet points below), but the form is a good place to start. Sometimes you will report an incident to law enforcement after the fact—you have detected that something happened, but your systems are functioning normally and whatever damage is likely has already been done. In this case, you will

Reprinted through the courtesy of the State of Nebraska. Available from <a href="http://www.nitc.state.ne.us/standards/">http://www.nitc.state.ne.us/standards/</a>>.

want to gather as much information as possible for the law enforcement agents before you make the call. Here is some additional information that will help law enforcement agents in their investigation:

- 1. What are the primary systems involved?
- 2. How was the attack carried out?
- 3. What steps have you taken to mitigate or remediate?
- 4. Does a suspect exist? If so, is it a current or former employee/contractor?
- 5. What evidence is available to assist in the investigation (e.g., log files, physical evidence, etc.)? To track the status of your case once you've filed a report, contact the field office that is conducting the investigation.

#### Who to Notify

FBI - Omaha Office

InfraGard Coordinator Phone (405) 290-3685 Fax (405) 290-3885 infragard-om@fbi.gov

#### Nebraska State Patrol

Capt. Robert E. Thorson Investigative Services Nebraska State Patrol 1600 Highway 2 Lincoln, Nebraska 68509-4907 Ph. 402-479-4947; Fax: rthorson@nsp.state.ne.us

Sgt. Scott Christensen Coordinator Internet Crimes Against Children Unit Nebraska State Patrol - Omaha 4411 So. 108th Street Omaha, Nebraska 68137 Ph. 402-595-2410; Fax: 402-697-1409 24 hr dispatch number is 402-331-3333. schriste@nsp.state.ne.us www.nsp.state.ne.us

Office of the CIO / NITC (state agencies, only)

Steve Schafer Chief Information Officer 521 South 14<sup>th</sup> Street, Suite 200 Lincoln, Nebraska 68508-2707 Ph. 402-471-4385; Fax: 402-471-4608 slschafe@notes.state.ne.us

Reprinted through the courtesy of the State of Nebraska. Available from <a href="http://www.nitc.state.ne.us/standards/">http://www.nitc.state.ne.us/standards/</a>>.

#### Step-by-step procedure(s)

The Incident Response and Centralized Reporting Procedure for State Government requires that the agency implement the following steps for a complete security incident handling process.

- 1. Establish general procedures for responding to incidents;
- 2. Prepare to respond to incidents;
- 3. Analyze all available information to characterize an incident;
- 4. Communicate with all parties that need to be made aware of an incident and its progress;
- 5. Collect and protect information associated with an incident;
- 6. Apply short-term solutions to contain an incident;
- 7. Eliminate all means of vulnerability pertaining to that incident;
- 8. Return systems to normal operation;
- 9. Closure: Identify and implement security lessons learned.
- Step 1: Establish a computer security incident response team (CSIRT) that can take responsibility for managing security incidents. The CSIRT can be a virtual team that includes people with a wide range of expertise. Agencies should consider forming a CSIRT that serves multiple entities. A clear description of roles and expectations is essential.
- Step 2: Set methods for placing the CSIRT on alert status and ready to take preventative measures. It should include procedures for activating the team once an incident occurs.
- Step 3: Identify and understand the incident. Use the Information Systems Administrator's Incident Reporting form to document the incident.
- Step 4: Contact managers and users affected by an incident, security personnel, law enforcement agencies, vendors, the CERT Coordination Center (<a href="http://www.cert.org/">http://www.cert.org/</a>), and other CSIRTs external to the organization as necessary. It is essential that each agency establishes and follows a single channel of communication. Multiple sources of information while the incident is underway creates confusion, interrupts the work of the response team, and increases vulnerability if the perpetrator is monitoring communications within the agency. It is required that the Computer Incident Reporting Short Form be completed and forwarded to the Nebraska State CIO.
- Step 5: Collect and preserve as much evidence in its original form as possible. Take detailed notes of all evidence found and record each piece of evidence. It is important not to rush. Be aware not to destroy or modify any evidence. If necessary, use low-level copying methods to make a complete copy of the disk and memory state of the affected host(s).

Reprinted through the courtesy of the State of Nebraska. Available from <a href="http://www.nitc.state.ne.us/standards/">http://www.nitc.state.ne.us/standards/</a>>.

- Step 6: As necessary the CSIRT should, (A) physically isolate the affected host(s); (B) change all passwords or disable all accounts on all systems to which the attacker may have had access; (C) disable access to compromised file or date systems that are shared with other computers. Continue to monitor system and network activities
- Step 7: The CSIRT should review local operating system and configuration files for signs of intrusion and remove any means for intruder access including changes made by an intruder. Next, determine if there are uncorrected system or network vulnerabilities and correct them. Last, improve protection mechanisms to limit the exposure of networks and systems.
- Step 8: Determine the requirements and timeframe for returning the system to normal operation. Members of the CSIRT should restore the operating system, applications and data from trusted media and reconnect the restored system to the network. The CSIRT should validate the restored system for potential vulnerabilities.
- Step 9, "Closure" is intended to give the organization an opportunity to learn from the experience of responding to an incident. Every successful intrusion or other incident indicates potential weaknesses in systems, networks, operations, and staff preparedness. These weaknesses provide opportunities for improvement. Steps should include the following points (from CERTCC security practices, <a href="http://www.cert.org/security-improvement/practices/p052.html">http://www.cert.org/security-improvement/practices/p052.html</a>):
  - 1. Hold a post mortem analysis and review meeting with all involved parties. Do this within three to five working days of completing the investigation of an intrusion. Use the attached Information Systems Administrator's Incident Reporting Form to gather information and guide discussion.
  - 2. Prepare a final report for senior management. This ensures awareness of security issues. Use either the Computer Incident Reporting Short Form or the Information Systems Administrator's Incident Reporting Form to report information about the security incident to the Office of the Chief Information Officer. Incidents should be reported no later than 5 working days after returning systems to normal operation.
  - 3. Revise security plans and procedures and user and administrator training to prevent future incidents. Include any new, improved methods resulting from lessons learned.
  - 4. Determine whether or not to perform a new risk analysis based on the severity and impact of an intrusion.
  - 5. Take a new inventory of your system and network assets.
  - 6. Participate in investigation and prosecution, if applicable.

#### Related Rules

Draft security standards for the federal Health Insurance Portability and Accountability Act (HIPAA) would establish administrative procedures to guard data integrity, confidentiality, and availability. These include security incident procedures (45 CFR

Reprinted through the courtesy of the State of Nebraska. Available from <a href="http://www.nitc.state.ne.us/standards/">http://www.nitc.state.ne.us/standards/</a>>.

Standards and Guidelines

#### **Security Architecture**

Part 142.308 (a)(9):

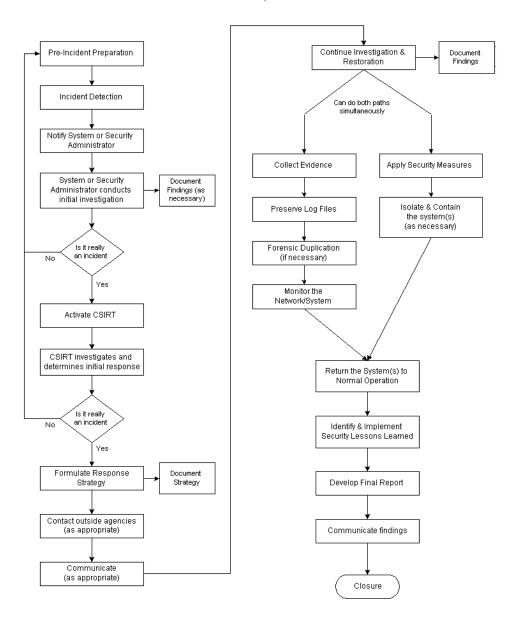
- "(9) Security incident procedures (formal documented instructions for reporting security breaches) that include all of the following implementation features:
- "(i) Report procedures (documented formal mechanism employed to document security incidents).
- "(ii) Response procedures (documented formal rules or instructions for actions to be taken as a result of the receipt of a security incident report)."

#### Attachments/ Forms

Incident Response Process Flow Chart Computer Incident Reporting Short Form Information Systems Administrator's Incident Reporting Form

Reprinted through the courtesy of the State of Nebraska. Available from <a href="http://www.nitc.state.ne.us/standards/">http://www.nitc.state.ne.us/standards/</a>>.

## Incident Response Process



Reprinted through the courtesy of the State of Nebraska. Available from <a href="http://www.nitc.state.ne.us/standards/">http://www.nitc.state.ne.us/standards/</a>.

### COMPUTER INCIDENT REPORTING SHORT FORM

Use this form to report incidents to the Office of the Chief Information Officer of the State of Nebraska. State agencies should send an electronic copy to <a href="mailto:slschafe@notes.state.ne.us">slschafe@notes.state.ne.us</a>, or fax it to (402) 471-4608. This form also outlines the basic information that law enforcement needs on a first call.

STATUS Site Under Attack	Past Incident	Repeated Incidents, unresolved
CONTACT INFORMATION Name	Title	
Organization		
		nail
Legal Contact Name		
Location/Site(s) Involved		
Street Address		
0.1		ateZIP
Main Telephone	Fa	x
ISP Contact Information		
INCIDENT DESCRIPTION		
Denial of Service	☐ Misuse of	Systems (internal or external)
Distributed Denial of Service		inappropriate use by employees)
Intrusion/Hack	Probe/Sc	
Malicious Code (virus, worm)		ized Electronic Monitoring (sniffers)
Wallclous Code (virus, world)		Defacement
Other (specify)		Soldoomoni
DATE/TIME OF INCIDENT DISC Date	· · -· · ·	
Duration of Attack		
IMPACT OF ATTACK		
IMPACT OF ATTACK	Cyatom D	Assumation o
Loss/Compromise of Data	System D	ganizations' Systems Affected
<ul><li>Damage to Systems</li><li>Financial Loss (estimated am</li></ul>		
Damage to the Integrity or De		
Damage to the integrity of De	silvery of Childal Goods, Serv	nces of information
SEVERITY OF ATTACK, INCLU High Medium	DING FINANCIAL LOSS OF Low	R INFRASTRUCTURE Unknown
SENSITIVITY OF DATA		
High Medium	Low	Unknown
How did you detect This?		
Have you contacted law enforcer	nent about this incident befor	re? Who & when?
Has the incident been resolved?	Explain	- me a mem
Reprinted through the courtesy of the	State of Nebraska. Available from	<a href="http://www.nitc.state.ne.us/standards/">http://www.nitc.state.ne.us/standards/</a> .

## State of Nebraska Information Systems Administrator's Incident Reporting Form

Point of Contact Information	
Name	
Title	
Telephone/Fax Numbers	
Email	
Agency	
<b>B.</b> Incident Information	
1. Background Information:	
a. Agency (if same as above, enter "SAME":	
b. Physical Location(s) of affected computer	
system/network (be specific):	
c. Date/time of the incident:	
d. Duration of the incident:	
e. Is the affected system/network critical to the	ne l
agency's mission? (Yes/No)	
2. Nature of Problem (check all that apply	):
a. Intrusion	
b. System impairment/denial of acces	s
c. Unauthorized root access	
d. Web site defacement	
e. Compromise of system integrity	
f. Hoax	
g. Theft	
h. Damage	
i. Unknown	
j. Other (provide details in remarks)	
k. REMARKS:	

 $Reprinted \ through \ the \ courtesy \ of \ the \ State \ of \ Nebraska. \ Available \ from \ <http://www.nitc.state.ne.us/standards/>.$ 

in the remarks section.)	m before? (Yes/No; If yes, please explain
a. REMARKS:	
4. Suspected method of intrusion/attack:	
a. Virus (provide name, if known)	
b. Vulnerable exploited (explain)	
c. Denial of Service	
d. Trojan Horse	
e. Distributed Denial of Service	
f. Trapdoor	
g. Unknown	
h. Other (Provide details in remarks)	
i. REMARKS:	
5. Suspected perpetrator(s) or possible mot	ivation(s) of the attack:
a. Insider/Disgruntled Employee	
b. Former employee	
c. Other (Explain remarks)	
d. Unknown	
e. REMARKS:	
( The appropriate course (ID address) of the	atomaio e /atto ale
6. The apparent source (IP address) of the i	ntrusion/attack:
7. Evidence of spoofing (Yes/No/Unknown)	
7. Evidence of spooning (1 es/140/ Offkhown)	
8. What computers/systems (hardware and	software) were affected (Onerating
system, version):	soltware, were affected (operating
a. Unix	
b. OS2	
c. Linux	
d. VAX/VMS	_
e. NT	

CMU/SEI-2003-TR-001 219

Reprinted through the courtesy of the State of Nebraska. Available from <a href="http://www.nitc.state.ne.us/standards/">http://www.nitc.state.ne.us/standards/</a>>.

f. Windows	
g. Sun OS/Solaris	
h. Other (Please specify in remarks)	
i. REMARKS:	

9. Security Infrastructure in place. (Check all that apply)		
a. Incident/Emergency Response		
Team		
b. Encryption		
c. Firewall		
d. Secure Remote		
Access/Authorization Tools		
e. Intrusion Detection System		
f. Security Auditing Tools		
g. Banners		
h. Packet filtering		
i. Access Control Lists		
j. REMARKS:		

10. Did intrusion/attack result in a loss/compromise of sensitive or information classified as private?	
a. Yes (provide details in remarks)	
b. No	
c. Unknown	
d. REMARKS:	

11. Did the intrusion/attack result in damage to system(s) or data?		
a. Yes (provide details in remarks)		
b. No		
c. Unknown		
d. REMARKS:		

## 12. What actions and technical mitigation have been taken?

Reprinted through the courtesy of the State of Nebraska. Available from <a href="http://www.nitc.state.ne.us/standards/">http://www.nitc.state.ne.us/standards/</a>>.

a. System(s) disconnected from the network?	
network?	
b. System Binaries checked?	
c. Backup of affected system(s)?	
=	
d. Log files examined?	
e. Other (Please provide details in remarks)	
f. No action(s) taken	
g. REMARKS:	
g. KLWAKKS.	
13. Has law enforcement been notified? (Chec	ly all that apply
a. Yes-local law enforcement	к ан шас арргу.)
b. Yes-Nebraska State Patrol	
c. Yes-FBI field office	
d. Not	
e. REMARKS:	
4. **	
14. Has another agency/organization been int	ormed as assisted with the response?
a. Yes-Information Management	
Carriage	
Services  b. Ves-Division of Communications	
b. Yes-Division of Communications	
b. Yes-Division of Communications c. Yes-CERT-CC	
b. Yes-Division of Communications c. Yes-CERT-CC d. Yes-Other (provide details in	
b. Yes-Division of Communications c. Yes-CERT-CC d. Yes-Other (provide details in remarks)	
b. Yes-Division of Communications c. Yes-CERT-CC d. Yes-Other (provide details in remarks) e. No	
b. Yes-Division of Communications c. Yes-CERT-CC d. Yes-Other (provide details in remarks)	
b. Yes-Division of Communications c. Yes-CERT-CC d. Yes-Other (provide details in remarks) e. No	
b. Yes-Division of Communications c. Yes-CERT-CC d. Yes-Other (provide details in remarks) e. No	
b. Yes-Division of Communications c. Yes-CERT-CC d. Yes-Other (provide details in remarks) e. No f. REMARKS:	
b. Yes-Division of Communications c. Yes-CERT-CC d. Yes-Other (provide details in remarks) e. No	
b. Yes-Division of Communications c. Yes-CERT-CC d. Yes-Other (provide details in remarks) e. No f. REMARKS:	
b. Yes-Division of Communications c. Yes-CERT-CC d. Yes-Other (provide details in remarks) e. No f. REMARKS:	

If the reported incident is a criminal matter, you may be contacted by law enforcement for additional information.

Reprinted through the courtesy of the State of Nebraska. Available from <a href="http://www.nitc.state.ne.us/standards/">http://www.nitc.state.ne.us/standards/</a>.

C. Closure Information (Optional, Except 9 & 10)
1. (Optional) Did your detection and response process and procedures work as intended? If not, where did they not work? Why did they not work?
REMARKS:
2. (Optional) Methods of discovery and monitoring procedures that would have improved your ability to detect an intrusion.
REMARKS:
2 (Ontional) Improvements to much design and took that would have sided you in
3. (Optional) Improvements to procedures and tools that would have aided you in the response process. For example, consider using updated router and firewall
filters, placement of firewalls, moving the compromised system to a new name or IP
address, or moving the compromised machine's function to a more secure area of your network.
REMARKS:
4. (Optional) Improvements that would have enhanced your ability to contain an intrusion.
REMARKS:
5. (Optional) Correction procedures that would have improved your effectiveness in recovering your systems.
REMARKS:

Reprinted through the courtesy of the State of Nebraska. Available from <a href="http://www.nitc.state.ne.us/standards/">http://www.nitc.state.ne.us/standards/</a>>.

6. (Optional) Updates to policies and procedures that would have allowed the response and recovery processes to operate more smoothly.
REMARKS:
7. (Optional) Topics for improving user and system administrator preparedness.
REMARKS:
8. (Optional) Areas for improving communication throughout the detecting and
response processes.  REMARKS:
REWARKS.
9. (Required) A description of the costs associated with an intrusion, including a
monetary estimate if possible.
REMARKS:
10. (Required) Summary of post mortem efforts.
REMARKS:

Reprinted through the courtesy of the State of Nebraska. Available from <a href="http://www.nitc.state.ne.us/standards/">http://www.nitc.state.ne.us/standards/</a>>.

## **SANS**

SANS provides the following incident handling forms:

- Incident Contact List
- Incident Identification
- Incident Survey
- Incident Containment
- Incident Eradication
- Incident Communication Log

The forms are available from <a href="http://www.sans.org/incidentforms/">http://www.sans.org/incidentforms/</a> [SANS 03].

INCIDENT	CONTACT	Грі
	CONTACT	டாசா

DATE UPDATED:\_\_\_\_\_

Corporate Security O	fficer:	Corporate Incident	Handling, CIRT, or FIRST Team:
Name:		Name:	
Title:		Title:	
Phone:	Alt. Phone:	Phone:	Alt. Phone:
Mobile:	Pager:	Mobile:	Pager:
Fax:	Alt. Fax:	Fax:	Alt. Fax:
E-mail:		E-mail:	
Address:		Address:	
Corporate Legal Affai	rs Officer:	CIO or Information	Systems Security Manager:
Name:		Name:	
Title:	<sub>C</sub>	Title:	
Phone:	Alt. Phone:	Phone:	Alt. Phone:
Mobile:	Pager:	Mobile:	Pager:
Fax:	Alt. Fax:	Fax:	Alt. Fax:
E-mail:		E-mail:	
Address:		Address:	
Corporate Public Affa	irs Officer:	Other (Specify):	
Name:		Name:	
Title:		Title:	
Phone:	Alt. Phone:	Phone:	Alt. Phone:
Mobile:	Pager:	Mobile:	Pager:
Fax:	Alt. Fax:	Fax:	Alt. Fax:
E-mail:		E-mail:	
		Addroso:	

### INCIDENT CONTACT LIST

DATE UPDATED:\_\_\_\_\_

#### **Local Contacts**

Internet Service Prov	vider Technical Contact:	Local FBI or Equivalent	ent Agency:
Name:		Name:	
Title:		Title:	
Phone:	Alt. Phone:	Phone:	Alt. Phone:
Mobile:	Pager:	Mobile:	_ Pager:
Fax:	_ Alt. Fax:	Fax:	_ Alt. Fax:
E-mail:		E-mail:	
Address:		Address:	
Local Law Enforcem	ent Computer Crime:	Local CIRT or FIRST	Team:
Name:		Name:	
Title:		Title:	
Phone:	Alt. Phone:	Phone:	Alt. Phone:
Mobile:	Pager:	Mobile:	_ Pager:
Fax:	_ Alt. Fax:	Fax:	_ Alt. Fax:
E-mail:		E-mail:	
Address:		Address:	
Other (Specify):		Other (Specify):	
Name:		Name:	
Title:		Title:	
Phone:	Alt. Phone:	Phone:	Alt. Phone:
Mobile:	Pager:	Mobile:	_ Pager:
Fax:	_ Alt. Fax:	Fax:	_ Alt. Fax:
E-mail:		E-mail:	
Address:		Address:	

© Copyright SANS Institute 2003

Prepared By: Greg Jones

All Rights Reserved

## INCIDENT CONTACT LIST

DATE UPDATED:\_\_\_\_\_

#### Other Contacts

Other (Sp	ecify):	Other (Specify):	
Name:		Name:	
Title:		Title:	
Phone:	Alt. Phone:	Phone:	Alt. Phone:
Mobile:	Pager:	Mobile:	Pager:
Fax:	Alt. Fax:	Fax:	Alt. Fax:
E-mail:		E-mail:	<u> </u>
Address:		Address:	
Other (Sp	ecify):	Other (Specify):	
Name:		Name:	
Title:		Title:	
Phone:	Alt. Phone:	Phone:	Alt. Phone:
Mobile:	Pager:	Mobile:	Pager:
Fax:	Alt. Fax:	Fax:	Alt. Fax:
E-mail:		E-mail:	
Address:		Address:	
Other (Sp	ecify):	Other (Specify):	
Name:		Name:	
Title:	G	Title:	
Phone:	Alt. Phone:	Phone:	Alt. Phone:
Mobile:	Pager:	Mobile:	Pager:
Fax:	Alt. Fax:	Fax:	Alt. Fax:
E-mail:		E-mail:	
Address:		Address:	

© Copyright SANS Institute 2003

Prepared By: Greg Jones

All Rights Reserved

## INCIDENT IDENTIFICATION

DATE UPDATED:\_\_\_\_\_

	Genera	Il Information	
ncident Detector's I	Information:		
Name:		Date and Time Detected:	
Γitle:			
Phone:	Alt. Phone:	Location Incident Detected From:	
	 _ Pager:		
	_ Alt. Fax:	Additional Information:	
		Additional mormation.	
iddress:			
Detector's Signature:		Date Signed:	
	Incide	nt Summary	
Malicious Code  ncident Location:  iite:	Unauthorized Access	Other:  How was the Intellectual Property	
Site Point of Contact:			
Phone:	Alt. Phone:		
Mobile:	_ Pager:		
ax:	_ Alt. Fax:		
-mail:			
Address:			
.dditional Information: _			
© Copyright SANS In	stitute 2003 Prep.	ared By: Greg Jones	All Rights Reserve

## Page \_\_ of \_\_ **INCIDENT SURVEY** DATE UPDATED:\_\_\_\_\_ Location(s) of affected systems: \_\_ Date and time incident handlers arrived at site: \_\_\_\_\_ Describe affected information system(s) (one form per system is recommended): Hardware Manufacturer:\_\_\_ Serial Number: \_ Corporate Property Number (if applicable): \_\_\_ Is the affected system connected to a network? • YES • NO System Name: \_\_\_ System Network Address:\_\_\_\_\_ MAC Address: \_\_ Is the affected system connected to a modem? • YES • NO Phone Number: \_\_ Describe the physical security of the location of affected information systems (locks, security alarms, building access, etcetera): © Copyright SANS Institute 2003 Prepared By: Greg Jones All Rights Reserved

COMPUTER SECURITY INCIDENT HANDLING FORMS

Incident Containment	Date Updated:
lealate offerted aveterne.	
Isolate affected systems:	
Command Decision Team approved removal from network	? • YES • NO
If YES, date and time systems were removed:	
If NO, state the reason:	
	8
Backup affected systems:	
System backup successful for all systems? • YES •	NO
Name of persons who did backup:	
Date and time backups started:	
Date and time backups complete:	
Backup tapes sealed? • YES • NO	Seal Date:
Backup tapes turned over to:	
Signature:	Date:
Rackun Storage Location:	

COMPUTER SECURITY INCIDENT HANDLING F	ORMS PAGE 0	OF
INCIDENT ERADICATION	Date Updated:	
Name of persons performing forensics on systems:		
Was the vulnerability identified? • YES • NO  Describe:		
	<u></u>	
What was the validation procedure used to ensure problem was en	adicated:	
		_

## INCIDENT COMMUNICATION LOG

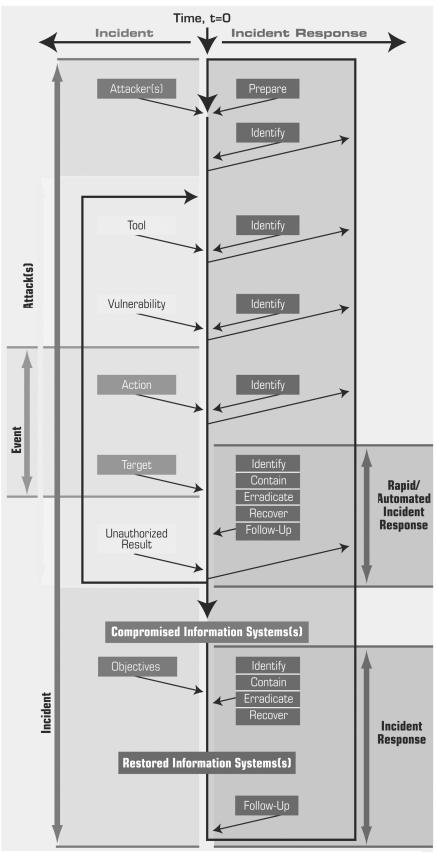
DATE UPDATED:\_\_\_\_\_

Date:	Time: • am •	pm	Method (mail, phone, email, etc.):
Initiator Name:			Receiver Name:
Initiator Title:			Receiver Title:
Initiator Organization: _			Receiver Organization:
Initiator Contact Info:			Receiver Contact Info:
Details:			
Date:	. Time:	pm	Method (mail, phone, email, etc.):
Initiator Name:			Receiver Name:
Initiator Title:			Receiver Title:
Initiator Organization: _			Receiver Organization:
Initiator Contact Info:		_6	Receiver Contact Info:
Details:			
Date:	Time: • am •	pm	Method (mail, phone, email, etc.):
Initiator Name:	(6)		Receiver Name:
Initiator Title:	2		Receiver Title:
Initiator Organization: _			Receiver Organization:
Initiator Contact Info:			Receiver Contact Info:
Details:			
© Copyright SANS	Copyright SANS Institute 2003 Prepared By: Greg Jones All Rights Rese		

#### **Steele**

The Information Assurance Technology Analysis Center (IATAC) Volume 5, Number 1 (Spring 2002) newsletter contains an article, "Information Systems Security Incident Response," by Gordon Steele [Steele 02]. One section of the article provides a graphical abstraction of an incident flow timeline. The author presents this approach as a mechanism to allow incident handlers "to envision where they might be at any given point in time" in the incident response process.

The newsletter is available at <a href="http://iac.dtic.mil/iatac/news">http://iac.dtic.mil/iatac/news</a> events/pdf/Vol5 No1.pdf.



Reprinted with permission of IATAC. (IAnewsletter, Volume 5, Number 1, page 22, Spring 2002). Copyright © 2002

For more information see <a href="http://iac.dtic.mil/iatac/news\_events/pdf/Vol5\_No1.pdf">http://iac.dtic.mil/iatac/news\_events/pdf/Vol5\_No1.pdf</a>

#### **United States Secret Service**

The USSS has developed a "Cyber Threat/Network Incident Report," Secret Service Form 4017. It is provided in two different formats, an OmniForm Mailable Filler and an Adobe Acrobat PDF. The PDF version has been included here [USSS 01]. Both formats are available at <a href="http://www.secretservice.gov/net\_intrusion\_forms.shtml">http://www.secretservice.gov/net\_intrusion\_forms.shtml</a>.



## **Network Incident Report**

United States Secret Service • Financial Crimes Division • Electronic Crimes Branch
Telephone: 202-406-5850 FAX: 202-406-9233 e-mail: ecb@secretservice.gov

0 0 14 1 1 1 1 1 1 1 1 1 1 1 1 1 1 1 1 1		
Subject: ☐ Site under attack ☐ Incident investigation in progress ☐ Incident closed		
What assistance do you require:  ☐ Immediate call ☐ None needed at this time ☐ Follow-up on all affected sites ☐ Contact the "hacking" site(s)		
Site involved (name & acronym):		
POC for incident:  • Name / Title  • Organization  • E-mail • 7 x 24 contact information		
Alternate POC for incident:  • Name / Title		
Organization     F-mail		
Type of Incident:  ☐ Malicious code: virus, Trojan horse, worm ☐ Probes/scans (non-malicious data gatheringrecurring, massive, unusual) ☐ Attack (successful/unsuccessful intrusions including scanning with attack packets) ☐ Denial-of-service event ☐ High embarrassment factor ☐ Deemed significant by site		
Date and time incident occurred (specify time zone):		
A summary of what happened:		
Type of service, information, or project compromised (please provide specifics):  □ Sensitive unclassified such as privacy, proprietary, or source selection  □ Other unclassified		
Damage done:  • Numbers of systems affected  • Nature of loss, if any  • System downtime  • Cost of incident: □unknown □ none □<\$10K □\$10K - \$50K □>\$50K  Name other sites contacted		
Law EnforcementOther:		

UNITED STATES SECRET SERVICE

SSF 4017 (03/2002)

Reprinted through the courtesy of the United States Secret Service. Available from <a href="http://www.secretservice.gov/net\_intrusion\_forms.shtml">http://www.secretservice.gov/net\_intrusion\_forms.shtml</a>>.

Page 1

#### **Details for Malicious Code**

Details for Malicious Code	
Apparent source:	
☐ Diskette, CD, etc.	
☐ E-mail attachment	
□ Software download	
- Contware download	
Primary system or network involved:	
IP addresses or sub-net addresses	
OS version(s)	
NOS version(s)	
• Other	
Other affected systems or networks (IPs and OS	Ss):
Type of malicious code (include name if known)	:
☐ Virus	
☐ Virus Trojan horse	
D Worm	
☐ Worm	
☐ Joke program	
Other	
☐ Copy sent to	
• •	
<u> </u>	
<u></u>	
Method of Operation (for new malicious code):	Details:
☐ Type: macro, boot, memory resident,	
polymorphic, self encrypting, stealth	
☐ Payload	
☐ Software infected	
<del></del>	
☐ Files erased, modified, deleted, encrypted	
(any special significance to these files)	
☐ Self propagating via e-mail	
□ Detectable changes	
Other features	
<del>-</del>	
How detected:	
Remediation (what was done to return	Details:
the system(s) to trusted operation):	Details.
Anti-virus product gotten, updated, or installed	
for automatic operation	
■ New policy instituted on attachments	
☐ Firewall or routers or e-mail servers updated	
to detect and scan attachments	
Additional comments:	
Additional comments.	
UNITED STATES SECRET SERVICE	CCF 4047 (02/2002)

UNITED STATES SECRET SERVICE

SSF 4017 (03/2002)

Page 2

Reprinted through the courtesy of the United States Secret Service. Available from <a href="http://www.secretservice.gov/net\_intrusion\_forms.shtml">http://www.secretservice.gov/net\_intrusion\_forms.shtml</a>>.

#### **Details for Probes and Scans**

Apparent source:  IP address  Host name  Location of attacking host:  Domestic  Foreign Insider  Primary system(s) / network(s) involved:  IP addresses or sub-net addresses  OS version(s)		
• NOS version(s)		
Other affected systems or networks (IPs and OSs):		
Method of Operation:  ☐ Ports probed/scanned ☐ Order of ports or IP addresses scanned ☐ Probing tool ☐ Anything that makes this probe unique	Details:	
How detected:  ☐ Another site ☐ Incident response team ☐ Log files ☐ Packet sniffer ☐ Intrusion detection system ☐ Anomalous behavior ☐ User	Details:	
Log file excerpts:		
Additional comments:		

UNITED STATES SECRET SERVICE

SSF 4017 (03/2002)

Page 3

Reprinted through the courtesy of the United States Secret Service. Available from <a href="http://www.secretservice.gov/net\_intrusion\_forms.shtml">http://www.secretservice.gov/net\_intrusion\_forms.shtml</a>>.

#### **Details for Unauthorized Access**

Details for Offauthorized Access	
Apparent source:	
IP address	
Host name	
Location of attacking host:	
☐ Domestic	<del></del>
Foreign	
☐ Insider	
Primary system(s) involved:	
IP addresses or sub-net addresses	
• OS version(s)	
NOS version(s)	
Other affected systems or networks (IPs and O	Colu
Other affected systems of fletworks (IPS and O	<b>3</b> 5).
Avenue of attack:	Details:
☐ Sniffed/guessed/cracked password	Bottanor
☐ Trusted host access	
☐ Vulnerability exploited	
Hacker tool used	
Utility or port targeted	
Social engineering	
Level of access gained-root/administrator, user	
,,,,	
Method of operation of the attack	Details:
(more detailed description of what was done):	
D Port(s) or protocol(s) attacked	
Port(s) or protocol(s) attacked	
Attack tool(s) used, if known	
Installed hacker tools such as rootkit,	
sniffers, 10phtcrack, zap	
☐ Site(s) hacker used to download tools	
Where hacker tools were installed	
Established a service such as IRC	
Looked around at who is logged on	
☐ Trojanned, listed, examined, deleted,	
modified, created, or copied files	
☐ Left a backdoor	
☐ Names of accounts created and	
passwords used	
Left unusual or unauthorized processes	
running	
☐ Launched attacks on other systems or sites	
☐ Other	
LIMITED STATES SECRET SERVICE	CCE 4047 (02/2002)

UNITED STATES SECRET SERVICE

SSF 4017 (03/2002)

Reprinted through the courtesy of the United States Secret Service. Available from <a href="http://www.secretservice.gov/net\_intrusion\_forms.shtml">http://www.secretservice.gov/net\_intrusion\_forms.shtml</a>>.

Page 4

### **Details for Unauthorized Access (continued)**

How detected:	Details:
☐ Another site ☐ Incident response team	
Log files	
☐ Packet sniffer/intrusion detection software	
☐ Intrusion detection software	
Anomalous behavior	
User	
☐ Alarm tripped ☐ TCP Wrappers	
☐ TRIPWIRED	
☐ Other	
Log file excerpts:	
Remediation (what was done to return the	Details:
system(s) to trusted operation):	
Patches applied	
Scanners run	
<ul><li>Security software installed:</li><li>Unneeded services and applications removed</li></ul>	
☐ OS reloaded	
<ul> <li>□ OS reloaded</li> <li>□ Restored from backup</li> <li>□ Application moved to another system</li> <li>□ Memory or disk space increased</li> </ul>	
<ul> <li>□ OS reloaded</li> <li>□ Restored from backup</li> <li>□ Application moved to another system</li> <li>□ Memory or disk space increased</li> <li>□ Moved behind a filtering router or firewall</li> </ul>	
<ul> <li>□ OS reloaded</li> <li>□ Restored from backup</li> <li>□ Application moved to another system</li> <li>□ Memory or disk space increased</li> <li>□ Moved behind a filtering router or firewall</li> <li>□ Hidden files detected and removed</li> </ul>	
<ul> <li>□ OS reloaded</li> <li>□ Restored from backup</li> <li>□ Application moved to another system</li> <li>□ Memory or disk space increased</li> <li>□ Moved behind a filtering router or firewall</li> <li>□ Hidden files detected and removed</li> <li>□ Trojan software detected and removed</li> </ul>	
<ul> <li>□ OS reloaded</li> <li>□ Restored from backup</li> <li>□ Application moved to another system</li> <li>□ Memory or disk space increased</li> <li>□ Moved behind a filtering router or firewall</li> <li>□ Hidden files detected and removed</li> <li>□ Trojan software detected and removed</li> <li>□ Left unchanged to monitor hacker</li> </ul>	
<ul> <li>□ OS reloaded</li> <li>□ Restored from backup</li> <li>□ Application moved to another system</li> <li>□ Memory or disk space increased</li> <li>□ Moved behind a filtering router or firewall</li> <li>□ Hidden files detected and removed</li> <li>□ Trojan software detected and removed</li> <li>□ Left unchanged to monitor hacker</li> <li>□ Other</li> </ul>	
<ul> <li>□ OS reloaded</li> <li>□ Restored from backup</li> <li>□ Application moved to another system</li> <li>□ Memory or disk space increased</li> <li>□ Moved behind a filtering router or firewall</li> <li>□ Hidden files detected and removed</li> <li>□ Trojan software detected and removed</li> <li>□ Left unchanged to monitor hacker</li> </ul>	
<ul> <li>□ OS reloaded</li> <li>□ Restored from backup</li> <li>□ Application moved to another system</li> <li>□ Memory or disk space increased</li> <li>□ Moved behind a filtering router or firewall</li> <li>□ Hidden files detected and removed</li> <li>□ Trojan software detected and removed</li> <li>□ Left unchanged to monitor hacker</li> <li>□ Other</li> </ul>	
<ul> <li>□ OS reloaded</li> <li>□ Restored from backup</li> <li>□ Application moved to another system</li> <li>□ Memory or disk space increased</li> <li>□ Moved behind a filtering router or firewall</li> <li>□ Hidden files detected and removed</li> <li>□ Trojan software detected and removed</li> <li>□ Left unchanged to monitor hacker</li> <li>□ Other</li> </ul>	
<ul> <li>□ OS reloaded</li> <li>□ Restored from backup</li> <li>□ Application moved to another system</li> <li>□ Memory or disk space increased</li> <li>□ Moved behind a filtering router or firewall</li> <li>□ Hidden files detected and removed</li> <li>□ Trojan software detected and removed</li> <li>□ Left unchanged to monitor hacker</li> <li>□ Other</li> </ul>	
<ul> <li>□ OS reloaded</li> <li>□ Restored from backup</li> <li>□ Application moved to another system</li> <li>□ Memory or disk space increased</li> <li>□ Moved behind a filtering router or firewall</li> <li>□ Hidden files detected and removed</li> <li>□ Trojan software detected and removed</li> <li>□ Left unchanged to monitor hacker</li> <li>□ Other</li> </ul>	
<ul> <li>□ OS reloaded</li> <li>□ Restored from backup</li> <li>□ Application moved to another system</li> <li>□ Memory or disk space increased</li> <li>□ Moved behind a filtering router or firewall</li> <li>□ Hidden files detected and removed</li> <li>□ Trojan software detected and removed</li> <li>□ Left unchanged to monitor hacker</li> <li>□ Other</li> </ul>	SSF 4017 (03/2002)

Page 5

Reprinted through the courtesy of the United States Secret Service. Available from <a href="http://www.secretservice.gov/net\_intrusion\_forms.shtml">http://www.secretservice.gov/net\_intrusion\_forms.shtml</a>>.

## **Details for Denial-of-Service Incident** Apparent source: • IP address · Location of host: Domestic ☐ Foreign ☐ Insider Primary system(s) involved: IP addresses or sub-net address • OS version(s) \_ • NOS version(s) \_ Other affected systems or networks (IPs and OSs): Method of Operation: Details: ☐ Tool used ☐ Packet flood ■ Malicious packet ☐ IP Spoofing Ports attacked ☐ Anything that makes this event unique Remediation Details: (what was done to protect the system(s)): ☐ Application moved to another system ☐ Memory or disk space increased ☐ Shadow server installed ☐ Moved behind a filtering router or firewall ☐ Other Log file excerpts: Additional comments:

UNITED STATES SECRET SERVICE

SSF 4017 (03/2002)

Page 6

Reprinted through the courtesy of the United States Secret Service. Available from <a href="http://www.secretservice.gov/net\_intrusion\_forms.shtml">http://www.secretservice.gov/net\_intrusion\_forms.shtml</a>>.

## Van Wyk and Forno

In their book *Incident Response*, van Wyk and Forno provide an example for one approach in documenting information in an incident report [van Wyk 02]. The topics covered in the sample report are

- incident chronology
- comments and recommendations
- law enforcement coordination
- damage assessment
- management review

# B

# Sample Incident Report

This is a sample incident report regarding a real-world situation where a technically-savvy manager arbitrarily shut down a firewall protecting a critical server cluster supporting a major e-commerce company. The names, titles, and locations have been changed.

## Incident Chronology

#### 09:10

Eric Austin (Chief Engineer) calls Security stating that he noticed the Denver Internet firewall is down.

#### 09:17

Mark Brackett (Security Director) asks if the firewall is down due to the scheduled on-site work that he knows will happen soon. Steve Dormann (Operations Manager) is located and replies at 09:41 that that work will happen next week and that today's problem is not related to any scheduled work activities. Various conference calls and ad-hoc meetings involving the cognizant managers are held to get a handle on the situation and develop courses of action.

#### 11:24

Paula Neal (Network Architecture Manager) reports that she turned off the Denver firewall from home since she noted that the site was losing 7 out of 10 DNS queries to the rootserver located at that location.

#### 14:30

Word that the Sprint T-1 to Denver (connecting to that rootserver) is down. Operations staff are unable to access the site to determine the scope of the problem.

194

Reprinted with permission of O'Reilly & Associates, Inc. Copyright © 2001. For more information, see <a href="http://oreilly.com/">http://oreilly.com/</a>>.

#### 16:30

Adam Cronin (Rootserver Technical Coordinator) reported that the Denver firewall was brought up earlier this afternoon; however, as of this writing, the T-1 connection from Sprint is still inoperative. Security can see that the firewall is up via the Internet, but is unable to log onto the system since that internal T-1 link is down, and no modems are deployed at that site.

#### 19.10

Steve Dormann reports the T-1 to Denver is reestablished. Operations and Security begin to review each system to determine if any compromises were made.

#### 20:50

Mark Brackett reports to the Operations Department that their review of the nine systems in Denver did not reveal any unknown problems. He recommends a second review of these systems when the tech team is on-site next week, and that both Operations and Security monitor these servers in the interim "just to make sure."

#### Security Office Comments and Recommendations

The major concerns and security/operational concerns associated with this action include:

- 1. The arbitrary and unannounced shutdown of a required production firewall to troubleshoot a problem by someone not in the operational chain of command.
- 2. A failure to notify the appropriate technical staff for that site to investigate a problem.
- 3. The ability to log onto a production system from home.
- 4. A failure to notify anyone in Operations or IT Security that one of the company's production environment perimeter defenses were dropped.

The recommended near-term courses of action to resolve this issue and prevent future ones is to:

- 1. Have Operations staff completely rebuild the Denver firewall during their onsite visit next week.
- Restrict access to all production firewalls (and routers, as a logical extension to this issue) to their cognizant Operations Manager, members of the Security staff, and the respective Operations technical staff members responsible for maintaining such systems.
- 3. Conduct a review of all users that have access to production systems in the company—not only in Denver. Anyone not holding operational day-to-day responsibility for system operations on a given system will be removed from the system.

Reprinted with permission of O'Reilly & Associates, Inc. Copyright © 2001. For more information, see <a href="http://oreilly.com/">http://oreilly.com/</a>>.

Long-term resolutions to this issue have been verbally-agreed to by both the VP/ Operations (Shreeve) and the respective Operations managers (Delaroche, Brackett, Cronin, Austin, and Dormann), and include developing a formal written policy to be published next week. Key policy and procedural changes include:

- 1. Passwords to production firewall applications, and the root passwords for production firewalls and routers will be known only to those individuals authorized for such access by the respective Operations Managers. These passwords will be unique for each system; a master roster will be appropriately secured in the NOC safe, with a duplicate stored in the Security Office safe.
- Downing or modifying the rulesets or Access Control Lists (ACLs) for any production firewall or router will not be done without the advance notification, approval, and coordination of Security staff and the respective Operations Manager.
- 3. No one may conduct system administrative duties on any production system or router that isn't directly in the published "chain of command" for systems administration, or without documented authorization from the respective Manager.
- 4. Develop methods to prevent modification of production systems from remote (e.g., home) locations.

## Law Enforcement Coordination

None required—Internal Investigation by Security.

## Damage Assessment

Approximately six hours of staff time to resolve this issue today, plus the time to conduct a thorough on-site review next week to again confirm that no systems were compromised. No financial losses were reported by the business unit whose servers were involved.

## Management Review

Paula Neal was counseled by the Security Director and Jenn Powers, the Chief Technology Officer on her actions. Paula assumed her decision to shut the firewall down was justified to ensure uptime at the Denver site—but was informed she was not authorized to make that decision without coordinating the action with the other members of the Operations Department and her manager. She admitted her actions were wrong and promised to adhere to the policy governing changes to production systems. A management letter of reprimand was signed by both Brackett and Powers and placed in Neal's personnel folder in Human Resources.

Reprinted with permission of O'Reilly & Associates, Inc. Copyright © 2001. For more information, see <a href="http://oreilly.com/">http://oreilly.com/</a>>.

## **Other Incident Reporting Forms Sources**

Computer Incident Response Guidebook Module 19, "Information Systems Security (INFOSEC) Program Guidelines" http://www.nswc.navy.mil/ISSEC/Guidance/P5239-19.html

FCC Computer Security Incident Response Guide http://csrc.nist.gov/fasp/FASPDocs/incident-response/Incident-Response-Guide.pdf

Incident Response: Investigating Computer Crime, by Kevin Mandia and Chris Prosise Osborne/McGraw-Hill, 2001, page 18.

Cyber Threat and Computer Intrusion Incident Reporting Guidelines National Infrastructure Protection Center http://www.nipc.gov/incident/newincident.htm

State of Vermont Incident Handling Procedures http://www.cio.state.vt.us/pdfs/sov intrusion procedures.pdf

Advance Planning for Incident Response and Forensics Cupertino, CA: Symantec Corp., November 2001 http://enterprisesecurity.symantec.com/SecurityServices/content.cfm?ArticleID=1557

## **Bibliography**

All URLs are valid as of September 2003.

[Alberts 02] Alberts, Christopher & Dorofee, Audrey. Managing Information Se-

curity Risks: The OCTAVE Approach. Reading, MA: Addison-

Wesley, 2002.

[Allen 99] Allen, Julia, et al. State of the Practice of Intrusion Detection Tech-

nologies (CMU/SEI-99-TR-028). Pittsburgh, PA: Software Engineer-

ing Institute, Carnegie Mellon University, 1999.

http://www.sei.cmu.edu/publications/documents/99.reports/99tr028/9

9tr028chap01.html.

[Allen 01] Allen, Julia H. The CERT Guide to System and Network Security

Practices. Reading, MA: Addison-Wesley, 2001.

[Allgeier 00] Allgeier, Michael. "Digital Media Forensics." SecurityFocus Online.

http://online.securityfocus.com/infocus/1253 (2000).

[APEC 03] Asia-Pacific Economic Cooperation (APEC).

http://www.apecsec.org.sg/ (2003).

[APECTELWG 04] Asia-Pacific Economic Cooperation (APEC) Telecommunications

and Information Working Group.

http://www.apecsec.org.sg/content/apec/apec\_groups/working\_group

s/telecommunications\_and\_information.html (2004).

[Arvidsson 01] Arvidsson, J.; Cormack, A.; Demchenko, Y.; & Meijer, J. TERENA's

Incident Object Description and Exchange Format Requirements.

http://www.ietf.org/rfc/rfc3067.txt (February 2001).

[Arvidsson 03] Arvidsson, J., ed. "Taxonomy of the Computer Security Incident re-

lated terminology." TERENA Incident Taxonomy and Description

Working Group <a href="http://www.terena.nl/tech/task-forces">http://www.terena.nl/tech/task-forces</a>

/tf-csirt/iodef/docs/i-taxonomy\_terms.html.

[AusCERT 01] Australian Computer Emergency Response Team. *The Methodology* 

of Incident Handling. http://www.mncc.com.my/infosec2k1/panel4-

3.pdf (2001).

[AusCERT 03] Australian Computer Emergency Response Team (AusCERT).

http://www.auscert.org.au/ (2003).

[Australia 02] AusCERT; Deloitte Touche Tohmatsu; & The New South Wales Po-

lice. "2002 Australian Computer Crime and Security Survey." http://www.auscert.org.au/Information/Auscert\_info/2002cs.pdf

(2002).

[Australia 03] AusCERT, Australian Federal Police; Queensland Police, South Aus-

tralian Police, Western Australian Police. "2003 Australian Computer

Crime and Security Survey."

http://www.auscert.org.au/download.html?f=65 (2003).

[Berinato 01] Berinato, Scott. "Coming Up ROSI." cso online.com, October 26,

2001. http://www.csoonline.com/alarmed/10262001.html.

[Berinato 02a] Berinato, Scott. "Finally, a Real Return on Security Spending." CIO

Magazine, February 15, 2002.

http://www.cio.com/archive/021502/security.html.

[Berinato 02b] Berinato, Scott. "The Security Spending Mystery." cso online.com,

April 25, 2002. <a href="http://www.csoonline.com/alarmed/04252002.html">http://www.csoonline.com/alarmed/04252002.html</a>.

[Brezinski 02] Brezinski, D. & Killalea, T. "Guidelines for Evidence Collection and

Archiving" (RFC 3227). Internet Engineering Task Force.

ftp://ftp.isi.edu/in-notes/rfc3227.txt (2002).

[Brownlee 98] Brownlee, N. & Guttman, E. Expectations for Computer Security In-

*cident Response*. http://www.ietf.org/rfc/rfc2350.txt?number=2350

(1998).

[Caloyannides 01] Caloyannides, Michael A. Computer Forensics and Privacy. Nor-

wood, MA: Artech House, Inc., 2001.

[CanCERT 03] CanCERT. <a href="http://www.cancert.ca/">http://www.cancert.ca/</a>.

[CERIAS 03] CERIAS Incident Response Database.

https://cirdb.cerias.purdue.edu/website/ (2003).

[CERT 02a] CERT Coordination Center. "Dealing with External Computer Secu-

rity Incidents." http://www.cert.org/archive/pdf/external-incidents.pdf

(2002).

[CERT 02b] CERT Coordination Center. Overview of Attack Trends.

http://www.cert.org/archive/pdf/attack\_trends.pdf (2002).

[CERT 02c] CERT Coordination Center. "Creating a Computer Security Incident

Response Team: A Process for Getting Started."

http://www.cert.org/csirts/Creating-A-CSIRT.html (2002).

[CERT 02d] CERT Coordination Center. "Computer Security Incident Response

Team (CSIRT) Frequently Asked Questions (FAQ)." <a href="http://www.cert.org/csirts/csirt\_faq.html">http://www.cert.org/csirts/csirt\_faq.html</a> (2002).

[CERT-NL 03] SURFnet Computer Security Incident Response Team (CERT-NL).

http://cert-nl.surfnet.nl/ (2003).

[CHIHT 03] CHIHT – Clearing House for Incident Handling Tools.

http://chiht.dfn-cert.de/ (2003).

[CIO 02] CIO Magazine. CIO Cyberthreat Response & Reporting Guidelines.

http://www.cio.com/research/security/incident\_response.pdf (2002).

[CSIRT 02] CSIRT Development Team, CERT/CC. Computer Security Incident

Response Team (CSIRT) Frequently Asked Questions(FAQ) Decem-

ber 2002. http://www.cert.org/csirts/csirt\_faq.html.

[Curry 03] Curry, D. & Debar, H. Intrusion Detection Message Exchange For-

mat Data Model and Extensible Markup Language (XML).

http://www.ietf.org/internet-drafts/draft-ietf-idwg-idmef-xml-10.txt

(January 2003).

[CXO 02] CXO Media. "Fundamentals of Security." cso online.com.

http://www.csoonline.com/fundamentals/security.html (2002).

[CXO 03] CXO Media Inc. CIO Focus Guide, "Securing Information Assets:

Planning, Prevention and Response."

http://www.theciostore.com/guide\_product.asp?id=84 (2003).

[DHS 2003] U.S. Department of Homeland Security, Information Analysis Infra-

structure Protection, <a href="http://www.nipc.gov/incident/cirr.htm">http://www.nipc.gov/incident/cirr.htm</a>. (2003) (previously available from the National Infrastructure Protection

Center)

[Dittrich 02] Dittrich, David A. "Developing an Effective Incident Cost Analysis

Mechanism." SecurityFocus.

http://www.securityfocus.com/infocus/1592 (2002).

[**DShield 03**] Distributed Intrusion Detection System, DShield.org.

http://www.dshield.org/ (2003).

[**Duffy 01**] Duffy, Daintry. "Don't Press the Panic Button." *Darwin*.

http://www.darwinmag.com/read/090101/panic.html (2001).

[eCSIRT 03] The European CSIRT Network. <a href="http://www.ecsirt.net/">http://www.ecsirt.net/</a> (2004).

[EISPP 03] European Information Security Prevention Programme (EISPP).

http://www.eispp.org/(2003).

**[FCC 01]** "FCC Computer Security Incident Response Guide," Federal Com-

munications Commission,

http://csrc.nist.gov/fasp/FASPDocs/incident-response/Incident-

Response-Guide.pdf. (2001).

[Ferreira 96] Ferreira, Joao Nuno; Hansen, Alf; Klobucar, Tomaz; Kossakowski,

Klaus-Peter; Medina, Manuel; Rajnovic, Damir; Schjelderup, Olaf; & Stikvoort, Don. *TERENA Task Force: CERTs in Europe, final report* 

(updated version). 1996.

http://www.cert.dfn.de/eng/csir/europe/terena/cerie-j7/.

[FIRST 03] Forum of Incident Response and Security Teams. FIRST Member

*Information*. <a href="http://www.first.org/team-info/">http://www.first.org/team-info/</a> (2003).

[Fraser 97] Fraser, B., Editor "Site Security Handbook," RFC 2196, Internet En-

gineering Task Force, http://www.ietf.org/rfc/rfc2196.txt. (1997).

[Frisch 91] Frisch, A. Essential System Administration, 2nd ed. Sebastopol, CA:

O'Reilly & Associates, Inc., 1995.

[Gamertsfelder 02] Gamertsfelder, L.; McMillan, Handelsmann, & Hourigan. E-

commerce: The Implications for the Law (Report 4 - E-security).

Lawbook Company, 2002. Can be ordered at

http://onlineecom01.thomson.com.au/thomson/Catalog.asp?EES\_CM

D=SI&EES\_ID=101510 (2003).

[Garfinkel 91] Garfinkel, Simson & Spafford, Gene. Practical UNIX Security. Se-

bastopol, CA: O'Reilly & Associates, Inc., 1996. 155

[HB171 03] Standards Australia International Ltd. *Guidelines for the Management* 

of IT Evidence (HB 171-2003). <a href="http://www.standards.com.au">http://www.standards.com.au</a> /catalogue/script/Details.asp?DocN=AS342335504743 (2003).

[Honeynet 03] The Honeynet Project. http://www.honeynet.org/misc/project.html

(2003).

[Howard 97] Howard, John D. "An Analysis of Security Incidents on the Internet

1989–1995." PhD Thesis, Carnegie Mellon University. <a href="http://www.cert.org/research/JHThesis/Start.html">http://www.cert.org/research/JHThesis/Start.html</a> (1997).

A new edition of this book was released in 2003. However the older edition was used as the reference for this technical report.

[Howard 98] Howard, John D. & Longstaff, Thomas A. A Common Language for

Computer Security Incidents (SAND98-8667). Livermore, CA: San-

dia National Laboratories, October 1998.

**[INCH 02]** Extended Incident Handling (inch).

http://www.ietf.org/html.charters/inch-charter.html (2002).

[Incidents 03] Internet Storm Center. <a href="http://www.incidents.org/">http://www.incidents.org/</a> (2003).

[Ito 03] Ito, Yurie. "Introduction of the APCERT, New Forum for CSIRTs in

Asia Pacific." Presentation, JPCERT/CC 2003. (Copies of this presentation can be obtained by sending a request to info@jpcert.or.jp)

[JANET-CERT 03] JANET-CERT. "Case Studies: The Costs of Incidents."

http://www.ja.net/CERT/JANET-CERT/prevention/case-studies/

(2003).

**[Kaplan 02]** Kaplan, Simone. "Criteria for Determining the Cost of a Breach."

CSO Magazine. http://www.csoonline.com/read/120902

/cost\_sidebar\_1\_664.html (2002).

[Kessler 02] Kessler, Gary C. & Schirling, Michael. "Cracking the Cracking." *In-*

formation Security Magazine. http://infosecuritymag.techtarget.com

/2002/apr/crackingbooks.shtml (April 2002).

[Kossakowski 94a] Kossakowski, Klaus-Peter. The DFN-CERT Project: The First 18

Months. http://www.cert.dfn.de/eng/pre99papers/6csihw1.html

(1994).

[Kossakowski 94b] Kossakowski, Klaus-Peter. The Funding Process: A Challenging

Task. http://www.cert.dfn.de/eng/pre99papers/6csihw2.html (1994).

[Kossakowski 96] Kossakowski, Klaus-Peter & Stikvoort, Don. "Incident Response

Teams: the European Perspective". *Proceedings, 8th Workshop on Computer Security Incident Handling*. San Jose, CA: FIRST, July

1996.

[Kossakowski 00] Kossakowski, Klaus-Peter & Stikvoort, Don. "A Trusted CSIRT In-

troducer in Europe: An Empirical Approach Towards Trust Inside the European Incident Response Scene—The Replacement of Trust by Expectations." Amersfoort, NL: M&I/Stelvio, 2000. (Commissioned

by TERENA.)

[Kruse 02] Kruse, Warren G., II & Heiser, Jay G. Computer Forensics, Incident

Response Essentials. Reading, MA: Addison-Wesley, 2002.

[Lundberg 01] Lundberg, Abbie. "Effective Responses to Security Incidents."

http://www.cio.com/research/security/response.html (2001).

[Mandia 01] Mandia, Kevin & Prosise, Chris. Incident Response: Investigating

Computer Crime. Berkeley, CA: Osborne/McGraw-Hill, 2001.

[Marcella 02] Marcella, Albert J. & Greenfield, Robert S., Ed. Cyber Forensics: A

Field Manual for Collecting, Examining, and Preserving Evidence of

Computer Crimes. Boca Raton, FL: CRC Press LLC, 2002.

[McGlashan 01] McGlashan, Matthew. "The Methodology of Incident Handling."

InfoSecurity 2001 Conference Program. Malaysian National Com-

puter Confederation, 2001. http://www.mncc.com.my

/infosec2001-detail6.html (2001).

[Mendell 01] Mendell, Ronald L. "Incident Management with Law Enforcement."

SecurityFocus Online. http://online.securityfocus.com/infocus/1523

(2001).

[MyCERT 03] Malaysia CERT (MyCERT). <a href="http://www.mycert.mimos.my/">http://www.mycert.mimos.my/</a>.

[Navy 96] Department of the Navy. Computer Incident Response Guidebook,

Module 19 (NAVSO P-5239-19). http://www.nswc.navy.mil

/ISSEC/Guidance/P5239-19.html (1996).

[Nebraska 02] State of Nebraska. "Incident Response and Reporting Procedure for

State Government" (Draft). Nebraska Information Technology Com-

mission, April 2002. <a href="http://www.nitc.state.ne.us/tp/meetings/documents/20020416/Incident\_Reporting\_Procedure.pdf">http://www.nitc.state.ne.us/tp/meetings/documents/20020416/Incident\_Reporting\_Procedure.pdf</a>.

[OCIPEP 03] Office of Critical Infrastructure Protection and Emergency Prepared-

ness. http://www.ocipep.gc.ca/home/index\_e.asp (2003).

[Oppenheimer 97] Oppenheimer, David L.; Wagner, David A.; & Crabb, Michele D.

"System Security: A Management Perspective." *Short Topics in System Administration*, Thousand Oaks, CA: SAGE Publications, Inc.,

1997.

[Potter 02] Potter, C. & Smith, G. "Information Security Breaches Survey 2002,

Executive Summary." Available from <a href="http://www.security-">http://www.security-</a>

survey.gov.uk/ (2002).

[Power 02] Power, Richard. 2002 CSI/FBI Computer Crime and Security Survey.

Computer Security Institute.

http://www.gocsi.com/press/20020407.html (2002).

[Rand 03] Rand Europe. Computer Security Incident Response Team Handbook

of Legislative Procedures. <a href="http://www.iaac.org.uk/csirt.htm">http://www.iaac.org.uk/csirt.htm</a> (2003).

[Rezmierski 98] Rezmierski, V.; Carroll, A.; & Hine, J. "Incident Cost Analysis and

Modeling Project (ICAMP) I." <a href="http://www.cic.uiuc.edu/groups/CIC">http://www.cic.uiuc.edu/groups/CIC</a>

/listICAMPreports.shtml (1998).

[Rezmierski 00] Rezmierski, V.; Carroll, A.; & Hine, J. "Incident Cost Analysis and

Modeling Project (ICAMP) II." <a href="http://www.cic.uiuc.edu/groups/CIC">http://www.cic.uiuc.edu/groups/CIC</a>

/listICAMPreports.shtml (2000).

[Richardson 03] Richardson, Robert. 2003 CSI/FBI Computer Crime and Security

Survey. http://www.gocsi.com/press/20030528.jhtml (2003).

[Rothke 02] Rothke, Ben. "Parts of the Plan." InfoSecurity News Magazine 13, 8

(2002).

[SANS 98] The SANS Institute. Computer Security Incident Handling Step-by-

Step. The SANS Institute, October, 1998.

[SANS 03] The SANS Institute. Computer Security Incident Handling Step-by-

Step. The SANS Institute, October, 2003. Information on how to ac-

quire this guide is available at http://store.sans.org/.

[Scalet 02] Scalet, Sarah. "Risk: A Whole New Game." CSO Magazine.

http://www.csoonline.com/read/120902/intro.html (2002).

[Schiffman 01] Schiffman, Mike. *Hacker's Challenge: Test Your Incident Response* 

Skills Using 20 Scenarios. Berkeley, CA: Osborne/McGraw Hill,

2001.

[Schultz 90] Schultz, E. Eugene, Jr.; Brown, David S.; & Longstaff, Thomas A.

"Responding to Computer Security Incidents." Livermore, CA: Law-

rence Livermore National Laboratory.

ftp://ftp.cert.dfn.de/pub/docs/csir/ihg.txt.gz (1990).

[Schultz 02] Schultz, Eugene & Shumway, Russell. Incident Response: A Strategic

Guide to Handling System and Network Security Breaches. Indian-

apolis, IN: New Riders Publishing, 2002.

[SEI 03] Software Engineering Institute. "U.S. Department of Homeland Secu-

rity Announces Partnership with Carnegie Mellon's CERT Coordination Center" (press release). http://www.sei.cmu.edu/about/press/US-

**CERT.html** (2003).

[Shirey 00] Shirey, R. Internet Security Glossary (Network Working Group FYI

36, RFC 2828). ftp://ftp.rfc-editor.org/in-notes/rfc2828.txt (2000).

[SingCERT 03] Singapore Computer Emergency Response Team (SingCERT).

http://www.singcert.org.sg/(2003).

[Smith 94] Smith, Danny. "Forming an Incident Response Team." *Proceedings* 

of the FIRST Annual Conference. University of Queensland, Bris-

bane, Australia, July 1994.

http://www.auscert.org.au/render.html?it=2252&cid=1920.

[Sokol 00] Sokol, Marc S. & Curry, David A. "Security Architecture and Inci-

dent Management for E-business." Atlanta, GA: Internet Security

Systems, 2000. http://www.iss.net/support/documentation

/whitepapers/technical.php.

[Steele 02] Steele, Gordon. "Information Systems Security Incident Response."

IANewsletter 5, 1 (Spring 2002): 14-22.

<a href="http://iac.dtic.mil/iatac/IAnewsletter/Vol5\_No1.pdf">http://iac.dtic.mil/iatac/IAnewsletter/Vol5\_No1.pdf</a>.

[Swanson 02] Swanson, Marianne; Wohl, Amy; Pope, Lucinda; Grance, Tim; Hash,

Joan; & Ray, Thomas. "Contingency Planning Guide for Information Technology Systems." *NIST Special Publication 800-34*, National

Institutes of Standards and Technology.

http://csrc.nist.gov/publications/nistpubs/800-34/sp800-34.pdf

(2002).

[Symantec 01] Symantec Corp. Advance Planning for Incident Response and Foren-

*sics*. Cupertino, CA: Symantec Corp., November 2001. http://enterprisesecurity.symantec.com/SecurityServices

/content.cfm?ArticleID=1557.

[Symantec 02] Symantec Corp. Symantec Internet Security Threat Report, Volume

II. http://enterprisesecurity.symantec.com

/content.cfm?articleid=1539&PID=12944879&EID=0 (2002).

[Taylor 02] Taylor, Laura. "Incident Response Planning and Management."

Intranet Journal,

http://intranetjournal.com/articles/200201/pse\_01\_28\_02b.html

(2002).

[TERENA 03] TERENA Task Force. "CSIRT Coordination for Europe."

http://www.terena.nl/task-forces/tf-csirt/ (2003).

[TI 03] Trusted Introducer (TI) for CSIRTs in Europe.

http://www.ti.terena.nl/(2003).

[US-CERT 03] United States Computer Emergency Response Team (US-CERT).

http://www.us-cert.gov/ (2003).

[USSS 01] United States Secret Service. "Cyber Threat/Network Incident Re-

port," Secret Service Form 4017.

http://www.treas.gov/usss/net\_intrusion\_forms.shtml (2001).

[van Wyk 01] van Wyk, Kenneth R. & Forno, Richard. *Incident Response*. Sebasto-

pol, CA: O'Reilly & Associates, Inc., 2001.

[Vermont 01] State of Vermont. *Incident Response Procedure*.

http://www.cio.state.vt.us/pdfs/sov\_intrusion\_procedures.pdf (2001).

[Villano 01] Villano, Matt. "I.T. Autopsy." *CIO.com*.

http://www.cio.com/archive/030101/autopsy.html (2001).

[Wack 91] Wack, John P. "Establishing a Computer Security Incident Response

Capability (CSIRC)." NIST Special Publication 800-3, National Insti-

tutes of Standards and Technology.

http://csrc.nist.gov/publications/nistpubs/800-3/800-3.pdf

(1991).

[West-Brown 03] West-Brown ,Moira J.; Stikvoort, Don; Kossakowski, Klaus-Peter;

Killcrece, Georgia; Ruefle, Robin; & Zajicek, Mark. *Handbook for Computer Security Incident Response Teams (CSIRTs)* (CMU/SEI-2003-HB-002). Pittsburgh, PA: Software Engineering Institute, Car-

negie Mellon University, 2003. <a href="http://www.sei.cmu.edu/publications/documents/03.reports/03hb002.html">http://www.sei.cmu.edu/publications/documents/03.reports/03hb002.html</a>.

[Wood 01] Wood, Charles Cresson. *Information Security Policies Made Easy*.

San Jose, CA: NetIQ Corp., 2001.

http://www.pentasafe.com/publications/ispme.asp.

[Wright 01] Wright, Timothy E. "How to Design a Useful Incident Response Pol-

icy." SecurityFocus Online.

http://online.securityfocus.com/infocus/1467 (2001).

**[Zeichner 03]** Zeichner, Lee & Almosd, Robert. "State Implementation of Federal

Cyber-Security Requirements." Zeichner Risk Analytics, 2003.

http://www.zra.com/docs/summaryReport.pdf.

# Index

@stake, 157	Asia Pacific Computer Emergency
abnormal network traffic, 67	Response Team. See APCERT
abuse of network resources, 82	Asia Pacific Networking Group (APNG),
academic research networks, 27	28
academic sponsorship, 55	Asia Pacific region, 23
acceptable use documents, 77	Asia Pacific Regional Internet Conference
accreditation, 26, 28, 40, 80, 120	on Operational Technologies, 29
ACID, 125	Asia Pacific Security Incident Response
actuarial models, 64	Coordination (APSIRC), 28
ad hoc teams, 53, 56, 69, 71, 83, 89, 99,	Association of European Research
107	Networks, 22
Additional Protocol to the Convention on	asymmetric threat, 111
Cybercrime, 116	AT&T Latin America - Peru Security
administrative support staff, 73, 76	Incident Response Team, 30
Advance Planning for Incident Response	attack tools, distributed, 110
and Forensics, 152	attacks, 11, 67, 109, 128
adverse event, 82	speed of, 111
advisories, 55, 67, 75, 98, 123, 134	audit department, 51, 65
Air Force Computer Emergency Response	auditors, 76
Team (AFCERT), 21	audits, 5, 65
AirCERT, 125	AusCERT, 23, 27, 28, 51, 55, 63, 72, 82,
alerts, 67, 88, 98, 120, 134	97
Ames Research Center Computer	Australian Computer Crime and Security
Network Security Response Team, 21	Survey, 104
analysis, 86	Australian incidents, 63
centers, 14	Australian Standard for Managing IT
tools, 58	Evidence, 124
Analysis Console for Intrusion Databases,	Australian/Deloitte Touche
125	Tohmatsu/NSW survey, 61
anecdotal information, 133	authority, CSIRT, 49, 53, 111, 129
APCERT, 28, 38, 40, 122	Automated Incident Reporting, 125
APEC, 29	automated scanning. See scanning
APECTEL, 29	automation
APSIRC Working Group, 28	of attack tools, 110
APSIRT, 30	of incident handling, 135
ArCERT, 31	availability, 116
archives, data, 124	Bach Khoa Internetwork Security Center,
ARPANET, 17	28
artifact analysis, 21, 68	Backbone Security, 157
artifacts, 2	Bank of Montreal InfoSec Incident
Asia Pacific	Response Team, 32
coordination of teams, 28	BCP 55/RFC 3227, 115
CSIRT training, 29	benchmarking, 3, 130
CSIRTs, 27, 28, 29	benefits

CSIRT staff, 57, 60	CERIAS Incident Response Database, 62,
of CSIRTs, 64	95
Best Current Practice, 115	CERNET Computer Emergency Response
best practices, 74, 75, 84, 85, 86, 130,	Team, 28
134, 137, 169	CERT, 19
Best Practices for Seizing Electronic	CERT Coordination Center. See CERT/CO
Evidence, 115	CERT CSIRT Development Team, ix, 3, 6
Biber, David, xiv	13, 15, 59
binary files, 91	CERT Guide to System and Network
BKIS, 28	Security Practices, 82, 131, 151
Blaster worm, 111	CERT/CC, ix, 8
BMO ISIRT, 32	AirCERT project, 125
bottom-up approach, 23	annual CSIRT conference, 22
Bradley, Diane, xiv	certification program, 80, 162
Brazilian Federal Police, 32	coordination with, 107
Brazilian Internet Steering Committee, 31	courses, 157
Brazilian Research Network CSIRT, 30	CSIRT course attendance, 46
breach of information, 61	Current Activity web page, 125
break-in, 93	evolution, 51
British Standards (BS), 4	FIRST membership, 21
BS EN ISO17799, 85	funding, 55
BS7799, 85	incident reporting form, 92
budgets, 56, 72, 129	influence on early European teams, 23
Bunten, Andreas, xiii	origin of, 19
burnout, 78	Overview of Attack Trends, 110
business	response to WANK worm, 20
	-
case, 56, 64	statistics, 112
continuity plans, 64	CERT-BUND, 95
hours, 102	CERTCC-KR, 27, 28, 46
intelligence, 12, 64	CERT-Certified Computer Security
CAIF, 123	Incident Handler, 80
CAIS, 30, 31	certification, 26, 77, 80, 134, 135, 137,
California security law, 115	162
Canadian Computer Incident Response	Certified Incident Handler, 80
Coordination Centre, 32	Certified Information Systems Security
Canadian CSIRTs, 32, 33	Professional, 80
CanCERT, 55	CERT-NL, 22, 55
Carnegie Mellon University, 19, 34	CERT-RS, 31
case laws, 114	CERTs in Europe task force, 24
case studies, 100, 130, 133	challenges, 48, 56, 60, 91, 112, 128
categorizing	checklists, 130, 137
incidents, 95	Chief Information Officers (CIOs), 4, 52,
reports, 91	106
CdnCIRCC, 32	Chief Security Officers (CSOs), 4, 52
Center for Education and Research in	CHIHT, 127
Information Assurance and Security,	child pornography, 116
62	Chilean Computer Emergency Response
Centers of Academic Excellence in	Team, 30
Information Assurance Education, 79	China Computer Emergency Response
CEOs, 107	Team Coordination Center, 28
	CIAC, 21

CIO, 84, 92	computer security, 49, 53, 60, 82, 133
CIRC, 13	experts, 122
CIRT, 13	incidents, 122
CISSP, 80	terminology, 134
civil liability, 114	Computer Security Incident Handling Step
CLCERT, 30	by Step, 152
clearances, 77	Computer Security Incident Response
Clearinghouse for Incident Handling	Planning, 97, 153
Tools, 119, 127	computer security incident response
CNCERT/CC, 28	teams, ix
Code Red worm, 114	computer security incidents, 71, 109
collaboration, 26, 119	Computer Security Institute (CSI), 157
collecting evidence, 178	Computer Security Institute/Federal
Committee of Ministers of the Council of	Bureau of Investigation Computer
Europe, 116	Crime and Security Survey, 60
Common Advisory Interchange Format,	Computer Security Resource and
123	Response Center, 21
Common Body of Knowledge, 80	CONCERT, 46
common laws, 114	confidential information, 106
communication	confidentiality, 116
channels of, 112	configuration maintenance, 12
mechanisms, 18	consortium sponsorship, 55
secure, 105	constituencies, 22, 49
skills, 76	contact information, 91, 92, 120
tools, 101	containment, 83, 86
compliance	Contingency Planning Guide for
department, 51	Information Technology Systems, 153
•	contract services, 55
requirements, 33 compromise, 58	Convention on Cybercrime, 116
CompTIA, 162	coordination, 21
<u>-</u>	function, 12
computer crime, 60, 62, 104, 114, 115, 118	issues, 129
computer crime laws, state, 118	mechanisms, 119, 129, 135
Computer Emergency Response Team, 19	network, 20
Computer Emergency Response Team	of teams, 24, 26, 35, 47
Coordination Center-Korea. <i>See</i> CERTCC-KR	with other external entities, 106
	with other teams, 106
Computer Emergency Response Team for the German Research Network DFN.	coordination centers, 14, 53, 69, 89, 99,
See DFN-CERT	107, 108
	copyright
computer forensics. See forensics	law, 116, 171
Computer Forensics, Incident Response	violations, 58
Essentials, 151	core team, 73, 74
Computer Fraud and Abuse Act, 118	Cormack, Andrew, xiii
Computer Incident Advisory Capability,	Coroner's Toolkit, The, 101
20, 21	corporate security, 73
Computer Incident Response Guidebook,	correlating incident activity, 90
155	correspondence, capturing data from, 91
computer network attack, 82	costs, 137
Computer Network Defense Service	computer crime, 62
Providers, 80	CSIRT, 54, 57

incident, 58, 59, 62, 91	projects, 118
of CSIRTs, 64	propagation, 48
recovery, 11	responsibilities, 8
staff, 54	sectors, 7, 16, 42, 46, 89, 103, 133,
start-up, 54	137
sustainment, 54	support, 47
Council Framework Decision, 117	team leads, 74
Council of Europe, 116, 165	CSIRT Basic Skills, 78
Council of the European Union, 116	CSIRT FAQ, 82
courses, 139, 157	<b>CSIRT</b> for the National Autonomous
court	University of Mexico, 30
cases, 76	CSIRT Handbook of Legislative
evidence, 58, 90, 101, 114	Procedures, 117
testimony, 77	CSIRT Organizational Survey, 80, See
criminal	survey
investigation, 90	CSIRT Services, 12
investigative staff, 73	CSIRT Task Force. See TF-CSIRT
law, 116	CSIRTs
liability, 114	American, 33, 34, 40, 43
Criminal Intellectual Property Laws, 170	Asian, 27, 28, 29, 43
Crisis Action Meeting, 106	Australian, 23, 27
crisis management, 5	banking and finance sector, 7, 46, 69,
critical	89, 99, 104, 105, 107
assets, 12, 65, 128	Canadian, 32, 33, 40, 43
incident information, 90, 92	centralized, 53, 69, 89, 105, 107, 108
information, 131	combined, 53, 69, 72, 89, 99, 105,
infrastructure, 32, 33	107, 108
services, 64, 112	commercial sector, 7, 26, 27, 33, 42,
cryptographic keys, 120	43, 54, 69, 89, 99, 105, 107, 108
cryptography, 105	communication and information
CSI/FBI Computer Crime and Security	sector, 7, 89
Survey, 103, 112	coordinating, 16, 53, 54, 69, 89, 99,
CSIRC, 13	107, 108
CSIRT	critical infrastructure, 33, 46
agreements, 24	defined, ix
authority, 111	described, 11
certification, 80	distributed dedicated, 70, 89, 99, 105,
community, 26	107, 108
composition, 8	distributed part-time, 53, 70, 71, 89,
constituencies, 5, 11, 49	99, 105, 107, 108
coordination, 24, 28, 55	education sector, 7, 33, 52, 57, 69, 89
courses, 139	99, 102, 103, 104, 105, 108
evolution, 51	establishing, 6, 49
framework, 86	European, 22, 23, 24, 25, 26, 27, 39,
growth, 133	40, 43
infrastructure, 25	first, 19
managers, 4, 49, 73, 74	government, 26, 27, 31, 33, 42, 46
models, 15, 69, 72, 89, 99, 107, 108,	growth of, 38, 39, 42
137	information and communication
organizational structure, 49	sector, 69, 99, 102, 105, 107, 108
processes, 9, 133	insurance sector, 46

internal, 14, 92	privacy, 33
internal centralized, 15	protection requirements, 11, 64, 118
internal combined, 15	repository, 75
internal distributed, 15	synthesis, 125
ISP, 33, 43, 44, 47	database tools, 59
Latin American, 30, 31, 32, 43	DECNET, 20
law enforcement, 7, 46	Defense Advanced Research Projects
lists of, 38	Agency. See DARPA
military sector, 7, 33, 52, 54, 57, 69,	Defense Communication Agency, 21
71, 102, 104, 105, 108	Defense Data Network, 21
national, 28, 42, 43, 46, 51, 54	definitions, of computer incident terms, 82
non-profit sector, 7, 31, 33, 54, 57, 69,	Deloitte Touche Tohmatsu, 82
89, 99, 103, 104, 105, 108	denial-of-service attacks, 58, 61, 93, 103,
number of, 38	110, 118
operating, 6	Department of Trade and Industry (U.K.),
placement in organization, 49, 51	61
power and energy sector, 46	detection, 83, 86, 133
proactive functions of, 11	DFN-CERT, 22, 51, 95
public administration, 7	diagnostic procedures, 67
reactive functions of, 11	Digital Equipment Corporation, 20
registered, 40, 45	disaster recovery, 73
research, 31, 32, 33, 42, 43, 54	disseminating information, 74
research network, 104	distributed attack tools, 110
security company, 47	Distributed Intrusion Detection System,
size of, 71	126 DITSCAD 174
state government, 33	DITSCAP, 174
telecommunications sector, 31, 32, 33	Dittrich, David, 59
transportation sector, 46	DND CIRT, 32
types of, 14	DNS (Domain Name System), 111
university, 31, 32, 45, 47, 54, 59	DoD Directive 8530.1, 80
CSIRTsectors, 99, 107	DoD Instruction 8530.2, 80
CSRC, 21	DShield.org, 126
cultural differences, 23	eCSIRT, 84
Curry, D. A., 85	eCSIRT.net, 72, 120
Curtis, Pamela, xiv	EISPP, 121
customer privacy policies, 64	Electronic Crime Scene Investigation: A
customer service, 76	Guide for First Responders, 115
cyber	electronic records, 124
crime, 114, 117	email relays, 17
crime laws, 114, 116, 118, 137, 165	EnCase, 101
forensics. See forensics	encrypted information, 91
insurance, 64	eradication, 83
security, 33	establishing CSIRTs, 49
security laws, 33	ETS no. 185, 116
space, 117	ETS no. 189, 116
damage estimates, 59, 60	EU. See European Union
DARPA, 18	EuroCERT, 24, 27
data	European
archiving, 124	constituencies, 23
collection, 122, 124, 125	coordination center, 24
management, 134	

CSIRTs, 21, 22, 24, 25, 26, 27, 39, 43,	sponsorship, 47
119	Team Members List, 38
directory of, 38	first responders, 73, 74
research networks, 22, 23	FISMA, 118
European Commission, 116	Fithen, Katherine, xiv
European Commission's Information	flowcharts, 130, 179
Society Directorate-General, 117	forensic
European CSIRTs Directory, 46	analysis, 9, 49, 67, 76, 101
European Data Protection regulations, 64	evidence, 67, 99
European Information Security Promotion	evidence collection, 68, 76, 77, 100,
Programme, 121	124
European Information Societies	examinations, 101
Technology, 120	services, 57
European Parliament, 116	forensics, 9, 79, 100, 109, 157
European Union, 26, 116, 166	formalization of procedures and formats,
evidence, 58, 90, 114	135
evidence collection tools, 101	formats for exchanging incident data, 119
EWA-Canada/CanCERT, 32	forms, 137, 179
exchanging incident data, 25, 84, 94	Forno, R., 92
Expectations for Computer Security	Forum of Incident Response and Security
Incident Response, 84, 124	Teams. See FIRST
expert staff, 58	Foundstone, 158
expert testimony, 77	framework
exploitation scripts, 109	accreditation, 26, 120
extended team, 73	CSIRT, 86
extranets, 105	European, 121
facsimile, capturing data from, 91	legal, 117
FBI, 84	fraud, 104, 114, 116
FedCIRC, 55	Freeman Incident Tracking System, 95
federal computer intrusion laws, 170	full authority, 53
Federal Information Security Management	full-time staff, 72
Act, 118, 174	funding, 54, 56, 128, 135
federal regulations, 118	funding strategies, 55
fee-based services, 55	G8. See Group of 8
Fifth Framework Programme, 121	Gartner, 57
financial	German Research Network, 87
fraud, 61	Global Information Assurance
institutions, 64	Certification (GIAC), 80, 162
loss, 60, 61, 85	Global Knowledge, 158
financial services industry, 118	goals, 51, 84, 85
Financial Services Modernization Act of	Goddard Space Flight Center, 21
1999, 64	GOVCERT.NL, 27
fire department analogy, 11	Government of Canada, 33
firewall logs, 126	government sponsorship, 55
FIRST, 21, 27, 46, 158	Gramm-Leach-Bliley Act, 64, 118, 174
conferences, 20, 27, 30, 48	grass-roots approach, 23
creation of, 21	Green, John, xiii
founding members, 21	Griffith University, 27, 63
growth of, 38	GRIP, 34, 84
members, 27, 30, 31, 32, 33	Group of 8, 117, 168
regional distribution, 39	guidelines

incident handling, 84	INCH Working Group, 84, 122
reporting, 92	incident
sample, 130, 179	analysis, 13, 66, 71
Guidelines and Recommendations for	analysts, 73
Incident Processing, 34	cost model, 59
Guidelines for Evidence Collection and	costs, 58, 62
Archiving, 115, 124	data, 67
hacker attacks, 58, 103	data exchange, 135
hacker scanning tools, 61	definition of, 82
Hacker's Challenge, 130	detection services, 12
Handbook for CSIRTs, xiii, 5, 6, 48, 53,	handlers, 74, 114
72, 78, 87, 109, 139	level, 95
Handlers Diary, 126	life cycle, 87
harassment, 103	management, 85, 86
harmful code, 58	priority, 95
Harvey, Christopher C., 20	reporting forms, 89, 92, 125, 131
HB-171-2003, 124	reporting procedures, 82
health care providers, 118	reports, 66, 95
health insurance, 118	scope, 93
Health Insurance Portability and	severity, 95
Accountability Act (HIPAA), 118	statistics, 112, 120
Heiser, J., 92	tracking systems, 62, 75, 122
Helminthiasis of the Internet, The, 17	Incident Cost Analysis and Modeling
help desks, 55, 67, 73, 74, 88, 94, 102	Project. See ICAMP
high bandwidth, 112	incident handling
high-stress positions, 79	by early European teams, 23
high-tech crime, 117	by platform specialists, 75
hiring regulations, 77	definition of, 13
HKCERT/CC, 29	field, 78, 133
Hoepers, Cristine, xiii	guidelines, 84
home users, 112	knowledge, sharing of, 49
Honeynet Project, 128	methodologies, 134
Hong Kong Computer Emergency	procedures, 85
Response Team Coordination Center,	service, 65, 66
29	skills, 78
host systems, 17	staff, 73, 128
hotline, 19, 68, 71, 73, 74, 88, 102	time data, 59
hours of operation, 102	tools, 122, 127
human resources, 5, 73, 75	training, 79
hurricane severity levels, 97	Incident Handling Step-by-Step, 82, 101
Hysert, Ronald H., 20	Incident Handling Working Group. See
IAP, 116	INCH Working Group, See INCH
ICAMP, 58, 59, 60	Incident Object Description and Exchange
IDCERT, 29	Format. See IODEF
IDMEF, 94, 121	incident response
IDS, 67, 68, 70, 88, 123, 125	activities, 86
IETF, 34, 84, 93, 121	capability, xi
IHT, 13	checklist, 85
illegal software, 58	CSIRT authority for, 53
improvement, 86, 133	definition of, 13, 83
INCH, 25	field, 2, 133

function, 66	Instituto Tecnológico y de Estudios		
in Asia Pacific region, 28	Superiores, 30		
laws and regulations, 115	insurance premiums, 64		
literature, 8	intangible costs (of incidents), 60		
methodology, 131	integrity, 77, 116		
planning, 109	intellectual property, 118, 170		
plans, 9, 84, 112	interface standards, 134		
processes, 83, 131	international		
providers, 15	cooperation, 116, 117		
time data, 59	coordination, 55		
tools, 127	cyber crime laws, 116, 165		
training, 79	International Association of Chiefs of		
Incident Response, 56, 151	Police, 115		
Incident Response and Reporting	International Information Systems		
Procedure for State Government, 154	Security Certifications Consortium,		
Incident Response: A Strategic Guide to	80, 162		
Handling System and Network	International Organization on Computer		
Security Breaches, 151	Evidence, 115		
Incident Response: Investigating	International Standards Organization, 4		
Computer Crime, 151	Internet, 112, 125, 126		
incidents	Internet Engineering Task Force. See IETF		
number of, 104	Internet Glossary, 83		
prevention of, 21	Internet Relay Chat, 110		
types of, 58	Internet Security Systems, 57, 85		
Incidents.org, 126	Internet Society, 115		
indirect costs (of incidents), 60	Internet Worm. See Morris Worm		
Indonesia Computer Emergency Response	intranets, 92, 105		
Team, 29	intruder		
information	activity, 128		
assets, 11	attacks, 87		
assurance, 49, 79	trends, 12		
disclosure, policies and practices, 75 exchange, 122	Intrusion Detection Message Exchange Format, 94		
security, 56, 79, 85, 118, 157	intrusion detection systems. See IDS		
sharing, 21, 26, 106, 122	Intrusion Detection Working Group, 123		
systems, 117	investigations, 5		
Information Security, 100	investigative process, 114		
Information Security Breaches Survey, 61,	IOCE, 115		
103	IODEF, 25, 91, 94, 119, 121, 122		
information security programs, 160	IRC, 13		
Information Systems Security Incident	Ireland, Terry, xiv		
Response, 152	IRF. See incident reporting forms		
Information Systems Security Officers	IRT, 13		
(ISSOs), 4	ISO 17799, 85		
InfoSecurity News, 109	ISPs, 43, 44, 54		
infrastructure attacks, 111	ISS, 97		
Infrastructure Protection Coordination	IT		
Centre, 33	department, 51, 65, 68, 70, 83, 100,		
insider abuse, 61	106		
instant messaging, 110	help desks, 102		
	managers, 4, 52		

security, 56, 124	List of CSIRT Services, 65			
support staff, 73, 111	local teams, 54			
ITESM, 30, 31	logging information, 94			
Ito, Yurie, xiii	Lopéz, Juan Carlos Guel, xiii			
JANET-CERT, 60, 94	loss minimization, 12			
Japan Computer Emergency Response	loss of life, 85			
Team Coordination Center	Lotus Notes, 94			
(JPCERT/CC), 14, 27, 28, 29	Love Letter worm, 114			
job descriptions, 75, 77, 78	Lyon Group, 117			
judicial opinions, 114	major events, 73			
judicial proceedings, 77, 124	Malaysian Computer Emergency			
justification to management, 6	Response Team, 29			
key policies, 120	malicious attacks, 112			
Kossakowski, Klaus-Peter, xiii	managed security service providers. See			
Kruse, W., 92	MSSPs			
laptop theft, 61	management			
Laswell, Barbara, xiii	buy-in, 5, 63			
Latin America, 30, 31, 32	perspective, 67			
law enforcement	requirements, 90			
agencies and organizations, 5, 13, 176	skills, 77			
coordinating with, 105, 106	support, 128, 136			
CSIRTs, 98	managers, CSIRT, 49, 73, 74			
exchanging data with, 123	managing incident workload, 90			
in extended CSIRTs, 76	MCI WorldCom, 55			
interacting with, 74	McMillan, Rob, xiii			
involvement in forensic analysis, 101	media			
involvement in incident reporting, 93	department, 5			
reporting incidents to, 104, 114	relations, 74, 75, 105			
role in collecting evidence, 101	specialists, 73			
working relationships with, 115, 136	Megamind, Institute for Advanced			
law resources, 177	Technology Training, 158			
Lawrence Livermore National Laboratory,	Melissa virus, 114			
21	membership fees, 27, 28, 55			
laws, 64, 75, 114	mentoring, 74, 134, 137			
local, 11	message centers, 102			
national, 11	methodologies			
Learning Tree International, 163	data exchange, 84			
legal	incident handling, 14, 87, 134			
counsel, 115	Methodology of Incident Handling, The,			
department, 5, 75, 106	154			
investigations, 68	methods, intruder, 109			
issues, 114, 124, 137	Mexican Computer Emergency Response			
precedents, 64	Team, 30			
requirements, 93, 133	Microsoft Access, 94			
staff, 73, 74	Microsoft Certified Systems			
legitimate services, 111	Administrator, 81			
lessons learned, 24, 64, 76, 86, 87	Microsoft Windows, 101			
level of service, 71	military coordination centers, 67			
liability issues, 75	military CSIRTs, 71			
liaison, CSIRT as, 105	MIS Training Institute, 158, 163			
LionTech IT Ltd., 158	-			

mission, 51, 74, 77, 84, 90, 93, 98, 105,	no authority, 53			
124, 129	non-disclosure agreements, 75, 77, 106			
mission statement, 51	notification lists, 112			
misuse of resources, 11	NT/2000, 101			
models, 15, 53, 69, 72, 89, 99, 107, 108,	number of incidents, 104			
137	Office of Critical Infrastructure Protection			
monitoring	and Emergency Preparedness			
IDS, 68, 70	(OCIPEP), 33			
of network and system logs, 68	off-the-shelf recording products, 94			
Morris Worm, 17	OILZ, 20, 21			
ASSPs, 16, 44, 46, 51, 55, 99 operational coordination, 135				
multi-layered security strategy, 1	operational guidance, 74			
mutual assistance, 117	Oracle, 94			
Mx-CERT, 30, 31	organizational models. See models			
MyCERT, 29, 55, 56	Organizational Models for CSIRTs, 5, 6,			
NASA, 19, 21	16, 65			
NASA ARC CNSRT, 21	organizational structure, 49, 135			
National Autonomus University of	orientation, of new employees, 77			
Mexico, 31	Ottawa, 33			
·	outsourcing, 65, 75, 101			
National Computer Security Center, 18				
National Cyber Security Division, 34	parent organization funding, 55			
National Hurricane Preparedness Center,	part-time staff, 72			
97 N	penetration testing, 68, 75			
National Institute of Justice, 115	perpetrators, 105			
National Institute of Standards and	personnel. See staff			
Technology. See NIST	Pethia, Richard D., 20			
national research networks, 22, 44	PGP, 105			
National Security Agency, 18, 79	PH-CERT, 29			
Naval Computer Incident Response Team	Philippine Computer Emergency			
(NAVCIRT), 21	Response Teams, 29			
NBSO, 30, 31	PHP, 125			
Nebraska, State of, 85	pitfalls, 48			
network	plan of action, 14			
activity, 125	platform specialists, 73, 75			
administrators, 5	point of contact, 24, 28, 85, 117			
monitoring programs, 88	policies and procedures, 47, 59, 75, 83,			
sensors, 88	84, 86, 98, 108, 112, 115, 124, 127,			
services, 17	134, 179			
sniffer programs, 109	policy attributes, 109			
surveillance techniques, 130	policy design and implementation, 108			
New South Wales Police, 82	polymorphic tools, 111			
New Technologies Inc. (NTI), 159	postmortem, 83			
NIC BR Security Office - Brazilian	post-secondary education institutions, 49			
Computer Emergency Response	practices, 82			
Team, 30	preparation/protection, 83, 86, 133			
Nimda worm, 114	PRESECURE, 159			
NIST, 19, 20, 21, 83, 161, 163	Presidential Decision Directive 63, 173			
NIST Contingency Planning Guide for	Pretty Good Privacy, 105			
Information Technology Systems, 131	prioritizing			
NIST Special Publication 800-34, 153	activities, 106, 129			
NITC, 92	incidents, 95			
,				

incoming information, 74	Responding to Computer Security		
priority scales, 98	Incidents: Guidelines for Incident		
privacy issues, 118, 124	Handling, 153		
privacy laws, 102, 114, 173	response, 86, 133		
proactive services, 65, 86, 114, 133	and recovery, 12		
probes, 93, 103	capability, 56, 64		
procedural law, 116	plans, 111		
procedures. See policies and procedures	services, 90		
process guidelines, 137	strategies, 12, 98		
processes, 14, 86, 87, 88, 133, See also	response team network, 20		
policies and procedures	responsibilities, staff, 51, 74, 77		
product security teams, 44	retaining information, 93		
productivity loss, 64	revenue loss, 64		
professional development, 78	Reynolds, J., 17		
project leaders, 4	RFC		
projects, CSIRT, 118	1135, 17		
protocol flaws, 109	1244, 154		
public	2196 Site Security Handbook, 154		
-	2350, 34, 84, 124		
outreach, 34			
relations, 5, 73, 75	2828, 83		
services, 55	3227, 124		
public key cryptography, 105	risk, 11, 65, 66, 85		
Putting on the Gloves, 101	assessments, 76		
Queensland University of Technology, 27,	data, 12		
63	management, 5, 76		
racist acts, 116	mitigation, 12		
rapid response, 12	models, 64		
RARE CERT Task Force, 23	Rogers, Stephanie, xiv		
reactive services, 65, 86, 114	roles, staff, 51, 77		
recording data, 89, 91, 94	Rosenthal, Sheila, xiv		
recovery, 12, 18, 64, 99	routers, 111		
Red Siren, 159	RTIR, 94		
registered teams, 21, 32, 38, 40, 42, 43, 45	sabotage, 61		
regulations, 11, 33, 64, 75, 93	SafeBack, 101		
Remedy HelpDesk and Action Request	Safer Internet Action Plan, 116		
System, 94	SAGE, 78, 108		
repair costs, 64	salary costs, 56, 57, 60		
repeatable process, 136	SANS, 82, 92, 101, 126, 159		
reporting	SANS Security Alert, 57		
guidelines, 84	SC Magazine, 163		
incidents, 85	scanning, 11, 61, 93, 103, 109		
structures, 49, 51, 52	scope		
reputation, 76, 85	of CSIRT activity, 85		
Request Tracker for Incident Response, 94	of incidents, 93		
requirements for establishing a CSIRT	search and seizure, 102		
capability, 135	Searching and Seizing Computers and		
research, 128	Obtaining Electronic Evidence in		
networks, 26, 42, 45, 52	Criminal Investigations, 115		
sponsorship, 55	secretarial staff, 73		
Réseaux Associés pour la Recherche	Section 1030, 118		
Européene, 23	, -		

sectors, 7, 16, 42, 46, 89, 99, 103, 107,	Software Engineering Institute, 18			
133, 137	Sokol, M. S., 85			
secure communications, 105	Solha, Liliana Velásquez, xiii			
secure practices, 129	sophistication of attacks, 72			
Securing Information Assets: Planning,	source code, 109			
Prevention and Response, 153	Space Physics Analysis Network (SPAN)			
security	20, 21			
awareness training, 12, 65, 68, 75, 77,	spamming, 103			
86, 128	SPAN CERT, 21			
breaches, 64, 85, 115	SPAN-France, 21			
clearances, 77	speed of attacks, 111			
configuration, 68, 86	sponsorship, 47			
consulting, 12	SQL, 94, 111			
department, 51	SQL/Slammer worm, 114			
experts, 15, 73 staff, 4, 49				
flaws, 109	burnout, 78			
managers, 52	costs, 54, 57, 60			
policies, 12	full-time, 72			
policy development, 67 number of, 71				
practices, 64	part-time, 72			
product development, 68	positions, 72			
teams, 15, 16, 68, See also ad hoc	responsibilities, 56, 74, 77, 84			
teams	roles, 77			
weaknesses, 88	skills, 76			
Security Architecture and Incident	training, 26			
Management for E-business, 153, 154	staffing levels, 90			
Security Emergency Response Team, 27	standards, 64, 119, 122, 134			
SecurityMap.Net CERT, 29	interface, 134			
SEI, 18	professional, 134			
Senior Experts Group on Transnational	start-up costs, 54			
Organized Crime, 117	state computer crime laws, 118			
SERT, 13, 27, 63	State of the Practice			
servers, 17	structure, 6			
service interruptions, 58	summary, 133			
service level agreements, 75	uses, 5, 6			
service quality management services, 66	State of the Practice project, 3			
services, 55, 56, 65, 66, 73, 88, 98, 105,	State of Vermont Incident Handling			
124	Procedure, 154			
severity scales, 98	Statement on Auditing Standards (SAS)			
shared authority, 53	No. 70, 175			
sharing information, 106, 122	statistics, incident, 90, 120			
Siemens, 55	statutory laws, 114			
Singapore Computer Emergency	Steinauer, Dennis, D., 20			
Response Team (SingCERT), 27, 28,	Stikvoort, Don, xiii			
29	strategic direction, 74			
SIRT, 13	strategic plan, 5			
size, of CSIRTs, 71	stress, 76			
skills, 49, 76	SURFnet, 55			
Slammer worm, 111, 114	SURFnet Computer Security Incident			
Snort, 125	Response Team, 22			
Sobig.F, 111	surveillance techniques, 101			

survey, xii, 5, 49, 52, 55, 67, 71, 81, 88,	TheTrainingCo., 159		
94, 99, 129, 137	third-party answering services, 102		
constituencies, 50	threat metrics, 76		
description of, 6	threats, 11, 65, 66, 67, 83, 87, 112, 126		
of organizational structures, 2	TI. See Trusted Introducer		
participants, 7	TI Review Board, 120		
sectors, 7, 16	time zones, 93		
sustainment costs, 54	Title 17 - Copyrights, 171		
Symantec, 109, 152	Title 18, 118		
synthesizing incident data, 125	Title 18 – Crimes and Criminal Procedure,		
SysAdmin, Audit, Network, Security	171		
Institute. See SANS	Title 35 - Patents, 172		
system	toolkits, 109		
administrators, 5, 78, 114	tools, 119, 127, 130		
downtime, 64	evidence gathering, 127		
owners, 107	evidence investigation, 127		
penetration, 61	intruder, 109		
weaknesses, 66	proactive, 127		
	•		
System Security: A Management	remote access, 127		
Perspective, 152	system recovery, 127		
Taiwan Computer Emergency Response	tools of the trade, 101		
Team/Coordination Center, 29	tracking and tracing, 67, 68, 89, 91, 94		
Taiwan Computer Incident Response	training		
Coordination Center, 29	department, 65		
taxonomy, 82, 84, 134, 137	forensics, 100		
team leads, 73, 74	materials, 74		
team size, 71	of CSIRTs, 25, 28, 29, 47, 49, 54, 57,		
teamwork, 77	79, 81, 135, 137, 139, 157		
technical	programs (college and university),		
advice, 67	160		
advisories, 12	security awareness, 12, 65, 68, 75, 77,		
analysis, 67	86		
documentation, 68, 75, 98, 99	Training of Network Security Incident		
perspective, 67	Teams Staff, 25		
staff, 73, 77	Trans-European Research and Networking		
writers, 75	Association. See TERENA		
techniques, intruder, 109	TRANSITS, 25, 159		
technology watch, 68, 69, 74	transnational organized crime, 117		
telecom eavesdropping, 61	trap and trace, 101		
telecommunications, 106	trends, 45, 52, 70, 71, 89, 90, 99, 112, 119		
telecommunications fraud, 61	triage, 71, 74		
telephone calls, capturing data from, 91	Trojan horses, 61, 103		
TeliaCERTCC, 84	TruSecure, 162		
templates, 58, 92, 130, 134, 137, 179	trust, 26, 85, 106, 136		
TERENA, 24, 26, 119, 122, 127	trusted		
terminology, 9, 13, 82, 134	contacts, 72		
testimony, 77	experts, 106		
TF-CSIRT, 25, 48, 121, 122, 127	introducers, 26, 135		
Thai Computer Emergency Response	Trusted Introducer, 26, 39, 40, 120		
Team (ThaiCERT), 29	trustworthiness, 76		
theft, 61, 75, 103, 104, 114	tutorials, 49		
,	· · · · · · · · · · · · · · · · · · ·		

TWCERT, 29	state laws, 175			
TW-CIRC, 29	university networks, 52			
types of incidents, 103	University of Queensland, The, 27, 63			
UNAM-CERT, 30, 31	UNIX, 101			
unauthorized access, 11, 61, 103, 109, 118	US-CERT, 34			
United Kingdom, 103	user compromises, 103			
United Nations, 169	van Wyk, K., 92			
United Nations Convention Against	VBS, 95			
Transnational Organized Crime, 117	Vermont, State of, 82, 85			
United Nations General Assembly, 117	victims, 105, 130			
United States	viruses, 61, 68, 93, 103			
Army, 79	Vorfallsbearbeitungssystem, 95			
Computer Emergency Response	vulnerabilities, 110, 113			
Team, 34	vulnerability			
CSIRTs, 19, 33	analysts, 73			
cyber crime laws, 118	assessments, 12, 68			
Department of Defense, 80	disclosure, 135			
Department of Defense Information	handlers, 75			
Technology Security Certification	handling, 68, 75			
and Accreditation Process, 174	scanning, 68			
Department of Energy, 19, 21	walk-in reports, 89			
Department of Homeland Security, 34	WANK, 20, 21			
Department of Justice, 115	war stories, 130			
Department of Justice, Computer	web defacement, 60			
Crime and Intellectual Property	West-Brown, Moira, xiii			
Section, 118	Williams, Pam, xiv			
Department of National Defence	wiretapping, 61			
CIRT, 32	workflows, 134			
Department of the Army Response	working groups, 25, 28, 29			
Team, 21	workload, 90, 91, 129			
Department of the Navy, 82	worms, 17, 20, 61, 103			
federal laws, 169	xenophobic acts, 116			
federal requirements, 173	XML, 25, 122, 123			
Secret Service, 84, 92, 115				

REPORT DOCUMENTATION PAGE		Form Approved			
Pub	Public reporting burden for this collection of information is estimated to average 1 hour per response, in		1 hour per response, inc	luding the time f	
this	burden estimate or any other aspe	maintaining the data needed, and completi ect of this collection of information, including	ng suggestions for reduci	ng this burden, t	to Washington Headquarters
		Operations and Reports, 1215 Jefferson Da Reduction Project (0704-0188), Washingt		I, Arlington, VA 2	22202-4302, and to the Office of
1.	AGENCY USE ONLY	2. REPORT DATE		3. REPORT	TYPE AND DATES COVERED
	(Leave Blank)	October 2003		Final	
4.	TITLE AND SUBTITLE			5. <b>FUNDING</b>	NUMBERS
State of the Practice of Computer Security Incident Response Teams (CSIRTs)		sponse Teams	F19628	3-00-C-0003	
6.	AUTHOR(S)				
	Georgia Killcrece, Klaus	s-Peter Kossakowski, Robin Ru	efle, Mark Zajicek		
7.	PERFORMING ORGANIZATION NA			8. PERFORM	NING ORGANIZATION NUMBER
	Software Engineering Institute Carnegie Mellon University Pittsburgh, PA 15213			CMU/S	EI-2003-TR-001
9.	**			10. SPONSORING/MONITORING AGENCY REPORT NUMBER	
	HQ ESC/XPK 5 Eglin Street Hanscom AFB, MA 01731-2116			ESC-T	R-2003-001
11.	SUPPLEMENTARY NOTES				
12A DISTRIBUTION/AVAILABILITY STATEMENT			12B DISTRIBUTION CODE		
Unclassified/Unlimited, DTIC, NTIS					
13.	ABSTRACT (MAXIMUM 200 WOR	·			
		information assets secure in to			
		re difficult with each new "e" pr			
		ation assets; instead a multi-lay s are including in their strategy:			
		rides an objective study of the s			
		SIRTs around the world are ope			
		e, as well as training, legal, and			
		ms that are setting up their oper			
benchmarking their operations.					
14.	14. SUBJECT TERMS		15. NUMBER OF PAGES		
CSIRT, computer security incident response team, incident handling,			290		
incident response, computer emergency response team, incident					
management, incident response management, CERT/CC, CERT Co-					
ordination Center  16. PRICE CODE					
17.		18. SECURITY CLASSIFICATION OF	19. SECURITY CLASSIFICATION OF 20. LIMITATION OF ABSTRACT		20. LIMITATION OF ABSTRACT
	OF REPORT	THIS PAGE	ABSTRACT		UL
	Unclassified	Unclassified	Unclassified		